DT-DL SERIES, LARGE APERTURE **DC Current Transducers**

DT Series Large Aperture DC Current Transducers combine a Hall effect sensor and signal conditioner into a single package for use in DC current applications up to 1200 A. The DT Series Large Aperture Transducers have factory set and calibrated ranges, industry standard 4-20 mA, 0-5 VDC or 0-10 VDC outputs, and are available in solid-core DIN rail mount case.

DC Current Transducer Applications

Battery Banks

- · Monitor load and charging currents.
- · Verify operation.

Transportation

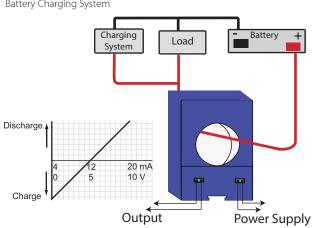
Measure traction power or auxiliary loads.

Wind and Solar Generated Power

- Measure the current produced or consumed.
- Detect mechanical problems before failure occurs.

Monitor DC Powered Motors

 Monitor current of cranes, saws, sorters and positioning equipment.



 For additional Application Examples, go to www.nktechnologies.com/applications

> Test & Evaluation Units for OEMs Free program expedites evaluation process. See page 3 for details.

DC Current Transducer Features

Factory Set and Calibrated Ranges

- No need for field calibration.
- · Eliminates zero and span pots.

Isolation

- Output is magnetically isolated from the input for safety.
- Eliminates insertion losses, no added burden.

Internal Power Regulation

- Works well, even with unregulated power.
- Cuts installation cost.

DIN Rail Mounted Case*

- Makes installation a snap.
- No drilling or screws to lose.
- Optional DIN rail kit available for chassis mounting.*

UL/cUL and CE Approved

· Accepted worldwide.

*For information on the DIN rail accessories kit, see page 147.



Battery Charging System

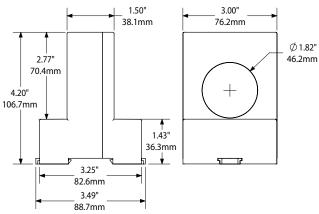
OEMs

291004113 Rev 2

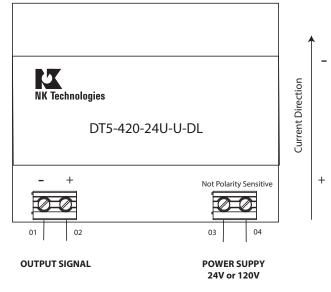


DC Current Transducers

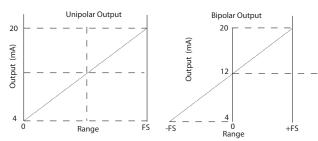
DC Current Transducer Dimensions



DC Current Transducer Connections



DC Current Transducer Output



Notes: Deadfront captive screw terminals. 12-22 AWG solid or stranded. Observe polarity.

Unipolar Output: Signal With Current flowing in one direction only.

DC Current Transducer Specifications	
Power Supply	• 120 VAC (+/- 10%) • 24 VAC/VDC (+/- 10%)
Power Consumption	2 VA
Output Signal	4-20 mA, 0-5 VDC, 0-10 VDC
Output Limit	• 4–20 mA: 23 mA • 0–5 VDC: 5.75 VDC • 0–10 VDC: 11.5 VDC
Output Loading	 4–20 mA: 500 Ω max. 0–5 VDC: 25 KΩ min. 0–10 VDC: 50 KΩ min.
Accuracy	2.0% FS
Repeatability	1.0% FS
Response Time	100 ms (to 90% of step change)
Input Range	0-1200 A DC
Frequency Range	DC
Isolation Voltage	UL listed to 1480 VAC, tested to 3 KV (monitored line to output)
Case	UL94 V-0 Flammability Rated
Environmental	-4 to 122°F (-20 to 50°C) Surrounding Temperature 0–95% RH, non-condensing
Listings	UL/cUL, CE

DC Current Transducer Ordering Information

Sample Model Number: DT6-420-24U-U-DL Solid-core DC current transducer, 0–500 A range, 4–20 mA, 24 VAC/VDC powered, unipolar output.



(1) Full Scale Range

5	300 A
6	500 A
7	750 A
8	1000 A
9	1200 A

(2) Output Signal		
420	4–20 mA	
005	0–5 VDC	
010	0-10 VDC	

(3) Power S	Supply	
24U	24 VAC/VDC	
120	120 VAC	
(4) Output Polarity		
U	Unipolar	
BP	Bipolar	
(5) Case Style		
DL	Solid-core, DIN rail	

Solid-core, DIN rail
mounting



