AS1 NOR-FT-GO SERIES **Current Sensing Switches**

AS1 NOR-FT-Go Series Current Sensing Switches provide an electromechanical relay contact. The output of this specialized switch allows the sensor to control much more current than other AS1 models. This contact can control loads up to 5 A, AC or DC. Solid-state contacts generally have a much lower capacity, making this sensor much more versatile than most self-powered models. Available in a solid-core case only.

Current Sensing Switch Applications

Electronic Proof of Flow

· Current sensing switches eliminate the need for multiple conduits or duct penetrations and are more reliable than electromechanical pressure or flow switches.

Compressor Monitoring

- · Detect when the compressor is running.
- · Allows for time of use logging; helps maintenance scheduling.

Heaters

Current Sensing Switches

• Sense system operation.

Fan Interlocks

- Sense system operation.
- Use to turn on a duct booster fan when clothes dryer is energized.

Current Sensing Switch Features

Electromechanical Output

• N.O. mechanical output relay for detection of current; closes on current increase.

Fixed Setpoint

· Cuts installation and operating costs.

Self-powered

• Reduces installation time and costs.

Integral Mounting Feet

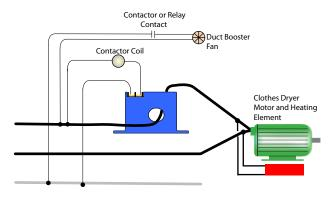
· Built-in feet for direct panel mounting or attachment of DIN rail compatible brackets.*

UL/cUL and CE Approved

· Accepted worldwide.

*For information on the DIN rail accessories kit, see page 144.

Current Sensing Switch Monitoring a Fan Load



 For additional Application Examples, go to www.nktechnologies.com/applications

OEMs

Test & Evaluation Units for OEMs Free program expedites evaluation process. See page 3 for details.

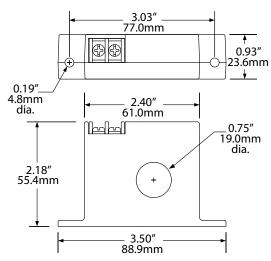




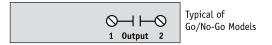
8

Current Sensing Switch Dimensions

FT Case



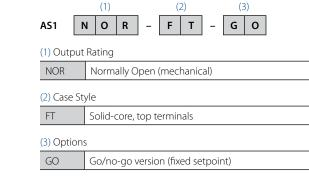
Current Sensing Switch Connections

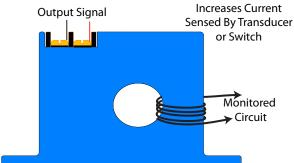


Current Sensing Switch Specifications	
Power Supply	None, self-powered
Setpoint Range	Go/No-go 5.8 A (factory set)
Output Description	Electromechanical SPST relay
Output Rating	• 5 A @ 250 VAC • 5 A @ 30 VDC
Response Time	120 ms
Time Delay	None
Hysteresis	8%
Overload	6 sec. @ 400 A, 1 sec. @1000 A
Isolation Voltage	UL listed to 1270 VAC, tested to 5 KV
Frequency Range	6–100 Hz
Case	UL94 V-0 Flammability Rated
Environmental	-4 to 122°F (-20 to 50°C) 0–95% RH, non-condensing
Listings	UL/cUL

Current Sensing Switch Ordering Information

Sample Model Number: AS1 NOR-FT-GO AC current operated switch, solid-core, non-adjustable trip point (5.8 A), self-powered, normally open relay contact output rated to 5 A. (DIN rail adapters are included)









9