

LOCTITE[®] AA 3103™

Known as LOCTITE[®] 3103™ November 2014

PRODUCT DESCRIPTION

LOCTITE[®] AA 3103™ provides the following product characteristics:

criaracteristics.					
Technology	Acrylic				
Chemical Type	Acrylated urethane				
Appearance (uncured)	Transparent to slightly hazy liquid ^{LMS}				
Components	One component -				
	requires no mixing				
Viscosity	Medium, thixotropic				
Cure	Ultraviolet (UV)/ visible light				
Cure Benefit	Production - high speed curing				
Application	Bonding				
Flexibility	Enhances load bearing & shock				
	absorbing characteristics of the bond				
	area.				

LOCTITE[®] AA 3103[™] is primarily designed for bonding polycarbonate to itself, while not inducing stress cracking under typical molded stress levels. LOCTITE[®] AA 3103[™] cures rapidly to form flexible, transparent bonds when exposed to ultraviolet light and/or visible light of sufficient irradiance and has shown excellent adhesion to a wide variety of substrates including glass, many plastics and most metals. The thixotropic nature of LOCTITE[®] AA 3103[™] reduces the migration of liquid product after application to the substrate.

TYPICAL PROPERTIES OF UNCURED MATERIAL

Specific Gravity @ 25 °C 1.13
Refractive Index 1.48
Flash Point - See SDS
Viscosity, Brookfield - RVT, 25 °C, mPa·s (cP):

Spindle 5, speed 20 rpm, 8,000 to 14,500^{LMS}

TYPICAL CURING PERFORMANCE

LOCTITE[®] AA 3103™ can be cured by exposure to UV and/or visible light of sufficient intensity. To obtain full cure on surfaces exposed to air, radiation @ 220 to 260 nm is also required. The speed of cure will depend upon the UV intensity and spectral distribution of the light source, the exposure time and the light transmittance of the substrates.

Stress Cracking

Liquid adhesive is applied to a polycarbonate bar 6.4 cm by 13 mm by 3 mm which is then flexed to induce a known stress level.

Stress Cracking, ASTM D 3929, minutes:

17 N/mm² stress on bar

>15

Fixture Time

Fixture time is defined as the time to develop a shear strength of $0.1\ N/mm^2$.

UV Fixture Time, Glass microscope slides, seconds:

Black light, Zeta® 7500 light source:

6 mW/cm², measured @ 365 nm ≤18^{LMS}

UV Fixture Time, Polycarbonate, seconds:

Metal halide bulb (doped), Zeta® 7400:

30 mW/cm², measured @ 365 nm, 5 to 10

Electrodeless, H & V bulbs:

50 mW/cm², measured @ 365 nm, <5

Electrodeless, D bulb:

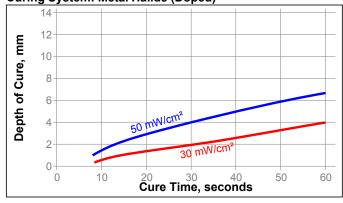
50 mW/cm², measured @ 365 nm, <5

Depth of Cure vs. Irradiance (365 nm)

The graph below shows the increase in depth of cure with time at 50mW/cm^2 - 100mW/cm^2 as measured from the thickness of the cured pellet formed in a 15mm diameter PTFE die.

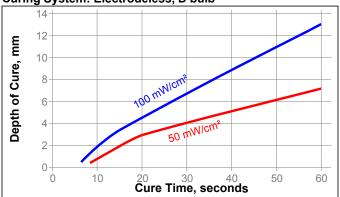
Note: When exposed to a V Bulb at irradiances of 50 and 100 mW/cm² for 30 to 60 seconds, a depth of cure greater than 13 mm was achieved. The performance for medium pressure Hg will be similar to Electrodeless system, H bulb.

Curing System: Metal Halide (Doped)

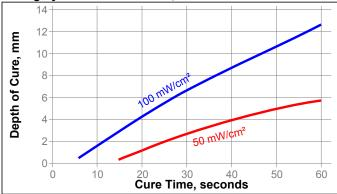




Curing System: Electrodeless, D bulb



Curing System: Electrodeless, H bulb



TYPICAL PROPERTIES OF CURED MATERIAL

Cured @ 30 mW/cm², measured @ 365 nm, for 80 seconds using a glass filtered metal halide light source

Physical Properties:

nyoloui i roportioo.		
Shore Hardness, ISO 868, Durometer D	51	
Refractive Index	1.	5
Water Absorption, ISO 62, %:		
2 hours in boiling water	2.	72
Elongation, at break, ISO 527-3, %	26	03
Tensile Modulus, ISO 527-3	N/mm² (psi)	207 (30,000)
Tensile Strength, at break, ISO 527-3	N/mm² (nsi)	, , ,

Electrical Properties:

Surface Resistivity, IEC 60093, Ω·cm	8.7×10 ¹⁴
Volume Resistivity, IEC 60093, Ω·cm	8.9×10 ¹⁴
Dielectric Breakdown Strength, IEC 60243-1, kV/mm	24
Dielectric Constant / Dissipation Factor, IEC 6025	0:
100 Hz	5.69 / 0.04
1 kHz	5.61 / 0.02

1 MHz 5.13 / 0.04

TYPICAL PERFORMANCE OF CURED MATERIAL

Cured @ 30 mW/cm², measured @ 365 nm, for 80 seconds using a metal halide light source, (samples with 0.5 mm gap).

Lap Shear Strength, ISO 4587:

Adhesive Properties

Polycarbonate

N/mm² 11 (psi) (1,600)

TYPICAL ENVIRONMENTAL RESISTANCE

Cured @ 30 mW/cm², measured @ 365 nm, for 80 seconds using a metal halide light source, (samples with 0.5 mm gap).

Lap Shear Strength, ISO 4587:

Polycarbonate

Heat Aging

Aged at temperature indicated and tested @ 22 °C Lap Shear Strength, ISO 4587, % of initial strength:

Polycarbonate:

Aged @ 71 °C for 170 hours	100
Aged @ 71 °C for 340 hours	100
Aged @ 93 °C for 170 hours	100
Aged @ 93 °C for 340 hours	100
Aged @ 121 °C for 170 hours	75
Aged @ 121 °C for 340 hours	60

Chemical/Solvent Resistance

Aged under conditions indicated and tested @ 22 °C.

		% of initial strength		
Environment	°C	2 h	24 h	170 h
Boiling water	100	70		
Water immersion	49			60
Isopropanol immersion	22		95	
Heat/humidity	38			75

GENERAL INFORMATION

This product is not recommended for use in pure oxygen and/or oxygen rich systems and should not be selected as a sealant for chlorine or other strong oxidizing materials.

For safe handling information on this product, consult the Safety Data Sheet (SDS).

Directions for use:

- This product is light sensitive; exposure to daylight, UV light and artificial lighting should be kept to a minimum during storage and handling.
- 2. The product should be dispensed from applicators with black feedlines.
- For best performance bond surfaces should be clean and free from grease.
- 4. Cure rate is dependent on lamp intensity, distance from light source, depth of cure needed or bondline gap and light transmittance of the substrate through which the radiation must pass.
- Recommended intensity for cure in bondline situation is 5 mW/cm² minimum (measured at the bondline) with an exposure time of 4-5 times the fixture time at the same intensity.
- For dry curing of exposed surfaces, higher intensity UV is required (100 mW/cm²).
- Cooling should be provided for temperature sensitive substrates such as thermoplastics.

- 8. Plastic grades should be checked for risk of stress cracking when exposed to liquid adhesive.
- 9. Excess uncured adhesive can be wiped away with organic solvent (e.g. Acetone).
- Bonds should be allowed to cool before subjecting to any service loads.

Loctite Material Specification^{LMS}

LMS dated November 30, 2001. Test reports for each batch are available for the indicated properties. LMS test reports include selected QC test parameters considered appropriate to specifications for customer use. Additionally, comprehensive controls are in place to assure product quality and consistency. Special customer specification requirements may be coordinated through Henkel Quality.

Storage

Store product in the unopened container in a dry location. Storage information may be indicated on the product container labeling.

Optimal Storage: 8 °C to 21 °C. Storage below 8 °C or greater than 28 °C can adversely affect product properties. Material removed from containers may be contaminated during use. Do not return product to the original container. Henkel Corporation cannot assume responsibility for product which has been contaminated or stored under conditions other than those previously indicated. If additional information is required, please contact your local Technical Service Center or Customer Service Representative.

Conversions

(°C x 1.8) + 32 = °F kV/mm x 25.4 = V/mil mm / 25.4 = inches μ m / 25.4 = mil N x 0.225 = lb N/mm x 5.71 = lb/in N/mm² x 145 = psi MPa x 145 = psi N·m x 8.851 = lb·in N·m x 0.738 = lb·ft N·mm x 0.142 = oz·in mPa·s = cP

Note:

The information provided in this Technical Data Sheet (TDS) including the recommendations for use and application of the product are based on our knowledge and experience of the product as at the date of this TDS. The product can have a variety of different applications as well as differing application and working conditions in your environment that are beyond our control. Henkel is, therefore, not liable for the suitability of our product for the production processes and conditions in respect of which you use them, as well as the intended applications and results. We strongly recommend that you carry out your own prior trials to confirm such suitability of our product.

Any liability in respect of the information in the Technical Data Sheet or any other written or oral recommendation(s) regarding the concerned product is excluded, except if otherwise explicitly agreed and except in relation to death or personal injury caused by our negligence and any liability under any applicable mandatory product liability law.

In case products are delivered by Henkel Belgium NV, Henkel Electronic Materials NV, Henkel Nederland BV, Henkel

Technologies France SAS and Henkel France SA please additionally note the following:

In case Henkel would be nevertheless held liable, on whatever legal ground, Henkel's liability will in no event exceed the amount of the concerned delivery.

In case products are delivered by Henkel Colombiana, S.A.S. the following disclaimer is applicable:

The information provided in this Technical Data Sheet (TDS) including the recommendations for use and application of the product are based on our knowledge and experience of the product as at the date of this TDS. Henkel is, therefore, not liable for the suitability of our product for the production processes and conditions in respect of which you use them, as well as the intended applications and results. We strongly recommend that you carry out your own prior trials to confirm such suitability of our product.

Any liability in respect of the information in the Technical Data Sheet or any other written or oral recommendation(s) regarding the concerned product is excluded, except if otherwise explicitly agreed and except in relation to death or personal injury caused by our negligence and any liability under any applicable mandatory product liability law.

In case products are delivered by Henkel Corporation, Resin Technology Group, Inc., or Henkel Canada Corporation, the following disclaimer is applicable:

The data contained herein are furnished for information only and are believed to be reliable. We cannot assume responsibility for the results obtained by others over whose methods we have no control. It is the user's responsibility to determine suitability for the user's purpose of any production methods mentioned herein and to adopt such precautions as may be advisable for the protection of property and of persons against any hazards that may be involved in the handling and use thereof. In light of the foregoing, Henkel Corporation specifically disclaims all warranties expressed or implied, including warranties of merchantability or fitness for a particular purpose, arising from sale or use of Henkel Corporation's products. Henkel Corporation specifically disclaims any liability for consequential or incidental damages of any kind, including lost profits. The discussion herein of various processes or compositions is not to be interpreted as representation that they are free from domination of patents owned by others or as a license under any Henkel Corporation patents that may cover such processes or compositions. We recommend that each prospective user test his proposed application before repetitive use, using this data as a guide. This product may be covered by one or more United States or foreign patents or patent applications.

Trademark usage

Except as otherwise noted, all trademarks in this document are trademarks of Henkel Corporation in the U.S. and elsewhere. [®] denotes a trademark registered in the U.S. Patent and Trademark Office

Reference 1.4