DATA SHEET

D9010MILP Military Protocol Trigger and Decode

for Infiniium Oscilloscopes

The D9010MILP software package for Infiniium oscilloscopes gives you the ability to trigger and decode SpaceWire, ARINC429 and MIL-STD-1553 signals. This package applies to all Infiniium Oscilloscopes.





Table of Contents

| Product overview | 3 |
|---|---|
| ARINC 429 | 4 |
| Specifications and Characteristics | 4 |
| MIL-STD-1553 | 5 |
| Specifications and Characteristics | 5 |
| SpaceWire | 6 |
| Specifications and Characteristics | 6 |
| Ordering Information and Related Literature | 7 |
| Recommended oscilloscopes | 7 |
| Flexible Software Licensing and KeysightCare Software Support Subscriptions | 7 |
| License Terms | 7 |
| License Types | 7 |
| KeysightCare Software Support Subscriptions | 7 |
| Selecting your license | 8 |
| Examples | 8 |
| Related literature | 8 |

Product overview

The ARINC 429 bus and the MIL-STD-1553 bus are serial buses used in both commercial and military equipment. While primarily used in avionics, these buses are also found in ground vehicles, weapons systems and other equipment. Because of their importance in both industry and defense, error free operation of both the ARINC 429 bus and the MIL-STD-1553 bus is crucial.

SpaceWire is a spacecraft communication network based in part on the IEEE 1355 standard of communications. It is coordinated by the European Space Agency (ESA) in collaboration with international space agencies including NASA, JAXA and RKA. SpaceWire supports highly fault-tolerant networks and systems, which is one reason for its popularity. SpaceWire is a standard for high-speed links and networks for use onboard spacecraft, easing the interconnection of sensors, massmemories, processing units, and downlink telemetry sub-systems.

Without intelligent oscilloscope serial bus protocol triggering and decode, it can be difficult to debug these buses and validate signal integrity. Traditional methods of debugging serial buses include manual bit counting, which



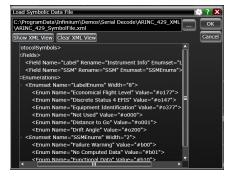
Protocol decoding of MIL-STD-1553 showing a real time trace, protocol decoding table, and packet details using a symbolic decode.

is not only tedious, but prone to critical errors. Easily debug and test these serial buses through D9010MILP Protocol Triggering and Decode for Infiniium Oscilloscopes. This application provides an easy to use interface, a breadth of protocol decode options to suit your specific needs, pattern and error search options to find errors faster, and much more.

- Set up your scope to show protocol decode in less than 30 seconds
- Get access to a rich set of integrated protocol-level triggers
- Save time and eliminate errors by viewing packets at the protocol level
- Use time-correlated views to quickly troubleshoot serial protocol problems back to their timing or signal integrity root cause

ARINC 429

ARINC (Aeronautical Radio INC.) 429 is a data transfer standard for aircraft avionics. It uses a self-clocking, self-synchronizing data bus protocol (Tx and Rx are on separate ports). The physical connection wires are twisted pairs carrying balanced differential signaling. The protocol allows for self-clocking at the receiver end, thus eliminating the need to transmit clocking data. ARINC 429 is an alternative to MIL-STD-1553.

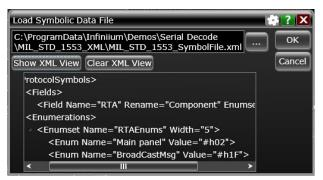


Symbolic decode XML file for ARINC 429

| | Symbolic decode XiviE file for AKING 429 |
|------------------------------------|---|
| Specifications and Characteristics | |
| Signal sources | Any analog channel Any waveform memory Any waveform math |
| Signal types | Differential (A-B) Line A (non-inverted) Line B (inverted) |
| Baud rates | High (100 kbps) Low (12.5 kbps) User-defined |
| Auto setup | Automatically configures trigger levels, decode thresholds, sample rate, memory depth, holdoff, and trigger |
| Decode options | Word Format: Label/Data Label/SSM/Data Label/SSM/Data/SDI Symbolic decode available: add labels to waveforms to customize decode formats for all fields using an XML file. All fields can have their values translated to strings. Default formats are: Label format: octal SDI format: binary Data format: Hex, decimal, binary, ASCII SSM format: binary Error format: ASCII |
| Trigger options | ARINC 429 packet: label, SDI, data, SSM, parity Label range: user defined Bits specific: word stop, word start, any 0 bits, any 1 bits, any bits Errors: gap, parity, word, word or gap, or any error |

MIL-STD-1553

MIL-STD-1553 was originally designed as an avionic data bus for use with military avionics, but has also become commonly used in spacecraft subsystems, both military and civil. It features multiple redundant balanced line physical layers, a differential network interface, time division multiplexing, half-duplex command/response protocol, and can handle up to 30 Remote Terminals (devices). A single bus consists of a wire pair with 70–85 Ω impedance at 1 MHz.



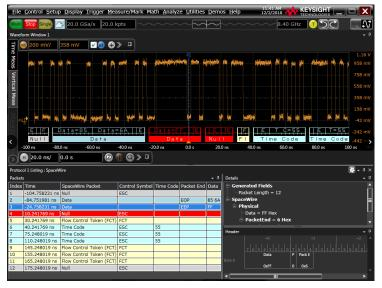
Symbolic decode XML file for MIL-STD-1553

| opecifications and onaracteristics | |
|------------------------------------|--|
| Signal sources | Any analog channel Any waveform memory Any waveform math |
| Protocols supported | MIL-STD-1553A MIL-STD-1553B |
| Baud rates | 1 Mbps (automatic) |
| Auto setup | Automatically configures trigger levels, decode thresholds, sample rate, memory depth, holdoff, and trigger |
| Decode options | Symbolic decode available: add labels to waveforms to customize decode formats for all fields using an XML file. All fields can have their values translated to strings. Default formats are: Packet format: ASCII RTA format: Hex Data format: Hex, decimal, binary, ASCII |
| Trigger options | Command/status word: component, data, parity Data word: data, parity Specific events: data word and command/status word start/stop Errors: parity error, sync error, Manchester error, any error |

Specifications and Characteristics

SpaceWire

SpaceWire utilizes asynchronous communication and allows speeds between 2 Mbit/s and 400 Mbit/s, with initial signaling rate of 10Mbit/s. SpaceWire also has very low error rates, deterministic system behavior, and relatively simple digital electronics. SpaceWire is bidirectional, using two twisted pairs in each direction.



Protocol decoding of SpaceWire showing a real time trace, protocol decoding table, and packet details.

| Specifications and Characteristics | |
|------------------------------------|---|
| Signal sources | Any analog channel Any waveform memory Any waveform math |
| Signal types | Differential (A-B) Line A (non-inverted) Line B (inverted) |
| Baud rates | User-defined (2 Mbps to 400 Mbps) |
| Auto setup | Automatically configures trigger levels, decode thresholds, sample rate, memory depth, holdoff, and trigger |
| Decode options | View nulls: yes or no Sync mode: nulls, pattern, automatic Null count: 1 to 4 |
| Trigger options | Any packet Control characters: FCT, ESC, EEP, EOP, any Control codes: null, time code Data (up to two bytes) Errors (parity, escape, any) |

Ordering Information and Related Literature Recommended oscilloscopes

The protocol triggering and decode software is compatible with any bandwidth Keysight Infiniium Series oscilloscopes with operating software revision 6.30 or higher.

Flexible Software Licensing and KeysightCare Software Support Subscriptions

Keysight offers a variety of flexible licensing options to fit your needs and budget. Choose your license term, license type, and KeysightCare software support subscription.

License Terms

Perpetual – Perpetual licenses can be used indefinitely.

Time-based – Time-based licenses can be used through the term of the license only (6, 12, 24, or 36 months).

License Types

Node-locked – License can be used on one specified instrument/computer.

Transportable – License can be used on one instrument/computer at a time but may be transferred to another using Keysight Software Manager (internet connection required).

USB Portable – License can be used on one instrument/computer at a time but may be transferred to another using a certified USB dongle (available for additional purchase with Keysight part number E8900-D10).

Floating (single site) – Networked instruments/computers can access a license from a server one at a time. Multiple licenses can be purchased for concurrent usage.

KeysightCare Software Support Subscriptions

KeysightCare Software Support Subscription provides peace of mind amid evolving technologies.

- Ensure your software is always current with the latest enhancements and measurement standards.
- Gain additional insight into your problems with live access to our team of technical experts.
- Stay on schedule with fast turnaround times and priority escalations when you need support.

Perpetual licenses are sold with a 12 (default), 24, 36, or 60-month software support subscription. Support subscriptions can be renewed for a fee after that.

Time-based licenses include a software support subscription through the term of the license.

Selecting your license

- **Step 1.** Choose your software product (eg. D9020AUTP).
- Step 2. Choose your license term: perpetual or time-based.
- Step 3. Choose your license type: node-locked, transportable, USB portable, or floating.
- **Step 4.** Depending on the license term, choose your support subscription duration.

Examples

| If you selected: | Your quote will look like: | |
|--------------------------------------|----------------------------|---|
| D9020AUTP node- | Part Number | Description |
| locked perpetual license with a | D9020AUTP | High Speed Automotive Decode and Trigger Software |
| 12-month support | R-B5P-001-A | Node-locked perpetual license |
| subscription | R-B6P-001-L | KeysightCare software support subscription, node-locked–12 months |
| transportable time- based 6-month | Part Number | Description |
| | D9020AUTP | High Speed Automotive Decode and Trigger Software |
| | R-B4P-001-F | 6-months, node-locked KeysightCare software support subscription |

To configure your product and request a quote:

http://www.keysight.com/find/software

Contact your Keysight representative or authorized partner for more information or to place an order:

www.keysight.com/find/contactus

Related literature

| Туре | Description / URL |
|------------|---|
| Brochure | Infiniium S-Series (500 MHz to 8 GHz real time oscilloscope) |
| Brochure | Infiniium V-Series (8 GHz to 33 GHz real time oscilloscope) |
| Data Sheet | Infiniium UXR Series (13 GHz to 110 GHz real time oscilloscope) |
| Brochure | 30 Things Only Infiniium Oscilloscopes Can Do |

Learn more at: www.keysight.com

For more information on Keysight Technologies' products, applications or services, please contact your local Keysight office. The complete list is available at: www.keysight.com/find/contactus

