# **Rack Adapter Panel**

GRA-423



Assembly Manual
GW INSTEK PART NO. 82RA-42300M01

This assembly manual contains proprietary information, which is protected by copyrights. All rights are reserved. No part of this manual may be photocopied, reproduced or translated to another language without prior written consent of Good Will company.

The information in this manual was correct at the time of printing. However, Good Will continues to improve products and reserves the rights to change specification, equipment, and maintenance procedures at any time without notice.

Good Will Instrument Co., Ltd. No. 7-1, Jhongsing Rd., Tucheng Dist., New Taipei City 236, Taiwan.







# **GRA-423**

The GRA-423 rack mount is suited for use with the APS-7000 Series AC power sources. Only one power source can be used with the GRA-423 rack adapter. The GRA-423 will accommodate a 2U-sized rack.

### Rack Mount Adapter Component List

Description	Please check to make sure all the components of the
	GRA-423 rack mount kit are provided.

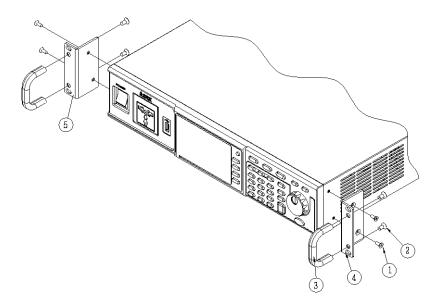
Item	Part NO.	Description	QTY
1	593B-04010NS1	SCREW FMS 4*10 ISO, N ,RoHS	4
2	593B-05010NS1	SCREW FMS 5*10 ISO, N ,RoHS	4
3	62RA-423HD101	CA GRA-423 2U	2
		HANDLE ,AL ,RoHS	
4	62RA-423HP101	CA GRA-423 2U LEFT	1
		BRACKET ,RoHS	
5	62RA-423HP201	CA GRA-423 2U RIGHT	1
		BRACKET ,RoHS	



# Assembly

#### Initial setup

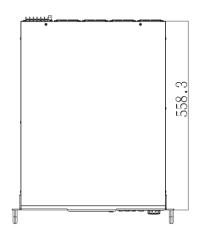
- 1. Screw the handles (62RA-423HD101) into the side brackets (left: 62RA-423HP101, right: 62RA-423HP201) using (593B-05010NS1) screws.
- 2. Screw the brackets to the side panels on the APS-7000 using the (593B-04010NS1) screws.

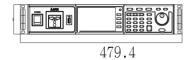


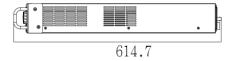


# Specification

#### Rack Dimensions APS-7100







#### APS-7050

