BATTERY HITESTER BT3564



Maximum input voltage 1000V



High Voltage Battery Tester for EV and PHEV

- DC voltage measurement up to 1000 V
- $\circ 0.1\mu\Omega$ to $3k\Omega$ internal resistance range (Pack total resistance, bus bar resistance)
- o Built-in spark discharge reduction function
- Analog output function
- Probe supports 1000 V and high voltage battery packs (option)





Maximum input voltage 1000V

For shipping and receiving inspections of battery packs with increasingly higher voltages

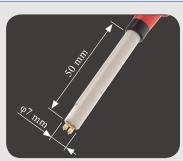
The BT3564 simultaneously measures both internal resistance and battery voltage with an input voltage of up to 1000 V. This battery tester is perfect for shipping and receiving inspections of battery packs ranging from increasingly higher voltage EV and PHEV batteries to home storage batteries.




Safely and smoothly measure high voltage battery packs with the 1000 V probe* *Exclusive option



Measurement lead with long tip




Tip length: 50 mm (1.97 in), Diameter: 7 mm (0.28 in)



Safely measure the resistance of high voltage bus bars



Measure deep-set terminals with the long tip (Figure: terminal cross-section)




Easily measure terminals that are far apart thanks to the long lead

Functions for Reliable, Easy Measurement

Built-in spark discharge reduction function

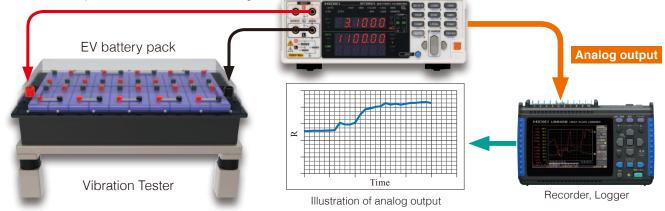
Spark discharges become more likely with measurements of higher voltages. The BT3564 limits the current that flows when contacting battery packs, thus reducing spark discharges.

Furthermore, the contact check function automatically switches to measurement mode as soon as it confirms contact between the probe and the battery pack terminal.



Analog output function

Complete with a built-in resistance value analog output function. Combine it with a recorder or logger for total resistance value monitoring such as extended vibration testing or battery evaluation, and monitoring resistance changes due to temperature, humidity, or other environmental changes.



Four-terminal AC method

Resistance measurement uses the 1 kHz AC 4 terminal method for measurement unaffected by wiring resistance, etc.

Averaging function

Stable readings can be consistently obtained by averaging two to 16 measurements.

Comparator function

Simultaneous, comprehensive output of resistance and voltage results.

Measurement error detection

Detect poor contact or probe disconnections for highly-reliable measurements.

Save measurement setting configurations

Up to 126 measurement configurations such as comparator setting criteria can be saved and reloaded. Saved configurations can be selected by external control.

Self-calibration

Minor drift and gain fluctuations within the internal measurement circuitry are automatically corrected to maintain high accuracy.

Conditions of \circ Temperature & humidity : 23 °C ±5 °C, 80% rh or less (non-condensating), \circ Warm-up time : At least 30 min. Guaranteed Accuracy • After executing zero-adjustment • Average of 4 measurements

Resistance measurement range and accuracy

	0	,					
Range	3 mΩ	30 mΩ	300 mΩ	3 Ω	30 Ω	300 Ω	3000 Ω
Maximum display value	3.1000 mΩ	31.000 mΩ	310.00 mΩ	3.1000 Ω	31.000 Ω	310.00 Ω	3100.0 Ω
Resolution	0.1 μΩ	1 μΩ	10 μΩ	100 μΩ	1 mΩ	10 mΩ	100 mΩ
Measurement Current*1	100 mA	100 mA	10 mA	1 mA	100 µA	10 µA	10 µA
Measurement Current Frequency	1 kHz ±0.2 Hz						
Accuracy ^{*2*3}	$\pm 0.5\%$ rdg. ± 10 dgt. $\pm 0.5\%$ rdg. ± 5 dgt.						
Temperature coefficient	$(\pm 0.05\% \text{ rdg}, \pm 1 \text{ dgt}.) / ^{\circ}\text{C}$ $(\pm 0.05\% \text{ rdg}, \pm 0.5 \text{ dgt}.) / ^{\circ}\text{C}$						

*1 Measurement current accuracy is ±10%

*2 Other 30 m Ω Range : Add ±3 dgt. for FAST, or ±2 dgt. for MEDIUM

3 m Ω Range : Add ±10 dgt. for FAST, or ±5 dgt. for MEDIUM *3 Average function OFF

Other 30 m Ω Range : Add ±8 dgt. for FAST, or ±4 dgt. for MEDIUM, or ±2 dgt. for SLOW 3 m Ω Range : Add ±20 dgt. for FAST, or ±10 dgt. for MEDIUM, or ±5 dgt. for SLOW

Voltage measurement range and accuracy

Sampling times Function

Ω٧

Ω

V

(50 Hz)

(60 Hz)

(50 Hz)

(60 Hz)

(50 Hz)

(60 Hz)

	i ontago modoare						
Range Maximum display value		10 V	100 V	1000 V			
		±9.99999 V	±99.9999 V	±1100.00 V			
	Resolution	10 µV	100 µV	1 mV (0.000 V~999.999 V) 10 mV (1000.00 V~1100.00 V)			
	Accuracy ^{*4 *5}	±0.01% rdg. ±0.03 mV	±0.01% rdg. ±0.3 mV	±0.01% rdg. ±3 mV Guaranteed accuracy temperature: 0.000 V~±999.999 V			
Temperature coefficient		(±0.001% rdg. ±0.3 dgt.) / °C					

*4 Add ±4 dgt. for FAST, or ±2 dgt. for MEDIUM

*5 Average function OFF Add ±8 dgt. for FAST, or ±4 dgt. for MEDIUM, or ±2 dgt. for SLOW

Items in the parentheses () indicate supply frequency settings Tolerance: ±5 ms for SLOW, ±1 ms otherwise For an external trigger source, if the measurement current mode is set to Pulse, or if continuous measurement is OFF: Add 1 ms for the Ω and V function, or 4 ms for the Ω and V function respectively.

FAST

28 ms

12 ms

16 ms

MEDIUM

88 ms

74 ms

42 ms

35 ms

46 ms

39 ms

SLOW

384 ms

359 ms

276 ms

253 ms

281 ms

257 ms

BT3564 specifications (Accuracy guaranteed for 1 year, Post-adjustment accuracy guaranteed for 1 year, Product Warranty for 3 year)

Measurement signals	Resistance, Voltage		
Measurement method	Four-terminal AC method (1 kHz ±0.2 Hz)		
Measurement range	Resistance measurement range: 0 Ω to 3.1 Ω (Minimun resolution 0.1 $\mu\Omega$) Voltage measurement range: DC 0 V to ±999.999 V (Minimun resolution10 μ V) Voltage display range: ±1100.00 V		
Resistance measurement range	$3~m\Omega$ / $30~m\Omega$ / $300~m\Omega$ / $3~\Omega$ / $30~\Omega$ / $300~\Omega$ / $3000~\Omega$		
Voltage measurement range	10 V / 100 V / 1000 V		
DC Input resistance	5 ΜΩ		
Open-circuit terminal voltage	25 Vpeak		
Function	$\Omega V / \Omega / V$		
Maxmum input voltage	±1000 V DC rated input voltage ±1000 V DC maximum rated voltage to ground		
Sampling rate	Three steps - FAST/MEDIUM/SLOW		
Response time	700 ms for measurements		
Zero-adjustment	1000 count range (both resistance and voltage)		
Triggering	Internal or external		
Delay time	On/off, 0 to 9.999 seconds		
Averaging samples	On/off, 2 to 16 samples		
Comparator function	Judges:Hi/IN/Lo (Resistance and voltage measurement values are independently judged) PASS/FAIL decision: AND calculation of resistance and voltage measurement results (EXT. I/O output)		

Statistical calculations	Total data count; valid data count; maximum, minimum and average values; standard deviation; population stan- dard deviation and process capability indices (Cp, CpK)		
Measurement value output	Measurement values are output via RS-232C upon trig- ger input		
Measurement value storage	Up to 400 measurements		
Panel save function	Up to 126 configuration setting Measurement function, resistance measurement range, voltage measurement range, auto-range setting, zero- adjust setting data, sampling rate, trigger source, delay setting, averaging and comparator settings, statistical calculation setting, display switching and key-lock.		
Analog output	Output value:Measured resistance (displayed value) Output voltage:DC 0 V to DC 3.1 V		
Other functions	Measurement error detection, self-calibration, key-lock, power frequency setting, reset		
Interface	RS-232C, GP-IB, EXT.I/O, analog output		
Operating temperature & humidity	0°C to 40°C, 80% rh or less (non-condensating)		
Storage temperature & humidity	-10°C to 50°C, 80% rh or less (non-condensating)		
Operating conditions	Indoors, below 2000 m ASL		
Power supplies	AC100 V to 240 V (50/60Hz), 30 VA		
Applicable standards	Safety:EN61010, EMC:EN61326 Class A		
Dimensions and mass	Approx. 215W \times 80H \times 329D mm (8.46W \times 3.15H \times 12.95D in), Approx. 2.6 kg (91.7 oz)		
Accessories	Power cord $\times 1$, Instruction manual $\times 1$, Usage precautions $\times 1$		

Instrument



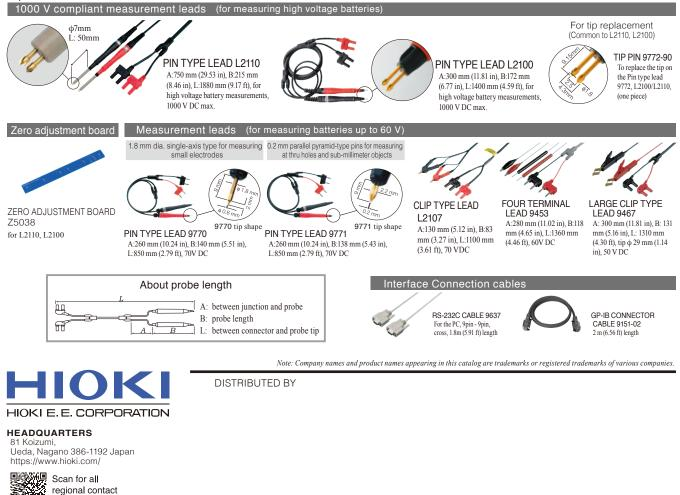
Model : BATTERY HITESTER BT3564

Model No. (Order Code) (Note)

BT3564 Note:

Measurement lead is not included. Please purchase an optional lead that matches your measurement application.

Options



information