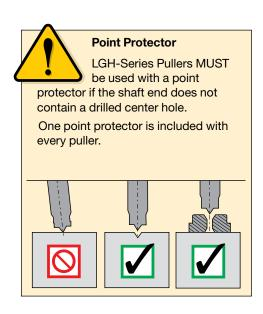
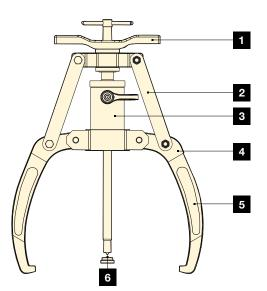
LGH-Series, Hydraulic Lock-Grip Pullers ENERPAC.

▼ Shown: 2 and 3-Jaw Hydraulic Lock-Grip Pullers



- Quickly and easily mount on a wide range of applications
- Hydraulically applied pulling force increases pulling capacity, reducing operator fatigue
- Lock-on jaws offer a secure grip for safe and easy operation
- Synchronous jaw movement enables entire pulling job to be performed by a single operator
- Available in 2 and 3-jaw configurations with or without a detachable hollow cylinder





- Convenient adjustment handle simplifies positioning of jaws on application and increases speed of operation.
- Locking mechanism helps prevent jaws from slipping off application during pulling process.
- 3. Detachable hollow cylinder offers increased pulling capacity compared to mechanical alternatives.
- 4. Greater spreading width on jaws enables use on thicker objects.
- Synchronous jaw movement increases ease of use, allowing one operator to mount the tool and perform the pulling application.
- Point protector helps prevent damage to spindle when pulling against a flat surface.

196 www.enerpac.com

Hydraulic Lock-Grip Pullers

LGH-Series Pullers provide the same safety and ease of use as their mechanical counterparts, with the pulling force applied by a standard 10,150 psi hydraulic cylinder. LGH-Series Pullers can apply up to 64 tons of force and are perfect for removing larger shaft-mounted objects up to 26 inches in diameter.

C

70

o`

Turning the puller handle locks the jaws onto the application, allowing the desired object to be pulled free when the spindle is turned.

LGH Series



Puller Capacity:

10 - 64 tons

Maximum Reach:

8.46 - 16.06 inches

Maximum Spread:

11.81 - 25.98 inches

Maximum Operating Pressure:

10,150 psi



IMPORTANT!

Always wear safety goggles and gloves while using pullers.



Model Numbers Without a Cylinder

To order a puller without cylinder, add "NC" after "LGH".

Example: LGHNC210



Sets Include: 1) 2)





- 1) Choose pump options below.
- ²⁾ All sets include hose model number HC7206C.

▼ DIMENSIONAL DATA														
Puller	Dimensions (in)				No.	Puller	Wt.	Replacement	Hydraulic Puller Sets ^{1) 2)}					
Model No.*	Max. Reach	Min. Spread Dia.	Max. Spread Dia.		of Jaws	Сар.		Point Protector Item Number	Hand Pump	Air Pump	Electric Pump	Cordless Pump		
	А	В	В	С		(ton)	(lbs)		(P392) Gauge (GA45GC)	(XA11G) Integrated Gauge	(PUD1300) Gauge (G2535L)	(XC1201M) Gauge (GA45GC)		
LGH210	8.46	3.31	11.81	7.56	2	10	22.66	SGM0704	_	_	_	_		
LGH310	8.46	3.31	11.81	7.56	3	10	27.94	SGM0704	LGHS310H	LGHS310A	LGHS310E	LGHS310C		
LGH214	10.24	4.92	14.96	7.32	2	14	31.24	LGH14K6	_	_	_	_		
LGH314	10.24	4.92	14.96	7.32	3	14	40.04	LGH14K6	LGHS314H	LGHS314A	LGHS314E	LGHS314C		
LGH224	13.23	6.50	18.90	12.80	2	24	82.28	LGH24K6	_	_	_	_		
LGH324	13.23	6.50	18.90	12.80	3	24	104.06	LGH24K6	LGHS324H	LGHS324A	LGHS324E	LGHS324C		
LGH253	16.06	9.06	25.98	18.62	2	53	243.76	LGH253K6	_	_	_	_		
LGH364	16.06	9.06	25.98	18.62	3	64	306.90	LGH253K6	LGHS364H	LGHS364A	LGHS364EB	LGHS364C		

Standard models include cylinder. To receive puller without cylinder add "NC" after LGH (Example: LGHNC210).

For 115 V application add "B" suffix For 230 V application add "E" suffix

Hydraulic Lock-Grip Master Puller Sets ENERPAC @

Master Puller Set includes a hydraulic puller, cylinder, a pump with hose and gauge for standard pulling applications, as well as a selection of accessories designed for work environments where clearance prevents a direct application of the puller jaws.



Lock-Grip Pullers: All sets come with a hydraulic LGH-Series Puller. Both two jaw and three jaw versions are available.



Detachable Hollow Cylinder: Provided with all hydraulic pullers as well as the Cross Puller.



Pump with Hose and Gauge: Puller Sets and Master Puller Sets are supplied with a hose, gauge, and your choice of a hand, air, electric or cordless pump.



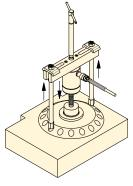
Cross Puller: Hydraulically powered via a detachable hydraulic cylinder and pump. The Cross Puller can be used individually as a 'push' puller, or in conjunction with the Bearing Separator or Bearing Cup Puller.




Bearing-Cup Puller: Specifically designed to pull cup style bearings and other applications requiring an internal style puller.



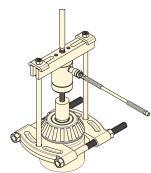
Bearing Separator (used with Cross Bearing Puller): Features narrow edges, which enable puller to be placed behind hard to reach bearings, gears, etc., where limited clearance prevents the direct application of puller arms.



▲ Cross Puller on application



▲ Cross Puller with Bearing Cup Puller on application



▲ Cross Puller with Bearing Separator on application

▼ DIMENSIONAL DATA

Puller Model No.	Cross Puller Dimensions (in)		Thread Size	Wt.*	Bearing Separator Dimensions (in)			Wt.	Bearing Cup Puller Dimensions (in)					Wt.		
	C. B.				B				A C							
	Model Min.				Model		Min.	Max.		Model			Min.	Max.		
	No.	Α	В	С	(lbs)	No.	A	В	В	(lbs)	No.	Α	В	С	С	(lbs)
LGH310	BHP112	11.02	4.53	5/8"-18 UNF	4.40	BHP181	4.33	0.39	4.33	6.16	BHP180	5.31	9.29	1.57	5.71	4.4
LGH314	BHP172	11.02	4.53	5/8"-18 UNF	4.62	BHP282	6.14	0.47	5.28	12.54	BHP190	6.46	10.43	1.57	5.71	4.62
LGH324	BHP272	14.57	5.51	5/8"-18 UNF	5.28	BHP292	7.17	0.51	8.27	27.5	BHP280	6.46	10.43	1.57	5.71	5.28
LGH364	BHP672	24.21	8.66	1 1/4"-12 UNF-2A	14.08	BHP682	11.81	0.79	11.81	95.7	BHP580	5.91	12.20	2.36	9.45	14.08

^{*} With slotted crosshead, cylinder, and spindle

198 www.enerpac.com

Hydraulic Lock-Grip Master Puller Sets

▼ Shown: LGHMS Master Puller Set with Hand Pump Option



- All LGHMS-Series Master Puller Sets include an LGH-Series Puller, a Cross Puller, a Bearing Separator, a Bearing Cup Puller, a detachable Hollow Cylinder, a hose, a gauge and a pump
- Set options include hand, air, electric and cordless pumps for an optimal solution to every application

LGHMS

Series

Puller Capacity:

10 - 64 tons

Maximum Reach:

8.46 - 16.06 inches

Maximum Spread:

11.81 - 25.98 inches

Maximum Operating Pressure:

10,150 psi



WARNING!

Enerpac cylinders and pumps can be operated to 10,150 psi, but should not past 5,000 psi when using

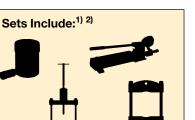
be operated past 5,000 psi when using the Cross Bearing Puller Set tools.



Dimensions

Dimensional information for all puller models is included in the dimensional overview table:





¹⁾ Choose pump options below.

▼ DIMENSIONAL DATA

Puller			Number		Replacement	Hydraulic Master Puller Sets ^{1) 2)}						
Model No.	M		of Jaws	Capacity	Point Protector Item Number	1	1		(E)			
	Minimum Spread (in)	Maximum Spread (in)		(ton)		Hand Pump (P392) Gauge (GA45GC)	Air Pump (XA11G) Integrated Gauge	Electric Pump (PUD1300) Gauge (G2535L)	Cordless Pump (XC1201M) Gauge (GA45GC)			
LGH310	3.31	11.81	3	10	SGM0704	LGHMS310H	LGHMS310A	LGHMS310E	LGHMS310C			
LGH314	4.92	14.96	3	14	LGH14K6	LGHMS314H	LGHMS314A	LGHMS314E	LGHMS314C			
LGH324	6.50	18.90	3	24	LGH24K6	LGHMS324H	LGHMS324A	LGHMS324E	LGHMS324C			
LGH364	9.06	25.98	3	64	LGH253K6	LGHMS364H	LGHMS364A	LGHMS364E	LGHMS364C			

For 115 V application add "B" suffix For 230 V application add "E" suffix

²⁾ All sets include hose model number HC7206C.