## **Sensor & Actuator Cables & Connectors**

# Altech Corp.®

## **Bulkhead Connectors | M8 - Panel Feed-Through Connectors**

- Male/ Female M8 to open lead
- Solder versions
- PCB versions
- 3, 4, 6 pole Connectors
- Custom cable length available
- Brass Housing
- IP67 Rating
- A-Coding



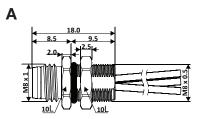


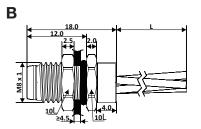


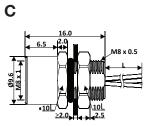
# M8 with Assembled Wires (500mm length)

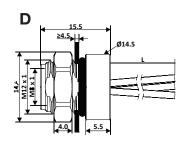
| (SOOIIIIII   | iciiguij |                 |                 | waie remaie        | waie Female        | maie Female       |                |
|--------------|----------|-----------------|-----------------|--------------------|--------------------|-------------------|----------------|
| Wire<br>Type | Mounting | Male/<br>Female | Panel<br>Thread | 3 Pole<br>Cat No.  | 4 Pole<br>Cat No.  | 6 Pole<br>Cat No. | Drawing<br>No. |
|              | Front    | Male            | M08X0.5 mm      | ALBKM08-FM8BR3-P5  | ALBKM08-FM8BR4-P5  | ALBKM08-FM8BR6-P5 | Α              |
| PVC          | FIUIIL   | Female          | M08X0.5 mm      | ALBKF08-FM8BR3-P5  | ALBKF08-FM8BR4-P5  | ALBKF08-FM8BR6-P5 | В              |
| FVG          | Rear     | Male            | M08X0.5 mm      | ALBKM08-RM8BR3-P5  | ALBKM08-RM8BR4-P5  | ALBKM08-RM8BR6-P5 | C              |
|              |          | Female          | M12x1mm         | ALBKF08-RM12BR3-P5 | ALBKF08-RM12BR4-P5 | ALBKF08-RM8BR6-P5 | D              |
|              | Front    | Male            | M08X0.5 mm      | ALBKM08-FM8BR3-T5  | ALBKM08-FM8BR4-T5  | ALBKM08-FM8BR6-T5 | Α              |
| TPE          |          | Female          | M08X0.5 mm      | ALBKF08-FM8BR3-T5  | ALBKF08-FM8BR4-T5  | ALBKF08-FM8BR6-T5 | В              |
| IFL          |          | Male            | M08X0.5 mm      | ALBKM08-RM8BR3-T5  | ALBKM08-RM8BR4-T5  | ALBKM08-RM8BR6-T5 | C              |
|              | neal     | Female          | M12x1mm         | ALBKF08-RM12BR3-T5 | ALBKF08-RM12BR4-T5 | ALBKF08-RM8BR6-T5 | D              |

#### **Dimensions (mm)** / (to convert to inches multiply by 0.03937)





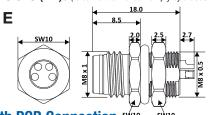


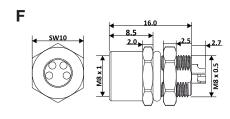


#### **M8 with Solder Connection**

| Termination |        | n Mounting | Male/<br>Female | Panel<br>Thread | 3 Pole<br>Cat No. | 4 Pole<br>Cat No. | Drawing<br>No. |
|-------------|--------|------------|-----------------|-----------------|-------------------|-------------------|----------------|
|             | Solder | Front      | Male            | M08X0.5 mm      | ALBKM08-FM8BR3-SL | ALBKM08-FM8BR4-SL | E              |
| Soluei      | Soluei | HOHL       | Female          | M08X0.5 mm      | ALBKF08-FM8BR3-SL | ALBKF08-FM8BR4-SL | F              |

## $\begin{tabular}{lll} \textbf{Dimensions (mm) / (to convert to inches multiply by 0.03937)} \end{tabular}$





#### M8 with PCB Connection sw10

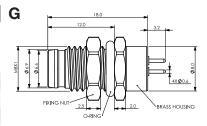
| Termination | n Mounting | Male/<br>Female | Panel<br>Thread | 3 Pole<br>Cat No. | 4 Pole<br>Cat No. | Drawing<br>No. |
|-------------|------------|-----------------|-----------------|-------------------|-------------------|----------------|
| PCB         | Front      | Male            | M08X0.5 mm      | ALBKM08-RM8BR3-S0 | ALBKM08-RM8BR4-S0 | G              |

#### **Technical Information**

| General Specification |                         |  |  |  |  |  |  |  |  |  |
|-----------------------|-------------------------|--|--|--|--|--|--|--|--|--|
| Operating Voltage     | 60V/ 30V (3,4 pole)     |  |  |  |  |  |  |  |  |  |
| Current Rating        | 3A                      |  |  |  |  |  |  |  |  |  |
| Insulation Resistance | $>=100 \text{ M}\Omega$ |  |  |  |  |  |  |  |  |  |
| Temperature Range     | -25°C+75°C              |  |  |  |  |  |  |  |  |  |
| Protection Degree     | IP67                    |  |  |  |  |  |  |  |  |  |

#### **Material Specification**

| Housing Material | Brass Ni Plated |
|------------------|-----------------|
| Contact          | CU-Zn           |
| Contact Plating  | Gold Plated     |
| Contact Carrier  | Nylon 66        |
| 0-Ring           | Neoprene        |



#### Sensor & Actuator Cables & Connectors


# Altech Corp.

### **Overview and Ordering Information**

#### **Molded Sensor & Actuator Cable Assemblies**

- Female/ Male Connectors to Open Cable
- Straight and Angled Connectors
- PVC and PUR Cables

- M8 and M12 versions
- 2, 5, 10m standard length
- Custom length available



#### **Field-Wired Connectors**

- Female/ Male Versions
- M8 and M12 versions
- Straight and Angled Connectors
- M8: 3, 4 pole
- M12: 4, 5, 8 pole
- Screw/ Solder Terminals
- A-Coding



 $\mathbf{U} = \mathsf{Blue}$ 





|    | 1                                 | 2                             | 3                                    | - | 4                                      | 5              | 6                               | 7  | 8                   | - | 9                                  | 10                                 | 11                           |
|----|-----------------------------------|-------------------------------|--------------------------------------|---|--|----------------|---------------------------------|--|---------------------|---|------------------------------------|------------------------------------|------------------------------|
|    | CN                                | F                             | 12                                   | - | S                                      | 3              | S                               | P  | 0                   | - | В                                  | Р                                  | 7                            |
| CN | TYPE<br>= Field-Wird<br>Connector | ed                            |                                      |   | Orientation S = Straight = Right Angle | d              | Connection S = Screw L = Solder |  | LEDs<br>0<br>2<br>3 |   | Coupling Nut B = Brass P = Plastic |                                    | Cable Outlet 7 = PG7 9 = PG9 |
|    |                                   | M/F<br>M = Male<br>F = Female | <b>Size 08</b> = M08 <b>12</b> = M12 |   |  | Pins<br>3<br>4 |                                 | using Mater<br>= Plastic (PAG<br>B = Brass |                     |   | Ca                                 | ble Outlet M P = Plastic B = Brass | OC                           |

#### **Bulkhead/ Panel-Mount Connector**

- Female/ Male Versions
- M8 and M12 versions
- Front/ Rear Mount connectors

M12: 4, 5, 8, 12 pole

5

- · Custom cable length
- A-Coding



S = Stainless

 $\mathbf{S} = \text{Stainless Steel}$ 

**Z** = Zin Die Cast





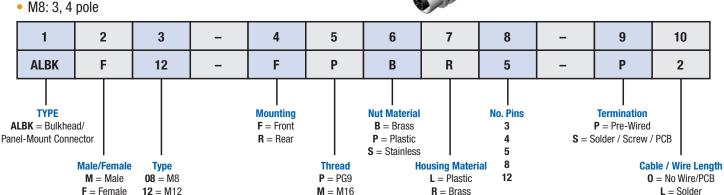
**1** = 100mm

2 = 200 mm3 = 300 mm

**5** = 500mm

**Z** = Zinc Casted

S = Stainless Steel



M20 = M20

M8 = M8

M10 = M10