2010

General Line Catalog

...bringing innovative ideas to life

Soldering | Desoldering SMD | Fume Extraction Multi-Tasking | Accessories










PAST, Bringing innovative ideas to life Bringing inn - it's a longEdsyn and of have such a

Some say you make a living by what you receive, but here at Edsyn we believe you only make a good living by what you give. It's not a common philosophy in today's world, yet we feel it is intrinsic to Edsyn's success over the past 49 years and is the key to our continuing success for the future. The meaning of Edsyn – *Engineering Dedicated to Suit Your Needs* reflects a unique philosophy and was originally created by Edsyn's founders, Bill and Shirley Fortune.


Bill and Shirley have always cared about people. When Bill started out as a technician in a Los Angeles-based company in the early 1960s, his job involved removing solder in various applications. Unfortunately, he found the techniques of the time outdated, difficult, and timeconsuming, so he decided to work nights in his garage to make the job easier for himself and for his fellow technicians. Bill soon developed the perfect solution to his dilemma. His wife, Shirley, quickly named this little invention the Soldapullto and the rest, as they say, is "history." This ground-breaking technology launched an industry revolution and the birth of Edsyn. Over the next four decades Bill continued creating his inventions, which Shirley always named and marketed under the Edsyn brand. Their four daughters - Lori, Jeani, Sheri, and Juli - also shared in producing hundreds of Bill's inventions for a variety of industries

Bringing innovative ideas to life - it's a long-standing tradition at Edsyn and one of the reasons we have such a long and rich history.



Bill has always felt a keen interest in, and admiration for, German engineering and wished to introduce his brand of engineering to Europe. In the 1980s he expanded the Edsyn family to include a German office, Edsyn GmbH Europa. Successfully managed for nearly 30 years by Mr. Franz Furtner, Edsyn GmbH Europa has earned a distinguished place in the European market. Now headed by Mr. Furtner's daughter, Christiane Furtner, Edsyn GmbH Europa continues to spearhead Edsyn's engineering efforts in Germany.

Because of the success of the German office, Bill and Shirley took an interest in the British market. In 1995, the Fortunes opened up an office in England headed by their daughter, Juli, and Ms. Angela Greenidge.









1997



2009

Edsyn UK Ltd. is now recognized in England, Ireland, Scotland, and Wales as a company that offers the finest quality products and services for the electronics industry.

Currently, we are still busy manufacturing Edsyn products in our California-based factory. Bill now works with a team of engineers in Edsyn's Research & Development Lab also located there. It makes us all proud that Edsyn is still producing in California and providing jobs to our family of employees. In fact, we are one the last remaining manufacturers of soldering and desoldering equipment in the United States. We operate out of two factory buildings employing approximately 25 workers along with two subsidiaries located in England and Germany. Each tool is carefully

and meticulously handcrafted at our factory and we feel it's a privilege to take care of and respond to our customer's needs in every way possible. Some of our key innovations include not just a few industry firsts as you can see listed below.

We celebrate the fact that Edsyn has been in operation for almost 50 years and remains a family-owned and managed business. Edsyn's quest for well-engineered and innovative products continues, and although Bill is now entering his 80s, he is still passionate about inventing and expanding our family of products worldwide. When asked what he likes most about Edsyn, a warm, proud smile spread across Bill's face: "it's always nice to hear from a customer who has had your product for over 40 years."



Edsyn's key innovations and highlights over the past 49 years:





- 3. First patented hot air SMT rework station. Trademark name Atmoscope_®
- 4. First patented rotating bench top fume extractor. Trademark name: Fuminator.
- 5. First patented air and vacuum lifting tool that uses air pressure to lift components without direct contact. Trademark name: **Soldavac**_®
- 6. First in Space. In the 1980's Edsyn flew on two NASA Getaway Special programs and successfully conducted experiments involving new soldering systems and techniques especially designed for space.
- 7. First patented portable and cordless soldering station with a lead acid battery that is ideally suited for production environments with energy saving needs.

 Model no.: PSS2000
- 8. First totally lead free micro-processor controlled system designed to handle current and future needs of the expanding global environment. Model no.: 2020

















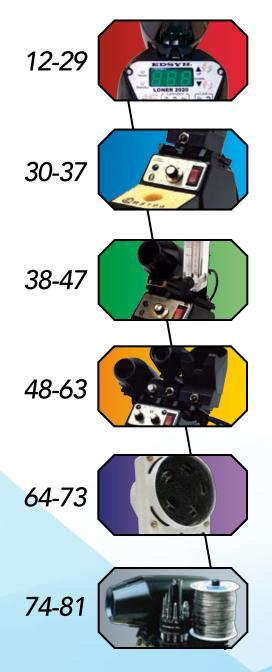








TABLE OF CONTENTS





SOLDERING

Edsyn has created a complete line of *Loner*_® soldering instruments, stations and tips to suit your needs. In this section you will be introduced to the tried and true and the bold and new.



In 1961 Edsyn invented the industry's first patented desoldering hand tool known as the *Soldapullt®* and launched an industry revolution that continues to this day. In this section, you will discover a variety of desoldering solutions from the simple to the complex.



Edsyn's SMT solutions are perfect for micro rework applications and work with pinpoint accuracy and temperature control. Each station is designed for high performance in a small footprint and offers unique versatility and outstanding performance.



MULTI-TASKING

See how Edsyn integrates a combination of Edsyn products for unique site preparation problems. All solutions provide multi-tasking capabilities for limited bench spaces. Now technicians with even novice skills can consistenly deliver superior professional results.



FUME EXTRACTION

Edsyn values a safe working environment and has provided a full range of fume extraction solutions called the *Fuminator*_® line. From smaller bench top units to heavy duty volume fume extraction systems, all of our solutions are manufactured to strict quality standards and are virtually maintenance free.



ACCESSORIES

Edsyn's new line of accessories and production aids are specifically designed to complement our current line of soldering, desoldering and SMT stations. In this section you will find a wide variety of hand tools and production aids that fit most any assembly and rework requirement. You will be sure to find the perfect tool for a perfect job at any budget.

© Copyright 2010 by Edsyn Incorporated

All Rights Reserved

No part of this catalog, including the individual icons, may be reproduced or utilized in any form or by any means without the written permission of Edsyn Incorporated.

The names LONER, ATMOSCOPE, SOLDAPULLT, SOLDAVAC, AUTO-VAC, IDLE-REST, OCTAVAC, KLATCH, FUMINATOR, SILVERSTAT, and WIGAPRY are proprietary trademarks of Edsyn Incorporated. Most products are covered by US and foreign patents and pending applications. Design, color, weight and material subject to change without notice. Tip style on tools may vary.



Mission Statement

Edsyn's mission is to bring innovative ideas to life through quality engineering and commitment to high performance designs dedicated to suit the needs of our customers.

Vision Statement

The Vision of Edsyn is one based on its desire to continue to grow and develop as a manufacturer and produce a working environment and company that its employees are proud to be a part of.


Our vision therefore is to:

- Build a reputation as an organization that responds to the rapidly changing needs of our customers
- Continue to provide outstanding quality customer service
- Proactively seek new initiatives for the overall benefit of our stakeholders

Values Statement

The corporate values that shape the character and development of Edsyn include our ability to be honest, trustworthy and fair in our relationships with customers, suppliers and employees. Edsyn listens and responds to the needs of its stakeholders and takes its role in concern for the environment seriously.

We encourage creative thinking and innovation amongst our employees and put quality at the center of our management and manufacturing processes.





Customer Service & Edsyn

Edsyn - Engineering Dedicated to Suit Your Needs

We believe your success is our success and we are equally committed to both. To us customer service means a helpful and friendly attitude along with personalized attention. We will never take your business for granted and will demonstrate this by providing the following outstanding customer service policy. After all, it's what Edsyn's name stands for:

Engineering

Edsyn promises innovative ideas from the inventors who engineer and manufacture the latest in cutting-edge technology. The professionals at our Van Nuys, California factory have unsurpassed experience in the development, production and service of the products in this catalog and the unique needs of the electronics industry.

Dedicated

Edsyn promises dedicated factory service and support to our loyal family of customers. We provide no-hassle customer service even "after the sale" by an experienced network of sales representatives, worldwide distributors and subsidiaries, top customer service personnel, engineers, and leading technicians.

to Suit Your Needs

At Edsyn taking care of business is like taking care of family. Our philosophy and customer approach is designed to suit the customer's needs first because our customers are the reason why we are in business. That is why Edsyn is dedicated to bringing innovative ideas to life with the best in customer service.

For nearly 50 years, the majority of Edsyn products have been designed, manufactured or assembled at our factory in Van Nuys, California. We believe in providing the highest quality products and service and have a dedicated staff of nearly 30 employees. We also provide the best factory warranty in the business for the majority of our products - 18 months. We believe this sets the performance standard that the competition can only try to match. Our customer service and support people are standing by to help:

	Customer Service	Sales	Hummerworks
Telephone Telephone	818.989.2324	818.989.2324	818.989.2324
Fax	818.997.0460	818.997.0895	818.997.0895
Email	customerservice@edsyn.com	sales@edsyn.com	engineering@edsyn.com

MEHummerworks Service

Introducing **Hummerworks Service**

At Edsyn we are continually reaching out to find better solutions to keep us all productive and self-supportive in our home markets. Because research and development is our passion and the driving force behind our name, we are now offering our dedicated engineering services to provide the solutions and innovative ideas to make your personal business thrive and grow no matter where you live. Here's how Edsyn **Hummerworks Service** can work for you:

Engineering Services

Edsyn Hummerworks provides R & D services designed to work hand-inhand with organizations to meet their specific engineering needs, enabling them to succeed in the global market. Market dynamics have made it imperative for businesses to innovate and roll out products and services at a faster pace and at lower costs. Partnering with the right company to build these products correctly the first time and co-innovate in new technology is critical to success.

Dedicated Services

For nearly 50 years Edsyn's R & D team of professionals have demonstrated unsurpassed experience in the development, manufacturing and production of successful and marketable products unique to the electronics industry. We now offer these dedicated services to suit the unique needs of your industry.

Services to Suit Your Needs

Because businesses need to innovate and roll out products and services at a faster pace we have made Edsyn Hummerworks available by land or air. Edsyn provides their very own Cirrus Airplane equipped flight department as a productivity tool to help suit your organization's particular needs at a much faster rate so you can keep your competitive advantage no matter where you live.

Call to schedule a free consultation with Edsyn Hummerworks today!

	Hummerworks
Telephone	818.989.2324
Fax	818.997.0895
Email	engineering@edsyn.com



Edsyn Incorporated 15958 Arminta Street Van Nuys, CA 91406 Tel: 818.989.2324 Fax: 818.997.0895 email: sales@edsyn.com www.edsyn.com

Edsyn GmbH Europa Finkenweg 2 Kreuzwertheim D-97892 Germany Tel: +49 (0) 9342.6413 Fax: +49 (0) 9342.6417 email: edsyn-europa@ t-online.de www.edsyn-europa.de

Edsyn UK Limited
Zeal House
Unit 8 Deer Park Road
London, SW19 3GW
Tel: +44 (0) 208.417.0990
Fax: +44 (0) 208.417.0666
email: sales@edsyn.eu
www.edsyn.com





Edsyn goes green

Look for this symbol

RoHS Compliance & Edsyn - Restriction of Hazardous Substances - is a directive for the European Union (EU) that became enforceable on July 1, 2006. It is normally referred to as the 'Lead Free Directive' but it actually contains six hazardous substances that are limited for manufacturing use. To be compliant, manufacturers may not place "new Electrical and Electronic Equipment (EEE) containing lead, mercury, cadmium, hexavalent chromium, polybrominated biphenyls (PBB) and polybrominated diphenyl ethers (PBDE), in amounts exceeding the set maximum concentration values, on the market in the EU". Complying with this directive helps to make disposal of products containing these hazardous substances less toxic and cleaner for the environment as well as decreasing the health risks associated with them.

How does Edsyn comply? Edsyn values the environment and its customers by complying with the RoHS directive even when it does not have to in the United States. Moreover, in January 2007, US legislature required all Edsyn products sold in California to meet the standards found in the *California Clean Water Act*. Some of these same standards were also required under the RoHS directive. Therefore, Edsyn felt it was very important to comply with all applicable RoHS standards no matter where our customers lived. This means that Edsyn is a fully compliant RoHS manufacturing facility in California and all of our stations, new tips, and applicable products are RoHS compliant no matter where they are sold.

Edsyn feels compliance with this directive and others like it are very important because these standards help reduce damage to people and the environment especially in third-world countries where much of today's "high-tech trash" ends up.

Besides being better for the environment, being RoHS compliant means that the use of lead-free solders and components provides immediate health benefits to our customers in prototype and manufacturing operations. Also for customers that use solder paste, contact with this substance now no longer represents the same health hazard as it did in times past.

We believe this helps all of us live up to Edsyn's mission to continue **bringing innovative ideas to life** for generations to come.





● Lead-Free Tip Statement

As our industry continues the transition to Lead-Free manufacturing processes, Edsyn has continued to provide our customers with the products they need to remain competitive with their product offerings. To that end, we began using Lead-Free solder to tin our soldering and desoldering tips in 2003. This means that virtually all genuine Edsyn replacement tips are approved for use in Lead-Free processes.

Look for the "LF" Soldering Tip Series

The LF tips series is specifically designed for the higher temperatures used in Lead-Free processes. The iron plating is harder and slightly thicker than our standard plating and therefore dramatically increases the tip life. Over time, all of our soldering tips will be available in the new high temperature versions.

High Temperature Rated Tips

There are a series of tip styles that are now available for either high temperature or high heat transfer applications. These tips are made with a high temperature plating process and are specially designed for the higher temperatures used in Lead-Free processes. The plating used is harder and slightly thicker than our standard plating and tip life is significantly increased with this new plating process. Look for the series of part numbers that include these prefixes or suffixes:

Soldering: LF ● BC ● XP

Desoldering: ZD



SOLDERING



LONER_® Digital Soldering Station







Features

- Our most advanced soldering system featuring a compact design with digital display
- Temperature set back & temperature lock-out
- °F/ °C display options
- Modular sponge tray
- Universal switching power supply
- Passcode lockout
- Push button external calibration
- Internationally approved power supply
- RoHS compliant
- ESD safe
- 18 month warranty

Contents

2020	High performance digital soldering station includes LST13-2 soldering iron and XP375 tip
PD528	Tool pod
SH235	Modular sponge tray with RS200 round cleaning sponge
WP556	WIGAPRY _® mini screwdriver and calibration aid tool

Models & 2020 Specifications		2020-230	2020-230B	
Power Requirements	100V-240V, 50-60Hz	100V-240V, 50-60Hz	100V-240V, 50-60Hz	
Power Rating	60W	60W	60W	
Heater Rating	24V, 53W	24V, 53W	24V, 53W	
Plug/Power Supply	USA Standard	European	British	
Weight		3 lbs (1.36 kg)	'	
Overall Dimension	7"W x 5½"H	x 4"D (178 mm x 140 mi	m x 102 mm)	
Temperature Range	450°F-850°F (232°C-454°C)			
Temperature Regulation		±6°F (±3°C)		
Tip-to-Ground Voltage Leakage/Resistance		< 2mV / < 2 ohms		















LONER® Soldering Station





Features

- Self-contained soldering instrument with temperature control dial located right on the 'nothing-to-hide ' clear view handle
- Uses a wide variety of tips
- Convenient wick and solder dispenser located in tool base (wick and solder supply sold separately)
- Detachable tool pod allows instant storage in tool box or central security cabinet
- High temperature versions available calibrated to 1000°F or 1200°F (please call for details)
- ESD safe
- 18 month warranty

Contents

930	Soldering station includes CL1080 soldering instrument with LT375 tip
IP329	IDLE REST₀ soldering tool base includes PD528 tool pod
SH230	Sponge holder includes RS199 cleaning sponge, RS243 leveling pad, and LN230 sponge liner

Options available

SW094 Solder wick (5 ft)

Specifications for Model 930

Power Requirements 120V, 60Hz Power Rating 9W - 70W Heater Rating 120V, 95W Temperature Range 400°F-800°F (205°C-427°C) Temperature Regulation ±6°F (±3°C) Tip-to-Ground Voltage < 2mV/< 2 ohmsLeakage/Resistance Overall Dimension 4.1"W x 8.5"H x 10"D 104 mm x 216 mm x 254 mm Weight 2 lbs (1.0 kg)













LONER_® Soldering Station



935



Features

- Self-contained soldering instrument with temperature control dial located right on the 'nothing-to-hide' clear view handle
- Uses a wide variety of tips
- Power supply includes easy plug-in port for soldering instrument
- High temperature versions available calibrated to 1000°F or 1200°F (please call for details)
- ESD safe
- 18 month warranty

Contents

935	Soldering station with CL1080 soldering instrument, with LT375 tip and PD528 tool holder
PS536	Power supply soldering tool base
SH230	Sponge holder includes RS199 cleaning sponge, RS243 leveling pad, and LN230 sponge liner



Specifications for Mo	odel 935
Power Requirements	120V, 60Hz
Power Rating	9W - 70W (UL)
Heater Rating	120V, 95W
Temperature Range	400°F-800°F (205°C-427°C)
Temperature Regulation	±6°F (±3°C)
Tip-to-Ground Voltage Leakage/Resistance	< 2mV/< 2 ohms
Overall Dimension	4.1"W x 8.5"H x 10"D
	104 mm x 216 mm x 254 mm
Weight	3.5 lbs (1.6 kg)













🎤 🔊 🗓 🔊 🚱 www.edsyn.com

LONER_® Soldering Station

951SX



Features

- An industry standard, highly dependable and cost efficient
- Accurate linear temperature control dial
- Easy to maintain and calibrate with external calibration feature
- Modular assembly for easy service and maintenance
- Wide variety of soldering and SMT CROWN_® tips available
- International and high temperature models available calibrated to 1000°F or 1200°F (please call for details)
- ESD safe
- 18 month warranty

Contents

951SX	Temperature controlled soldering station includes LT375 tip
PD528	Tool pod
SH230	Sponge holder includes RS199 cleaning sponge, RS243 leveling pad, LN230 sponge liner
WP556	WIGAPRY® mini screwdriver and calibration aid tool

Models & Specifications	951SX	951SX-230	951DX-230	951SX-230I	951SX-230B	951DX-230B
Power Requirements	120V, 60Hz	230V, 50-60Hz	230V, 50Hz	230V, 50Hz	230V, 50Hz	230V, 50Hz
Power Rating	15W - 220W	15W-220W	18W - 160W	15W - 220W	15W - 220W	18W - 160W
Heater Rating	120V, 95W	230V, 95W	24V, 53W	230V, 95W	230V, 95W	24V, 53W
Plug	USA Standard	European	European	USA Standard	British	British
	(UL)		CE			CE
Weight	2.5 lbs (1.4 kg)	2.5 lbs (1.4 kg)	4 lbs (1.8 kg)	2.5 lbs (1.4 kg)	2.5 lbs (1.4 kg)	4 lbs (1.8 kg)
Overall Dimension	4.1"W x 8.2"H x 10"D (104 mm x 208 mm x 254 mm)					
Temperature Range	400°F-800°F (205°C-427°C)					
Temperature Regulation	±6°F (±3°C)					
Tip-to-Ground Voltage Leakage/Resistance	< 2mV / < 2 ohms					













LONER® Dual Soldering Station



952SX



Features

- Dual soldering station offers both versatility and cost efficiency
- Temperature controlled standard soldering and heavy duty soldering available in one unit
- Easy to maintain and calibrate with external calibration feature
- Modular assembly for easy service and maintenance
- Wide variety of soldering and SMT CROWN® tips available
- International and high temperature models available calibrated to 1000°F or 1200°F (please call for details)
- ESD safe
- 18 month warranty

Contents

952SX	Dual temperature controlled soldering station includes LT375 and LT338BC tips
PD528	Includes two tool pods
SH230	Sponge holder includes RS199 cleaning sponge, RS243 leveling pad, LN230 sponge liner
WP556	WIGAPRY _® mini screwdriver and calibration aid tool

Models & Specifications	952SX	952DX-230	952DX-230B
Power Requirements	120V, 60Hz	230V, 50Hz	230V, 50Hz
Power Rating	15W - 220W	36W - 320W	36W - 320W
Heater Rating	120V, 95W	24V, 53W	24V, 53W
Plug	USA Standard	European	British
Weight	3.1 lbs (1.4 kg)	6 lbs (2.7 kg)	6 lbs (2.7 kg)
Overall Dimension	4.1"W x 8.2"H	x 10"D (104 mm x 208	mm x 254 mm)
Temperature Range	400°F - 800°F (205°C-427°C)		
Temperature Regulation	±6°F (±3°C)		
Tip-to-Ground Voltage & Leakage/Resistance	< 2mV / < 2 ohms		















LONER_® High Performance Soldering Station



Features

- An advanced soldering station with precise temperature control that delivers rapid heat-up and recovery times
- New direct tip-to-heater design provides quicker recovery and better sensing as well as more accurate and stable temperatures at the tip
- Innovative handle design makes tip change quicker and easier
- Easy to maintain and calibrate with external calibration feature
- Accepts a wide variety of tips
- International models available
- ESD safe
- 18 month warranty

Contents

971	High performance temperature controlled soldering station includes LT375 tip
PD528	Tool pod
SH230	Sponge holder includes RS199 cleaning sponge, RS243 leveling pad, LN230 sponge liner
WP556	WIGAPRY _® mini screwdriver and calibration aid tool

Models & Specifications	971	971DX-230	971-230B	971DX-230B	971-230I	971DX-230I
Power Requirements	120V, 60Hz	230V, 50Hz	230V, 50Hz	230V, 50Hz	230V, 50Hz	230V, 50Hz
Power Rating	15W - 220W	18W-160W	15W - 220W	18W - 160W	15W - 220W	18W - 160W
Heater Rating	120V, 95W	24V, 53W	230V, 95W	24V, 53W	230V, 95W	24V, 53W
Plug	USA Standard	European	British	British (CC	USA Standard	USA Standard
Weight	2.6 lbs (1.5 kg)	5 lbs (2.3 kg)	2.6 lbs (1.5 kg)	5 lbs (2.3 kg)	2.6 lbs (1.5 kg)	5 lbs (2.3 kg)
Overall Dimension		4.1"W x	8.2"H x 10"D (1	04 mm x 208 mm :	x 254 mm)	
Temperature Range			400°F-800°F	(205°C - 427°C)		
Temperature Regulation	±6°F (±3°C)					
Tip-to-Ground Voltage Leakage/Resistance	< 2mV / < 2 ohms					













LONER® Hybrid Soldering Station



PSS2000




Features

- First patented temperature controlled hybrid portable soldering system with built-in battery backup system ideally suited for production environments with energy saving needs
- Maintains preset temperature during both brown-outs or complete power outages for 3-6 hours
- Includes maintenance free rechargeable lead-acid battery
- Perfect for mobile installation or repair, avionics, and remote areas where there is no primary power source
- ESD safe
- 18 month warranty

Contents

PSS2000	Portable hybrid soldering system includes LST21 soldering tool and LT375 tip (solder spool sold separately)
PD528	Tool pod
SH235	Sponge holder with RS199 cleaning sponge
MCA01	Auto power adapter
MCA02	Switching adapter



Specifications for Mo	del PSS2000	
Power Requirements	90-264 VAC	
Switching Adaptor Power Rating	25W	CE UL
Output Voltage	15VDC/1.67A	
Heater Rating	24V, 30W	
Temperature Range	400°F-800°F (20	5°C-427°C)
Temperature Regulation	±6°F (±3°C)	
Overall Dimension	4.1"W x 8.5"H x 104 mm x 216 m	
Weight	6 lbs (2.7 kg)	













🎤 🔊 🗓 🔊 🚱 www.edsyn.com



LONER_® High Performance Soldering Tools



CL1080

- Self-contained soldering instrument with temperature control dial located right on the 'nothing-to-hide ' clear view handle
- ESD safe
- Special models with higher maximum temperatures available calibrated to 1000°F or 1200°F (please call for details)

CL1180

- Excellent for hobby or professional use
- Portable
- Tamper-resistant temperature control
- ESD Safe

CL1481

- Economical without sacrificing quality
- Constant temperature
- ESD Safe

Models & Specifications	CL1080	CL1180	CL1280	CL1280I	CL1580I	CL1481
Power Requirements	120V, 60Hz	120V, 60Hz	230V, 50Hz	230V, 50Hz	230V, 50Hz	120V, 60Hz
Power Rating	9W - 70W	9W - 70W	70W	70W	9W - 70W	30W
Heater Rating	120V, 95W	120V, 95W	230V, 95W	230V, 95W	230V, 95W	120V, 30W
Plug	USA Standard	USA Standard	European	USA Standard	USA Standard	USA Standard
		(UL)	CE			
Weight			1 lb (.45 kg)		
Temperature Range			400°F-800°F (205°C - 427°C)		N/A
Temperature Regulation	±6°F (±3°C)					
Tip-to-Ground Voltage Leakage/Resistance			< 2mV /	< 2 ohms		

Soldering Tool Holders

IP481





www.edsyn.com

IP329











IP489



Value Soldering Irons & Kits





EA73-110

CL1080-K

- LONER® Temperature controlled soldering instrument
- SOLDAPULLT_® Static safe desoldering hand tool
- SOLDAPSIP® Desoldering wick
- TWIP_® Solder and wick holster
- 5 piece soldering tip kit
- UL listed

CL1481-K

- LONER_® 30 watt soldering instrument
- SOLDAPULLT_® Desoldering hand tool
- TWIP® Solder and wick holster
- Cutter and plier set
- SOLDASIP_® Desoldering wick
- 2 piece soldering tip kit
- UL listed

EA73-105

- Rechargeable battery powered soldering tool
- Quick heat up in 15 seconds
- Tip temperature up to 700°F
- Built in work light
- Charger included
- UL listed

EA73-110

- Dual wattage soldering station
- Select between 20 and 40 watts
- Comes with holder and stand including sponge
- Replaceable tip (part number LT73)
- UL listed











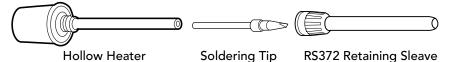


🎤 🔊 🗓 🎜 🚱 www.edsyn.com



Hollow Heater Soldering Tools and Stations

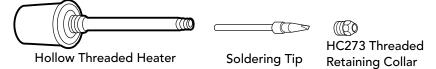
Part No.	Description
930	Soldering Station with CL1080 Soldering Tool and IP329 Base
935	Soldering Station with CL1080 Soldering Tool and PS536 Power Supply
951DX-230	Deluxe Soldering Station (includes all 230V models)
951SX	Soldering Station (includes all 230V models)
952DX-230	Dual Deluxe Soldering Station (includes all 230V models)
952SX	Dual Soldering Station (includes all 230V models)
CL1080	Temperature Controlled Soldering Tool
CL1180	Temperature Controlled Soldering Tool
CL1280I	Temperature Controlled Soldering Tool (230V)
CL1580I	Temperature Controlled Soldering Tool (230V)



Hollow Threaded Heater Soldering Tools and Stations

Part No. **Description**

CL1481 Constant Temperature Soldering Tool



Hollow Heater Soldering Tools and Stations

Part No. Description

PSS2000 Hybrid Portable Soldering System



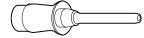
Hollow Heater LTC7 Collet Soldering Tip **RCS7 Retaining Sleeve** NOTE: Loosen collar when changing tips. DO NOT remove sleeve.

Front Loading Hollow Heater Soldering Tools and Stations

Part No.	Description
971	Deluxe High Performance Soldering Station (includes all 230V models)
971DX-230	Deluxe High Performance Soldering Station (includes all 230V models)
2020	Microprocessor Controlled Digital Soldering Station (includes all 230V models)









Front Loading Hollow Heater

LTC71 Collet

RCS71 Retaining Sleeve NOTE: Loosen collar when changing tips. DO NOT remove sleeve.

Soldering Tip









General Purpo	se Spade Tips		B →
Part No.	Tip Image	Width A	Length B
LT375		.06" (1.5mm)	.48" (12.2mm)
LT376		.12" (3.0mm)	.48" (12.2mm)
LT394		.07" (1.8mm)	.93" (23.6mm)
LT395		.069" (2.3mm)	.74" (18.8mm)
LT431		.07" (1.8mm)	.74" (18.8mm)
LT444		.04" (1.0mm)	.78" (19.8mm)
General Purpo	se Conical Tips		$\begin{array}{c} \bullet & \bullet \\ \bullet & \bullet \\ \bullet & \bullet \end{array}$
LT374		.03" (0.8mm)	.48" (12.2mm)
LT382		.02" (1.5mm)	.62" (15.8mm)
LT429		.02" (0.5mm)	.74" (18.8mm)
General Purpo	se Angled Conical Tip		B → 3
LT429-1		.02" (0.5mm)	.74" (18.8mm)





LONER_® High Temperature Tips

High Temperature	Rated Spade Tips		B → ↓
Part No.	Tip Image	Width A	Length B
LT371LF		.03" (0.8mm)	.55" (14.0mm)
LT375LF		.06" (1.5mm)	.48" (12.2mm)
LT376LF		.12" (3.0mm)	.48" (12.2mm)
LT394LF		.07" (1.8mm)	.93" (23.6mm)
LT395LF		.09" (2.3mm)	.74" (18.8mm)
LT424LF		.06" (1.5mm)	.74" (18.8mm)
LT425LF		.05" (1.3mm)	.93" (23.6mm)
LT431LF		.07" (1.8mm)	.74" (18.8mm)
LT444LF		.04" (1.0mm)	.78" (9.8mm)
High Temperature	Rated Conical Tips		B → ↓
LT374LF		.03" (0.8mm)	.48" (12.2mm)
LT380LF			
		.02" (0.5mm)	.32" (8.1mm)
LT382LF		.02" (0.5mm)	.32" (8.1mm)
LT382LF LT383LF			
		.02" (0.5mm)	.62" (15.8mm)
LT383LF		.02" (0.5mm) .02" (0.5mm)	.62" (15.8mm) .72" (18.3mm)
LT383LF LT392LF		.02" (0.5mm) .02" (0.5mm) .01" (0.3mm)	.62" (15.8mm) .72" (18.3mm) 1.13" (28.8mm)
LT383LF LT392LF LT429LF		.02" (0.5mm) .02" (0.5mm) .01" (0.3mm) .02" (0.5mm)	.62" (15.8mm) .72" (18.3mm) 1.13" (28.8mm) .74" (18.9mm)





High Temperat	ture Rated Angle Face Tips		B → A
Part No.	Tip Image	Width A	Length B
LT298LF		.12" (3.1mm)	.59" (15.0mm)
LT299LF		.16" (4.0mm)	.59" (15.0mm)
LT373LF		.09" (2.3mm)	.59" (15.0mm)
LT387LF		.06" (1.5mm)	.48" (12.2mm)
LT393LF		.06" (1.5mm)	.94" (23.9mm)
LT398LF		.12" (3.0mm)	.59" (15.0mm)
LT399LF		.16" (4.0mm)	.59" (15.0mm)
LT430LF		.06" (1.5mm)	.74" (18.8mm)
LT433LF		.04" (1.2mm)	.69" (17.5mm)
LT443LF		.09" (5.6mm)	.69" (17.5mm)
High Temperat	ture Rated Angled Spade Tips		B → 3
LT444-1LF		.064" (1.0mm)	.78" (9.8mm)
LT392-1LF	ture Rated Angled Conical Tips	.01" (0.3mm)	1.13" (28.8mm)
LT439-1LF		.03" (0.8mm)	.50" (12.7mm)
LT602-1LF		.02" (0.5mm)	.44" (11.2mm)
High Temperat	ture Rated Mini Flow Rework Tips		B → ↓ A →
LT396LF		.13" (3.3mm)	.69" (17.5mm)



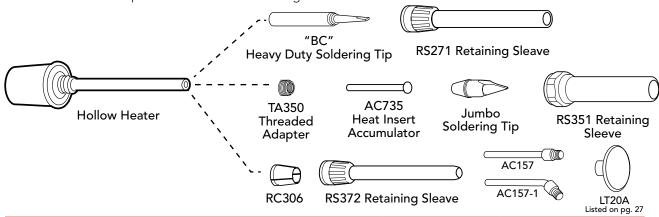


LONER_® Heavy Duty Tip Set-up & Tips



Hollow Heater Soldering Tools and Stations

Part No.	Description
930	Soldering Station with CL1080 Soldering Tool and IP329 Base
935	Soldering Station with CL1080 Soldering Tool and PS536 Power Supply
951DX-230	Deluxe Soldering Station (includes all 230V models)
951SX	Soldering Station (includes all 230V models)
952DX-230	Dual Deluxe Soldering Station (includes all 230V models)
952SX	Dual Soldering Station (includes all 230V models)
CL1080	Temperature Controlled Soldering Tool
CL1180	Temperature Controlled Soldering Tool
CL1280I	Temperature Controlled Soldering Tool
CL1580I	Temperature Controlled Soldering Tool



Heavy Duty Spade Tips			B → A		
Part No.	Tip Image	Width A	Length B		
HS106BC		.18" (4.6mm)	.45" (11.4mm)		
LT336BC		.07" (1.8mm)	.74" (18.8mm)		
LT337BC		.10" (2.5mm)	.74" (18.8mm)		
LT338BC		.13" (3.3mm)	.74" (18.8mm)		
LT441BC		.21" (5.3mm)	.94" (23.9mm)		
Heavy Duty An	gle Face Tips				
LT339BC		.09" (2.3mm)	.77" (19.6mm)		
LT340BC		.12" (3.0mm)	.77" (19.6mm)		
LT341BC		.16" (4.0mm)	.77" (19.6mm)		
Heavy Duty SM	D Knife Tip				
LT570BC		.17" (4.3mm)	.68" (17.3mm)		
Heavy Duty Jur	nbo Spade & Angle Tips		A T		
LT151B		.06" (1.5mm)	1.13" (28.7mm)		
LT152B		.32" (8.1mm)	.89" (22.6mm)		
LT155B		.33" (8.4mm)	.97" (24.6mm)		

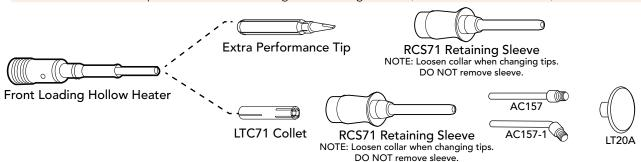






Front Loading Hollow Heater Soldering Tools and Stations

Part No.	Description
971	Constant Temperature Soldering Tool (includes all 230V models)
971DX-230	Deluxe High Performance Soldering Station (includes all 230V models)
2020	Microprocessor Controlled Digital Soldering Station (includes all 230V models)




Heavy Duty Non-P	lated Copper Leather Smoothing	Tip	
Part No.	Tip Image	Diameter	Length
LT20A		.79" (20mm)	N/A
Extra Performance	Spade Tips		F B → V
Part No.	Tip Image	Width A	Length B
XP371		.03" (.80mm)	.61" (15.5mm)
XP375		.06" (1.5mm)	.61" (15.5mm)
XP376		.12" (3.0mm)	.61" (21.2mm)
XP395		.09" (2.3mm)	.84" (21.2mm)
XP441		.20" (5.0mm)	.59" (15.0mm)
XP444		.04" (1.0mm)	.87" (22.0mm)
Extra Performance	Conical Tips		
XP374		.04" (.9mm)	.61" (15.5mm)
XP429		.02" (.6mm)	.83" (21.0mm)
Extra Performance	Angle Face Tip		
XP399		.20 (5.0mm)	.45 (11.5mm)






	F	lol	low	He	ater	Sol	deri	ing	Tool	ls and	s k	Static	ns
--	---	-----	-----	----	------	-----	------	-----	------	--------	-----	--------	----

Part No.	Description
930	Soldering Station with CL1080 Soldering Tool and IP329 Base
935	Soldering Station with CL1080 Soldering Tool and PS536 Power Supply
951DX-230	Deluxe Soldering Station (includes all 230V models)
951SX	Soldering Station (includes all 230V models)
952DX-230	Dual Deluxe Soldering Station (includes all 230V models)
952SX	Dual Soldering Station (includes all 230V models)
CL1080	Temperature Controlled Soldering Tool
CL1180	Temperature Controlled Soldering Tool
CL1280I	Temperature Controlled Soldering Tool
CL1580I	Temperature Controlled Soldering Tool











Hollow Heater

CTA02 Tip Adapter

CTS71 Retaining Sleeve

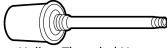
AC735 Heat Insert Accumulator

CROWN Tip

Hollow Threaded Heater Soldering Tools and Stations

Part No. **Description**

CL1481 LONER Constant Temperature Soldering Tool



Hollow Threaded Heater



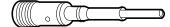
AC735 Heat Insert Accumulator



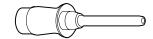
CROWN Tip

Hollow Threaded Heater Soldering Tools and Stations

Part No.	Description
971	LONER Deluxe High Performance Soldering Station (includes all 230V models)
971DX-230	LONER Deluxe High Performance Soldering Station (includes all 230V models)
2020	LONER Microprocessor Controlled Digital Soldering Station (includes all 230V models)











Front Loading Hollow Heater

LTC71 Adapter

RCS71 **Retaining Sleeve**

CTA03 Heat Insert Accumulator

CROWN Tip

NOTE: Loosen collar when changing tips. DO NOT remove sleeve.









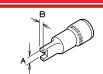








CROWN_® Series Contact Surface Mount Tips



Part No.	Package	Tip Image	Width A	Length B
CT12	SOT-23		.07" (1.8mm)	.10" (2.5mm)
CT21	805		.09" (2.3mm)	.06" (1.5mm)
CT25	SOT-89		.10" (2.5mm)	.21" (5.3mm)
CT31	1206, 1210		.14" (3.5mm)	.07" (1.8mm)
CT42	1808, 1812		.19" (4.8mm)	09" (2.3mm)
CT52	N/A		.20" (5.1mm)	.10" (2.5mm)
CT53	N/A		.23" (5.8mm)	.14" (3.5mm)
-				\sim

CROWN® Tunnel SMD Tips

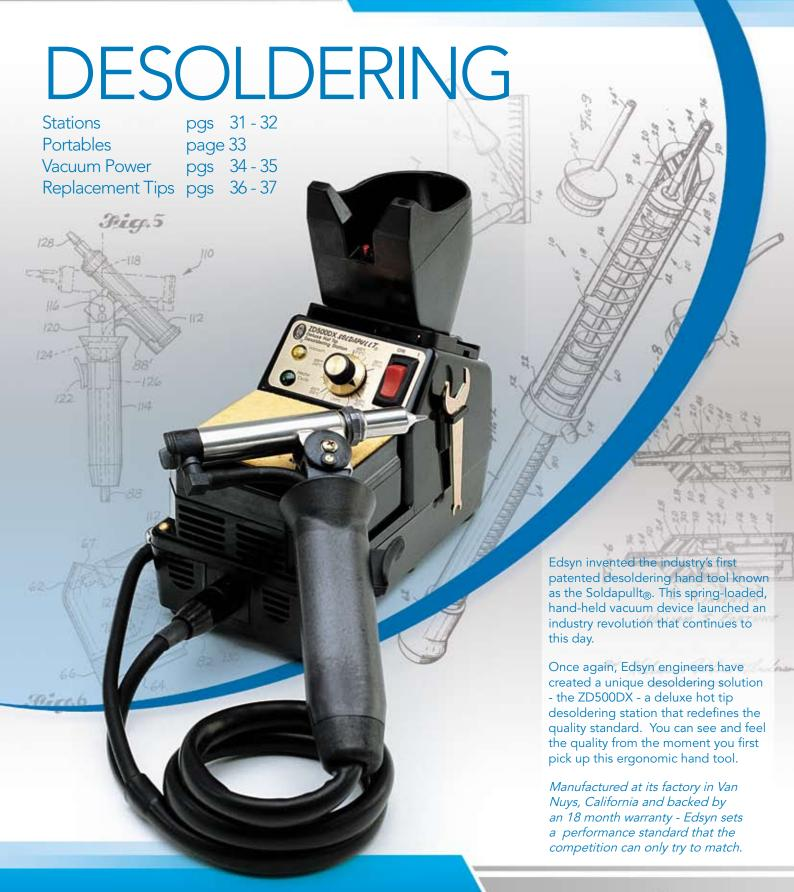


		E		
CT110	SOIC-18	.38" (9.5mm)	.40" (10.2mm)	
CT113	SOIC-20	.38" (9.5mm)	.52" (13.2mm)	
CT116	SOIC-24	.38" (9.5mm)	.62" (15.7mm)	
CT118	SOIC-28	.38" (9.5mm)	.72" (18.2mm)	
CT227	N/A	.44" (11.1mm)	1.13" (28.7mm)	
CT504	SOIC-8	.20" (5.1mm)	.18" (4.5mm)	
CT509	N/A	.20" (5.1mm)	.34" (8.6mm)	
CT510	SOIC-14, 16	.20" (5.1mm)	.41" (10.4mm)	
CT711	SOMC-16	.27" (6.9mm)	.45" (11.4mm)	
CT919	SOJ-28	.34" (8.6mm)	.74" (18.8mm)	

CROWN_® Quad SMD Tips



_			
CT0808	N/A	.31" (7.9mm)	.31" (7.9mm)
CT0814	PLCC-18	.34" (8.6mm)	.54" (13.6mm)
CT1010	PLCC-20	.40" (10.2mm)	.40" (10.2mm)
CT1313	PLCC-28	.50" (12.7mm)	.50" (12.7mm)
CT1315	PLCC-32	.50" (12.7mm)	.60" (15.2mm)
CT1515	TQFP-100	.60" (15.2mm)	.60" (15.2mm)
CT1616	44-QFP	.64" (16.3mm)	.64" (16.3mm)
CT1723	64/80-QFP	.68" (17.3mm)	.92" (23.2mm)
CT1818	PLCC-44	.70" (17.8mm)	.70" (17.8mm)
CT2020	PLCC-52	.81" (20.6mm)	.81" (20.6mm)
CT2626	PLCC-68	1.00" (25.4mm)	1.00" (25.4mm)
CT3131	PLCC-84	1.20" (30.5mm)	1.20" (30.5mm)
CT3434	N/A	1.30" (33.5mm)	1.30" (33.5mm)



SOLDAPULLT_® Hot Tip Desoldering Station



ZD500DX



Features

- A self-contained and high performance vacuum desoldering station ideal for heavy duty applications that require maximum heat transfer
- Powerful 70W high output PTC heating element makes heavy multi-layer boards easy to desolder
- Adjustable and ergonomic hand tool design offers four comfortable working angles
- Easy to maintain and calibrate with external calibration feature
- 18 month warranty & ESD safe

Contents

ZD500DX	Self-Contained deluxe hot tip desoldering station includes HT500-2 hand tool with ZD13 tip
SH232	Sponge holder with RS199 cleaning sponge
Accessory Kit	
M/T/22	T'

, ,,,,,,,,,,,,,,,,,,,,,,,,,,,,,,,,,,,,,	
WT623	Tip wrench, dual open end, 1/4" & 3/4"
WT619	Tip wrench, for retaining sleeve
WP556	WIGAPRY _® mini screwdriver and calibration aid tool
CS468	Tip cleaning shaft for desoldering tips
CS468-1	Tip cleaning shaft for small desoldering tips
AN112	Anti-Seize compound
OL111	O-Ring lube
MS229	1 pc. mica sheet for HT500-2
AF629	1 pc. felt filter for AF110
AF625	1 pc. felt filter for HT500
AF040	1 pc. foam filter for AF110

Models & Specifications	ZD500DX	ZD500DX-230	ZD500DX-230B	ZD500DX-230I	
Power Requirements	120V, 60Hz	230V, 50Hz	230V, 50Hz	230V, 50Hz	
Power Rating	95W - 200W	95W - 200W	95W - 200W	95W - 200W	
Heater Rating	24V, 70W	24V, 70W	24V, 70W	24V, 70W	
Plug	USA Standard	European	British	USA Standard	
		CE	CE	CE CE	
Weight		61	bs (2.7 kg)		
Overall Dimension	5.0)"W x 8.5"H x 9.0"D	(127 mm x 216 mm x 2	29 mm)	
Temperature Range		400°F-800°	°F (205°C - 427°C)		
Temperature Regulation	±6°F (±3°C)				
Tip-to-Ground Voltage Leakage/Resistance		< 2m	V / < 2 ohms		













SOLDAPULLT_® Hot Tip Desoldering Station

ZD505V



Features

- Outstanding performance and cost-efficient station ideal for heavy duty applications that require maximum heat transfer (requires shop air 60-90 psi)
- Powerful 70W high output PTC element makes heavy multi-layer boards easy to desolder
- Adjustable and ergonomic hand tool design provides comfortable working angles
- Easy to maintain and calibrate with external calibration feature
- 18 month warranty & ESD safe

Contents

ZD505V	Shop air powered hot tip desoldering station includes PM100 vacuum generator and HT500 hand tool with ZD13 tip
SH230	Sponge holder includes RS199 cleaning sponge
Accessory Kit	
VA CT / 000	T:

Tip wrench, dual open end, 1/4" & 3/4" WT623 WT619 Tip wrench, for retaining sleeve WP556 WIGAPRY® mini screwdriver and calibration aid tool CS468 Tip cleaning shaft for desoldering tips CS468-1 Tip cleaning shaft for small desoldering tips AN112 Anti-Seize compound OL111 O-Ring lube MS229 1 pc. mica sheet for HT500 1 pc. felt filter for AF110 AF629 1 pc. felt filter for HT500 AF625 AF040 1 pc. foam filter for AF110

Models & Specifications	ZD505V	ZD505V-230	ZD505V-230B	ZD505V-H9-230B	
Power Requirements	120V, 60Hz	230V, 50Hz	230V, 50Hz	230V, 50Hz	
Power Rating	20W - 150W	20W - 150W	20W - 150W	20W - 150W	
Heater Rating	24V, 70W	24V, 70W	24V, 70W	24V, 70W	
Plug	USA Standard	European	British	British Unit calibrated to 900°F	
Weight		4.	1 lbs (1.8 kg)		
Overall Dimension	5.0)"W x 9.5"H x 9.0"[O (127 mm x 241 mr	m x 229 mm)	
Temperature Range	Range 400°F-800°F (205°C - 427°C)				
Temperature Regulation	±6°F (±3°C)				
Tip-to-Ground Voltage Leakage/Resistance					



SOLDAPULLT® Portable Desoldering Tools





DS017

Length: 13" (330mm) Wt: 3.5oz (99g)

"The Original" Deluxe SOLDAPULLT®

- Designed for heavy duty, high volume applications
- Easy one-hand loading and operation
- Integral cleaning shaft self-cleans no-stick PTFE tip



SILVERSTAT® SOLDAPULLT®

- The "Rolls Royce" of static safe desoldering hand tools
- Identical in size and performance to the DS017
- Engineered with conductive plating
- Especially designed for desoldering of static safe components



DS017LS

Static Safe Deluxe SOLDAPULLT® Same as DS017 but molded from conductive plastic



PT109

Length: 12" (304mm) Wt: 2.5oz (71g)

SOLDAPULLT_®III

- Smooth acting, light weight spring loaded tool
- Similar to the DS017 but with petite barrel for smaller hands
- Locking retractable shaft guide for portability and compact storage
- Integral cleaning shaft self-cleans no-stick PTFE tip



PT409

Length: 12" (304mm) Wt: 2.5oz (71g)

Static Safe SOLDAPULLT® III

• Same as PT109 but molded from conductive plastic



Length: 12" (304mm) Wt: 2.5oz (71g)

Micro Tip SOLDAPULLT® III

- Micro tip version of PT109 for heavily populated circuit boards and
- Light weight petite barrel for smaller hands
- Locking retractable shaft guide for portability and compact storage
- Integral cleaning shaft self-cleans no-stick micro PTFE tip



US140

Length: 8.5" (216mm) Wt: 1.5oz (43g)

Universal SOLDAPULLT®

- Compact single-handed loading system
- Adjustable loading stroke to fit individual needs
- Loading and trigger release done with thumb

*See page 37 for a complete list of Replacement Tips and O-Rings



SS011

Length: 8"(203mm) Wt: 1.7oz (49a)

Static Safe SOLDAPULLT® Successor

- Static protection for sensitive devices
- Precision engineered metal barrel & static safe PTFE tip
- Simple single handed loading system



Length: 8"(203mm) Wt: 1.9oz (54g)

Micro Tip Static Safe SOLDAPULLT® Successor

- Micro tip version of SS011 for heavily populated boards and precision work
- Palm grip or finger touch trigger for easier handling
- Precision engineered metal barrel & static safe PTFE tip
- Simple single handed loading system



SS343

Length: 8.5" (216mm) Wt: 1.4oz (40g)

Static Safe Pico Tip Challenger SOLDAPULLT®

- New pointed pico tip for precision desoldering and high vacuum velocity for optimum performance
- Precision engineered metal barrel & static safe PTFE tip
- Simple single-handed loading system
- Static protection for sensitive devices



SS750LS

Length: 8.5"(216mm) Wt: 1.2oz (34g)

Economical Static Safe Challenger SOLDAPULLT®

- Compact static safe barrel
- Quick change tiplet for no hassle maintenance
- Simple single-handed loading system



SS350

Length: 9" (229mm) Wt: 1.4oz (40g)

Static Safe Challenger SOLDAPULLT®

- Outstanding quality for the professional or hobbyist
- Precision engineered metal barrel & static safe PTFE tip
- Simple single-handed loading system
- Adjustable loading stroke to reduce hand strain



US340

Length: 8.5" (216mm) Wt: 1.5oz (43g)

Static Safe Universal SOLDAPULLT®

- Same as US140 but molded from conductive material
- Compact single-handed loading system
- Adjustable loading stroke to fit individual needs
- Loading and trigger release done with thumb





Auto-Vac_® Power Head & Holders



DS117



Unique Features

and maintenance

Common Features

• DS117 is a heavy duty unit with a large clear plastic chamber to reduce clogging, hold more debris and visually determine when maintenance and cleaning is required. Power piston in holder cleans the tip whenever Auto- Vac_® trigger is depressed

• All models feature a self-cleaning automatic vacuum desoldering system that runs on continuous suction when trigger is pressed (requires external vacuum source - see VP171 or

• Convenient Auto- Vac_® trigger on hand piece for quick action precise vacuum control • Ideal for heavy duty work, large wiring, terminals, IC's and connectors

VS171A on next page for options)

• Handle pulls off easily for easy cleaning

- DS317 is a heavy duty unit especially designed with static-safe conductive plating for static sensitive components
- DS517 is precision engineered metal barrel with static safe PTFE tip and has a slim aluminum anodized barrel for smaller hands



DS317



Contents

••••••	
DS117	
PH177	Power Head with SRT12 Standard Tip
PH178	Power Head Holder
OA193	O-Ring Set of 5 (for PH177 & PH178)
DS317	
PH246	Power Head with LS197 Standard Tip
PH184	Power Head Holder
OA195	O-Ring Set of 3 (for PH177 & PH246)
DS517	
PH358	Power Head with LS561 Micro Tip
PH247	Power Head Holder
OA197	O-Ring Set of 3



ATMOSCOPE® Vacuum Generators





Common Features

- No electrical hookup required
- Self regulating
- Stored vacuum provides instant vacuum response
- ESD-safe construction
- Requires clean and dry shop air: 60 90 psi/4.1 6.2 bar
- Quiet vacuum: 15 22 in. Hg/381- 559 mm
- Automatic shut-off mechanism

Unique Features

- VP171 has a large vacuum tank to support six separate desoldering applications
- VS171A has a vacuum tank to support one desoldering application

٧

Typical set up for the VP171 ATMOSCOPE \circ vacuum generator with DS317 (can connect up to six desoldering tools)

VS171A

Models & Specifications	VP171	VS171A	
Dimensions	10" x 6.2" x 7.6"	8.3" x 4.1" x 6.8"	
Weight	2.9 lb (1.3 kg)	1.4 b (.63 kg)	



SOLDAPULLT_® Desoldering Hot Tips and Set up



Heater Desoldering Tools and Stations

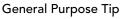
Part No. Description

ZD500DX SOLDAPULLT_® Self-Contained Hot Tip Desoldering Station (includes all 230V models)

ZD505V SOLDAPULLT_® Hot Tip Desoldering Station (includes all 230V models)

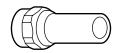


HT500 Heater





Funnel Tip



RS383 Retaining Sleeve

Iron-Plated General Purpose Tips			A — A — A — A — A — A — A — A — A — A —	
Part No.	Tip Image	Width A	Length B	
ZD12		.03" (0.8mm)	.50" (12.7mm)	
ZD13		.04" (1.0mm)	.50" (12.7mm)	
ZD14		.06" (1.5mm)	.50" (12.7mm)	
ZD18		.07" (1.8mm)	.50" (12.7mm)	
ZD19		.12" (3.0mm)	.50" (12.7mm)	
Iron-Plated Funne	Tips			
ZD107		.02" (10.5mm)	.48" (12.2mm)	
ZD111		.03" (0.8mm)	1.22" (31.0mm)	
ZD112		.03" (0.8mm)	.48" (12.2mm)	
ZD113		.04" (1.0mm)	.48" (12.2mm)	
ZD115		.07" (1.8mm)	1.22" (31.0mm)	
ZD118		.07" (1.8mm)	.48" (12.2mm)	



SOLDAPULLT_® Portable Desoldering Tips & O-Rings



Portable Repl	acement Tips a	nd O-Rings			
Soldapullt _® Part No.	Tip Part No.	Tip Image	i.d.	L	Replacement O-Ring Part No.
AS196	LS197		.136" (3.4mm)	.53" (13.5mm)	ODS31
DS017	SRT12		.136" (3.4mm)	.53" (13.5mm)	ODS31
DS017LS	LS197		.136" (3.4mm)	.53" (13.5mm)	ODS31
DS117	SRT12		.136" (3.4mm)	.53" (13.5mm)	OA193 & ODS31
DS317	LS197		.136" (3.4mm)	.53" (13.5mm)	OA195 & ODS31
DS517	LS561		.098" (2.5mm)	.53" (13.5 mm)	OA197
PT109	SRT12		.136" (3.4mm)	.53" (13.5mm)	OSB32
PT209	MRT16		.098" (2.5mm)	.53" (13.5mm)	OSB32
PT409	LS197		.136" (3.4mm)	.53" (13.5mm)	OSB32
SS011	LS363A		.136" (3.4mm)	.53" (13.5mm)	OS130
SS102	LS364A		.098" (2.5mm)	.53" (13.5mm)	OS130
SS343	LS915		.070" (1.8mm)	.53" (13.5mm)	OS130
SS350	LS363		.136" (3.4mm)	.53" (13.5mm)	OS130
SS750LS	LS751		.107" (2.7mm)	.50" (12.7mm)	OS130
US140	SRT12		.136" (3.4mm)	.53" (13.5mm)	ODS31
US340	LS197		.136" (3.4mm)	.53" (13.5mm)	ODS31

Maintenance Tip: Use OL111 O-Ring lube for lubrication and longer tool life







971HA



Features

- Versatile and outstanding performance using hot air or contact rework techniques from one handle (requires shop air or nitrogen, 20-80 psi)
- Adjustable airflow and automatic shut-off valve when hand piece is placed in holder
- Easy to maintain and calibrate with external calibration feature
- Uses a wide variety of nozzle sizes
- ESD Safe
- 18 month warranty

Contents

971HA	SMT hot air station includes LT428 tip
PD533	Tool pod
PR570	Flow regulator and meter
SH230	Sponge holder includes RS199 cleaning sponge, RS243 leveling pad, LN230 sponge liner

Accessory Kit

WT620	Tip wrench, 1/4" socket
WT624	Tip wrench, dual open end, 1/4" & 5/16"
ST706	SMD tool to lift off SMD's
RB641	Shim blade replacement
WS630	SMD pull wire with low static spool
AN112	Anti-Seize compound
WP556	WIGAPRY _® mini screwdriver and calibration aid tool

Models & Specifications	971HA	971DH-230	971HA-230I	971DH-230B
Power Requirements	120V, 60Hz	230V, 50Hz	230V, 50Hz	230V, 50Hz
Power Rating	15W - 220W	18W - 160W	125W	18W - 160W
Heater Rating	120V, 95W	24V, 53W	230V, 95W	24V, 53W
Plug	USA Standard	European (€	USA Standard	British
Weight	3.3 lbs (1.5 kg)	5.5 lbs (2.5 kg)	3.3 lbs (1.5 kg)	5.5 lbs (1.5 kg)
Overall Dimension	4.1"W x 9.7"H x 10"D (104 mm x 246 mm x 254 mm)			
Temperature Range	400°F - 800°F (205°C - 427°C)			
Temperature Regulation	±6°F (±3°C)			
Tip-to-Ground Voltage Leakage/Resistance	< 2mV / < 2 ohms			















LONER® ATMOSCOPE® SMT Station





Features

- Self-contained hot air station with a built-in air source specifically designed to navigate densely populated areas with pinpoint accuracy
- Provides precise application of hot air for components with up to 84 pins (208 QFP)
- Adjustable airflow
- Uses a wide variety of nozzle sizes and expands to include optional soldering iron
- ESD safe
- 18 month warranty

Contents

1036	Self-Contained SMT hot air station with FA069 hot air handle with LT428 tip
PD525	Tool pod
SH230	Sponge holder includes RS199 cleaning sponge, RS243 leveling pad, LN230 sponge liner

Accessory Kit

WT620	Tip wrench, 1/4" socket
WT624	Tip wrench, dual open end, 1/4" & 5/16"
ST706	SMD tool to lift off SMD's
RB641	Shim blade replacement
WS630	SMD pull wire with low static spool
AN112	Anti-Seize compound

Models & Specifications	1036	1036-230B	
Power Requirements	120V, 60Hz	230V, 50Hz	
Power Rating	150W	125W	
Heater Rating	120V, 95W	230V, 95W	
Plug	USA Standard	British	
Weight	4.3 lbs	s (1.9 kg)	
Overall Dimension	5.2"W x 8.5"H x 10"D (132 mm x 216 mm x 254 mm)		
Temperature Range	400°F-800°F (205°C - 427°C)		
Temperature Regulation	±6°F (±3°C)		
Tip-to-Ground Voltage & Leakage/Resistance	< 2mV / < 2 ohms		













LONER® ATMOSCOPE® SMT Deluxe Station



1036DX



Features

- A deluxe self-contained hot air station with versatility to adjust to either hot air or contact soldering from the same handle
- Use to rework Gullwings, J-Leads, PLCC's and small outline components
- Small hand tool is light and easy to use
- Uses a wide variety of nozzle sizes and general purpose soldering tips
- Small vacuum pick up tool included
- ESD safe
- 18 month warranty

Contents

1036DX	Self-Contained Deluxe SMT hot air station with LU26 hot air tip and LT375 soldering tip
PD533	Tool pod for hot air tool
LP250	Pick-Up tool for SMD components
PD532	Tool holder for pick-up tool
SH230	Sponge holder includes RS199 cleaning sponge, RS243 leveling pad, LN230 sponge liner

Accessory Kit

WT620	Tip wrench, 1/4" socket
WT623	Tip wrench, dual open end, 1/4" & 3/4"
WT624	Tip wrench, dual open end, 1/4" & 5/16"
ST800	SMD helper (includes RB642 shim blade and WS630 pull wire)
WP556	WIGAPRY _® mini screwdriver and calibration aid tool

Models & Specifications	1036DX	1036DX-230B	1036DX/B-230
Power Requirements	120V, 60Hz	230V, 50Hz	230V, 50Hz
Power Rating	85W - 230W	125W	18W - 160W
Heater Rating	24V, 53W	230V, 95W	24V, 53W
Plug	USA Standard	British	European
Weight	5.0 lbs (2.3 kg)	6.5 lbs (2.9 kg)	4.3 lbs (1.9 kg)
Overall Dimension	5.2"W x 8.5"H	x 10"D (104 mm x 2	16 mm x 254 mm)
Temperature Range	400	°F - 800°F (205°C - 4	27°C)
Temperature Regulation		±6°F (±3°C)	
Tip-to-Ground Voltage & Leakage/Resistar	nce	< 2mV / < 2 ohms	













📝 🞾 🚂 🔀 🚱 www.edsyn.com



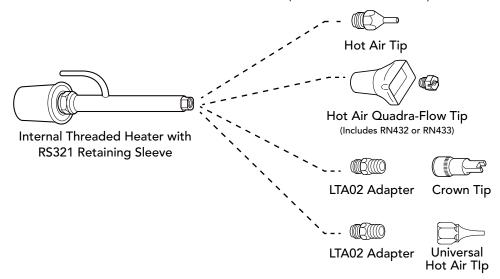
SMT Hot Air Tool Tip Set ups

Internal Threaded Heater Hot Air Tools and Stations

Part No. Description

971HA SMT Hot Air Station

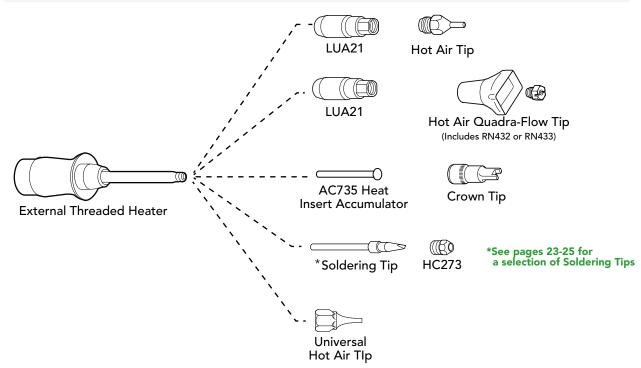
1036 Self-Contained SMT Hot Air Station (with FAO69 Hot Air Tool)



Internal Threaded Heater Hot Air Tools and Stations

Part No. Description

1036DX Self-Contained SMT Deluxe Hot Air Station



www.edsyn.com





Single Nozzle Tips				A7 B -
Part No.	Tip Image		Hole Dia. A	Length B
LT427			.02" (0.5mm)	.38" (95mm)
LT428			.06" (1.5mm)	.25" (6.4mm)
LT432			.04" (1.0mm)	.06" (1.5mm)
LT514			.10" (2.5mm)	.25" (6.4mm)
Fan Tips			F B	Gasp I w D
Part No.	Tip Image	Gap	Width W	Length B
LT426		.02" (0.5mm)	.30" (7.6mm)	.17" (4.3mm)
LT434		.02" (0.5mm)	.46" (11.7mm)	.23" (5.8mm)
LT435		.02" (0.5mm)	.59" (15.0mm)	.35" (8.9mm)
LT436		.02" (0.5mm)	.65" (16.5mm)	.43" (10.9mm)
Dual Flow Tips			<u>← B</u>	
Part No.	Tip Image	Hole Dia. A	Width W	Length B
LT526		.03" (0.8mm)	.12" (3.0mm)	.30" (7.6mm)
LT534		.05" (1.3mm)	.20" (5.1mm)	.46" (11.7mm)
LT535		.05" (1.3mm)	.28" (7.1mm)	.59" (15.0mm)
LT536		.05" (1.3mm)	.35" (8.9.mm)	.65" (16.5mm)
LT537		.05" (1.3mm)	.44" (11.2mm)	.80" (20.4mm)
Curl/Bent Tips Part No.	Tip Image		Hole Dia.	Nozzle Length
LT510			.02" (0.5mm)	.65" (16.5mm)
LT511			.06" (1.5mm)	.65" (16.5mm)
LT512			.07" (1.8mm)	.90" (22.9mm)
LT513			.10" (2.5mm)	.90" (22.9mm)
LT571			.04" (1.0mm)	1.10" (27.9mm)
LT572			.04" (1.0mm)	MAX. GAP WIDTH 1.25" (31.8mm)





SMT Hot Air Tips

Universal Hot Air Tips			A7
Part No.		Tip Image	Hole Dia A Length B
LU25			.03" (6.4mm) .25" (6.4mm)
LU26			.04" (6.4mm) .25" (6.4mm)
LU27			.06" (6.4mm) .25" (6.4mm)
LU28			.09" (6.4mm) .25" (6.4mm)
LU29			.05" (7.5mm) .29" (7.5mm)
LU30			.05" (17.8mm) .70" (17.8mm)
LU571			.04" (27.9mm) 1.10" (27.9mm)
LU572			MAX. GAP .04" (1.0mm) WIDTH 1.25" (31.8mm)
SMD Quadra Fl	ow Hot Air Tips		Q B
Part No.	Package	Tip Image	Width A Length B
LT447	SO-8		.16" (4.0mm) .20" (5.1mm)
LT448	SO-14		.21" (5.3mm) .35" (8.9mm)
LT449	SO-16		.26" (6.6mm) .41" (10.4mm)
LT450	SO-16L		.42" (10.7mm) .43" (10.9mm)
LT451	SO-18L		.44" (11.2mm) .48" (12.2mm)
LT452	SO-20L		.38" (9.5.mm) .52" (13.2mm)
LT454	SO-28L		.43" (10.9mm) .73" (18.6mm)
LT455	PLCC-20		.40" (10.2mm) .40" (10.2mm)
LT456	PLCC-28		.50" (12.7mm) .50" (12.7mm)
LT458	PLCC-44 LCCC-44		.70" (17.8mm) .70" (17.8mm)

www.edsyn.com 🔎 🛭 🖟 🖟 🚱















SMD Quadra F	low Hot Air Tips			
Part No.	Package	Tip Image	Width A	Length B
LT459	PLCC-52 QFP-100		.80" (20.3mm)	.80" (20.3mm)
LT459-1			.80" (20.3mm)	.80" (20.3mm)
LT460	PLCC-68		1.0" (25.4mm)	1.0" (25.4mm)
LT462	PLCC-18		.34" (8.6mm)	.55" (14.0mm)
LT463	QFP-44		.60" (15.2mm)	.60" (15.2mm)
LT468	QFP-100		.66" (16.8mm)	.90" (22.9mm)
LT477			.75" (19mm)	1.0" (25.4mm)
LT478	LCCC-18R		.32" (8.1mm)	.45" (11.4mm)
LT482	LCCC-32R		.47" (11.9mm)	.58" (14.7mm)
LT484	SOJ-20		.40" (10.2mm)	.79" (20.1mm)
LT485			.52" (13.2mm)	.64" (16.3mm)
LT486	PLCC-28R		.40" (10.2mm)	.60" (15.2mm)
LT488	LCCC-84 QFP-144		1.17" (29.7mm)	1.17" (29.7mm)
LT493	SOJ-32		.48" (12.2mm)	.85" (21.6mm)
LT494	SOJ-40		.45" (11.4mm)	1.05" (26.7mm)
LT1629 LT1824 LT2228	SOP-44 QFP-100		.63" (16.0mm) .70" (17.8mm) .85" (21.6mm)	1.14" (29.0mm) .94" (23.9mm) 1.1" (27.9mm)













🎤 🛭 🖟 🖟 🐼 👁 www.edsyn.com



SMT Crown_® **Tips**



CROWN _® Series Contact Surface Mount Tips			A		
Part No.	Package	Tip Image	Width A	Length B	
CT12	SOT-23		.07" (1.8mm)	.10" (2.5mm)	
CT21	805		.09" (2.3mm)	.06" (1.5mm)	
CT25	SOT-89		.10" (2.5mm)	.21" (5.3mm)	
CT31	1206, 1210		.14" (3.5mm)	.07" (1.8mm)	
CT42	1808, 1812		.19" (4.8mm)	.09" (2.3mm)	
CT52	N/A		.20" (5.1mm)	.10" (2.5mm)	
CT53	N/A		.23" (5.8mm)	.14" (3.5mm)	
CROWN _®	Tunnel SMD Tips		A		
CT110	SOIC-18		.38" (9.5mm)	.40" (10.2mm)	
CT113	SOIC-20		.38" (9.5mm)	.52" (13.2mm)	
CT116	SOIC-24		.38" (9.5mm)	.62" (15.7mm)	
CT118	SOIC-28		.38" (9.5mm)	.72" (18.2mm)	
CT227	N/A		.45" (11.4mm)	1.08" (27.5mm)	
CT504	SOIC-8		.20" (5.1mm)	.18" (4.5mm)	

www.edsyn.com 🔎 🛭 🗗 🗸 🗗 🚱











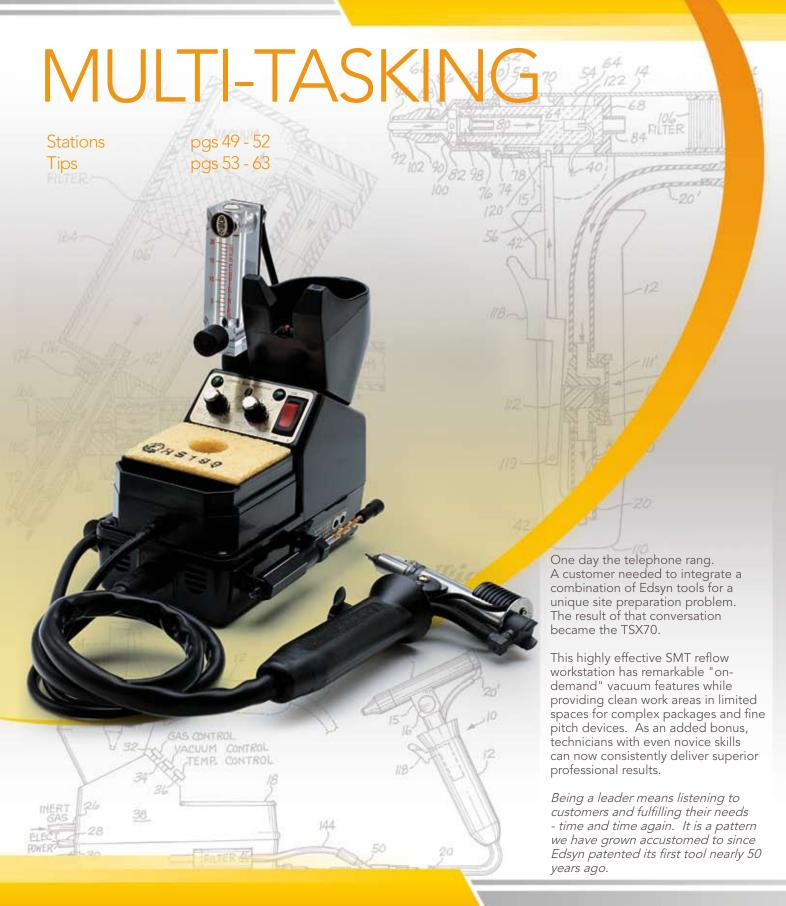






CROWN _®	Tunnel SMD Tips		A	
Part No.	Package	Tip Image	Width A	Length B
CT509	N/A		.20" (5.1mm)	.35" (8.9mm)
CT510	SOIC-14, 16		.20" (5.1mm)	.41" (10.4mm)
CT711	SOMC-16		.27" (6.9mm)	.45" (11.4mm)
CT919	SOJ-28		.34" (8.6mm)	.74" (18.9mm)
CROWN _®	Quad SMD Tips		1	B
CT0808	N/A		.31" (7.9mm)	.31" (7.9mm)
CT0814	PLCC-18		.34" (8.6mm)	.54" (13.6mm)
CT1010	PLCC-20		.40" (10.2mm)	.40" (10.2mm)
CT1313	PLCC-28		.50" (12.7mm)	.50" (12.7mm)
CT1315	PLCC-32		.50" (12.7mm)	.60" (15.4mm)
CT1515	TQFP-100		.60" (15.2mm)	.60" (15.2mm)
CT1616	44-QFP		.64" (16.3mm)	.64" (16.3mm)
CT1723	64/80-QFP		.68" (17.3mm)	.92" (23.2mm)
CT1818	PLCC-44		.70" (17.8mm)	.70" (17.8mm)
CT2020	PLCC-52		.81" (20.6mm)	.81" (20.6mm)
CT2626	PLCC-68		1.0" (25.4mm)	1.0" (25.4mm)
CT3131	PLCC-84		1.20" (30.5mm)	1.20" (30.5mm)
CT3434	N/A		1.30" (33.5mm)	1.30" (33.5mm)





SOLDAVAC. SMT Reflow Vacuum Work Station





Features

- This ground-breaking technology introduces the most effective and innovative site preparation system for BGA's, PLCC's, QFP's and other fine pitch devices using hot air reflow and desoldering functions from one handpiece
- Nitrogen capable to reduce oxidation and bridging
- Dual controls for hot gas and tip temperatures to produce even heating of board
- Recommended and utilized by major manufacturers
- International models available
- ESD safe
- 18 month warranty

Contents

TSX70	SMT reflow vacuum workstation includes TSX70-1 hand piece with TSX713 tip
SH232	Sponge holder with RS199 cleaning sponge

Accessory Kit

WT623	Tip wrench, dual open end, 1/4" & 3/4"
WT624	Tip wrench, dual open end, 1/4" & 5/16"
WP556	WIGAPRY _® mini screwdriver and calibration aid tool
MS229	1 pc. mica sheet for HT500
AF629	1 pc. felt filter for AF110
AF625	1 pc. felt filter for HT500
AF624	1 pc. foam filter for AF110
CSX70	Maintenance tool with cleaning shaft
OL111	O-Ring lube for trigger housing in TSX70-1

Models & Specifications	TSX70	TSX70-230B	TSX70-230I	
Power Requirements	120V, 60Hz	230V, 50Hz	230V, 50Hz	
Power Rating	30W - 330W	39W - 330W	39W - 330W	
Heater Rating (hot air)	24V, 45W	24V, 45W	24V, 45W	
Heater Rating (desoldering)	24V, 70W	24V, 70W	24V, 70W	
Plug	USA Standard	British	USA Standard	
	(I)			
Weight	7.1 lbs (3.1 kg)	7.1 lbs (3.1 kg)	7.1 lbs (3.1 kg)	
Overall Dimension	5.8"W x 10"H x	8.8"D (147 mm x 254 r	mm x 224 mm)	
Temperature Range	400°	400°F - 800°F (205°C - 427°C)		
Temperature Regulation		±6°F (±3°C)		
Tip-to-Ground Voltage & Leakage/Resistance	< 2mV / < 2 ohms			













🎤 🔊 🔯 🔯 🚱 www.edsyn.com



LONER_® Multi-Tasking Station



Features

- Ultimate hot air and soldering rework center with dual accurate linear temperature controlled handpieces (requires shop air or nitrogen, 20 - 80 psi)
- Direct tip-to-heater configuration delivers more stable, accurate and reliable temperatures at the tip
- External calibration feature allows easy access for precision adjustments
- Innovative handle design makes tip change faster & easier
- Accepts a wide variety of tips and nozzles
- International models available
- ESD safe
- 18 month warranty

Contents

1072	Multi-tasking dual hot air and soldering station includes LT375 and LT428 tips
PD528	Tool pod for soldering tool
PD533	Tool pod for Hot air tool
SH230	Sponge holder includes RS199 cleaning sponge, RS243 leveling pad, LN230 sponge liner
PR570	Flow regulator and meter
Accessory Kit	

Accessory Kit

WP556	WIGAPRY _® mini screwdriver and calibration aid tool
WT620	Tip wrench, 1/4" socket
WT624	Tip wrench, dual open end, 1/4" & 5/16"
ST706	Tool to lift off SMD
RB641	SMD Shim blade replacement
WS630	SMD Pull wire replacement
AN112	Anti-Seize compound

Models & Specifications	1072	1072DX-230	1072DX-230B
Power Requirements	120V, 60Hz	230V, 50Hz	230V, 50Hz
Power Rating	30W - 440W	90W-215W	90W-215W
Heater Rating	120V, 95W	24V, 53W	24V, 53W
Plug	USA Standard	European	British
		CE CE	(6)
Weight	4.7 lbs (2.1 kg)	7.0 lbs (3.2 kg)	7.0 lbs (3.2 kg)
Overall Dimension	7.7"W x 9.9"H x 11.1"D (195 mm x 251 mm x 282 mm)		
Temperature Range	400°F-800°F (205°C - 427°C)		
Temperature Regulation	±6°F (±3°C)		
Tip-to-Ground Voltage & Leakage/Resistance	< 2mV / < 2 ohms		

www.edsyn.com













LONER® Multi-Tasking Rework Station





Features

- A simple, economical and easy soldering and desoldering rework center with dual independent temperature controlled handpieces (requires shop air, 60-90 psi)
- Delivers high performance in a small footprint
- External calibration feature allows easy access for precision adjustments
- Accepts a wide variety of tips
- International models available
- ESD safe
- 18 month warranty

Contents

ZD905V	Hot tip soldering and desoldering system includes:
- HT500	Hot tip desoldering hand tool with ZD13 tip
- LST11	Soldering tool with LT375 tip
Accessory Kit	
WT623	Tip wrench, dual open end, 1/4" & 3/4"

WT623	Tip wrench, dual open end, 1/4" & 3/4"
WT619	Tip wrench for removing retaining sleeve
CS468	Tip cleaning shaft for desoldering tips
CS468-1	Tip cleaning shaft for small desoldering tips
AN112	Anti-Seize compound
OL111	O-Ring lube
MS229	1 pc. mica sheet for HT500
AF629	1 pc. felt filter for AF110
AF625	1 pc. felt filter for HT500
AF040	1 pc. foam filter for AF110
WP556	WIGAPRY® mini screwdriver and calibration

Models & Specifications	ZD905V	ZD905V-230	ZD905V-230B
Power Requirements	120V, 60Hz	230V, 50Hz	230V, 50Hz
Power Rating	38W - 310W	38W - 310W	38W - 310W
Heater Rating (Hot tip desoldering hand tool)	24V, 70W	24V, 70W	24V, 70W
Heater Rating (Soldering tool)	24V, 53W	24V, 53W	24V, 53W
Plug	USA Standard	European	British
Weight	5.4 lbs (2.4 kg)	7.1 lbs (3.1 kg)	7.1 lbs (3.1 kg)
Overall Dimension	5.5"W x 9"H x 9	9.5"D (140 mm x 229	9 mm x 241 mm)
Temperature Range	400°F - 800°F (205°C - 427°C)		
Temperature Regulation	±6°F (±3°C)		
Tip-to-Ground Voltage & Leakage/Resistance	< 2mV / < 2 ohms		















aid tool



LONER_® Multi-Tasking Rework Station

ZD906



Features

- The ideal rework center for technicians needing soldering, desoldering and hot air capabilities in one small unit (shop air required for 2 air inputs, 60-90 psi)
- Powerful heating elements deliver high performance and are well suited for multi-layer boards and thick heat-sinks
- External calibration feature allows easy access for precision adjustments
- International models available
- ESD safe
- 18 month warranty

Contents

ZD906	Shop air powered rework system includes:
- HT500	Hot tip desoldering hand tool with ZD13 tip
- FA069	Hot air tool with LT428 tip
- LST11	Soldering tool with LT375 tip

Accessory Kit

WT623	Tip wrench, dual open end, 1/4" & 3/4"
WT619	Tip wrench for retaining sleeve
WP556	WIGAPRY _® mini screwdriver and calibration aid tool
WT620	Tip wrench, 1/4" socket
CS468	Tip cleaning shaft for desoldering tips
CS468-1	Tip cleaning shaft for small desoldering tips
AN122	Anti-Seize compound
OL111	O-Ring lube
MS229	1 pc. mica sheet for HT500
AF629	1 pc. felt filter for AF110
AF625	1 pc. felt filter for HT500
AF040	1 pc. foam filter for AF110

Models & Specifications	ZD906	ZD906-230	ZD906-230B	ZD906-230I
Power Requirements	120V, 60Hz	230V, 50/60Hz	230V, 50/60Hz	230V, 50/60Hz
Power Rating	38W - 380W	39W - 330W	39W - 330W	39W - 330W
Heater Rating (Hot tip desoldering hand tool)	24V, 70W	24V, 70W	24V, 70W	24V, 70W
Heater Rating (Soldering tool)	24V, 53W	24V, 53W	24V, 53W	24V, 53W
Heater Rating (SMD Hot air tool)	120V, 95W	230V, 95W	230V, 95W	230V, 95W
Plug	USA Standard	European	British	USA Standard
Weight	6.7 lbs (3 kg)	7.4 lbs (3.3 kg)	7.4 lbs (3.3 kg)	7.4 lbs (3.3 kg)
Overall Dimension	7.5"W x 9"H x 9.5"D (197 mm x 229 mm x 241 mm)			
Temperature Range	400°F - 800°F (205°C - 427°C)			
Temperature Regulation	±6°F (±3°C)			
Tip-to-Ground Voltage Leakage/Resistance	< 2mV / < 2 ohms			

www.edsyn.com















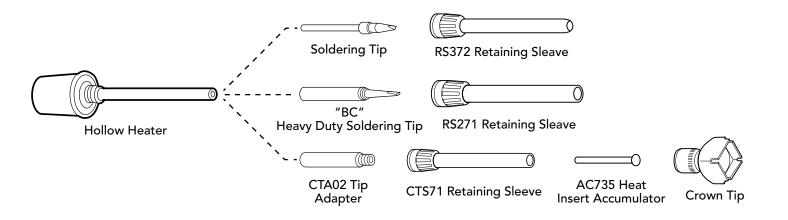
ZD906 Multi-Tasking Station Tip Set ups

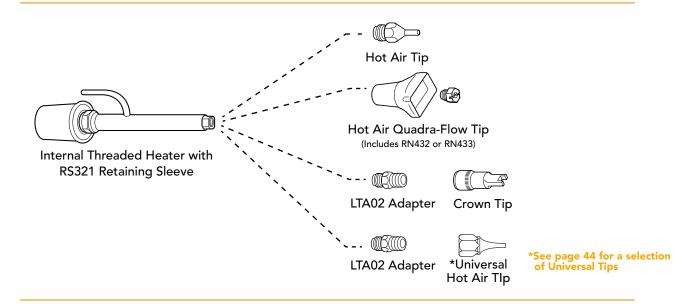


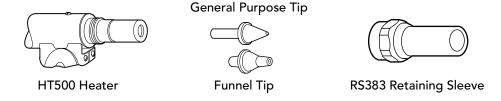
ZD906 Set Ups

ZD906

Shop Air Powered Rework Station



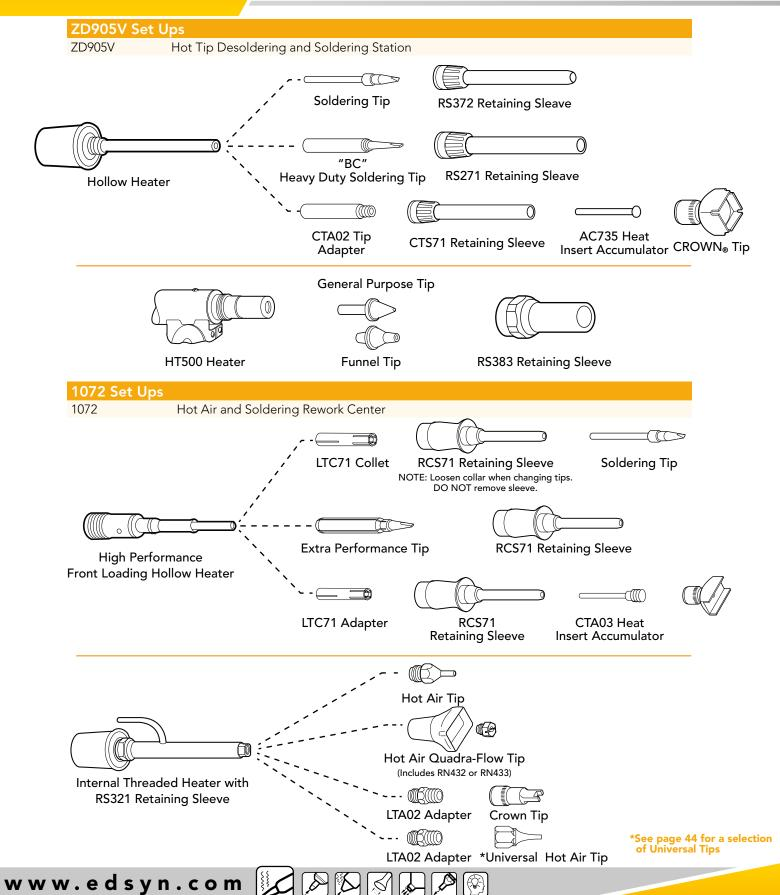






ZD905V & 1072 Multi-Tasking Station Tip Set ups







General Purpose Soldering Tips



General Purpose Sp	pade Tips		F B →
Part No.	Tip Image	Width A	Length B
LT375		.06" (1.5mm)	.48" (12.2mm)
LT376		.12" (3.0mm)	.48" (12.2mm)
LT394		.07" (1.8mm)	.93" (23.6mm)
LT395		.09" (2.3mm)	.74" (18.8mm)
LT431		.07" (1.8mm)	.74" (18.8mm)
LT444		.04" (1.0mm)	.78" (19.8mm)
General Purpose C	onical Tips		B → A
LT374		.03" (0.8mm)	.48" (12.2mm)
LT382		.02" (1.5mm)	.62" (15.8mm)
LT429		.02" (0.5mm)	.74" (18.8mm)
General Purpose A	ngled Conical Tip		B 30° A 3 K
LT429-1		.02" (0.5mm)	.74" (18.8mm)
High Temperature	Rated Spade Tips		B →
LT371LF		.03" (0.8mm)	.05" (14.0mm)
LT375LF		.06" (1.5mm)	.48" (12.2mm)
LT376LF		.12" (3.0mm)	.48" (12.2mm)
LT394LF		.07" (1.8mm)	.93" (23.6mm)
LT395LF		.09" (2.3mm)	.74" (18.8mm)
LT424LF		.06" (1.5mm)	.74" (18.8mm)
LT425LF		.05" (1.3mm)	.93" (23.6mm)





High Temperature Rated Soldering Tips



Part No.	Tip Image	Width A	Length B
LT431LF		.07" (1.8mm)	.74" (18.8mm)
LT444LF		.04" (1.0mm)	.78" (9.8mm)
High Temperature I	Rated Conical Tips		B →
LT374LF		.03" (0.8mm)	.48" (12.2mm)
LT380LF		.02" (0.5mm)	.32" (8.1mm)
LT382LF		.02" (0.5mm)	.62" (15.8mm)
LT383LF		.02" (0.5mm)	.72" (18.3mm)
LT392LF		.01" (0.3mm)	1.13" (28.8mm)
LT429LF		.02" (0.5mm)	.74" (18.8mm)
LT439LF		.03" (0.8mm)	.50" (12.7mm)
LT446LF		.03" (0.8mm)	.48" (12.2mm)
LT603LF		.02" (0.5mm)	.69" (17.5mm)
High Temperature I	Rated Angle Face Tips		B →
LT298LF		.12" (3.1mm)	.59" (15.0mm)
LT299LF		.16" (4.0mm)	.59" (15.0mm)
LT373LF		.09" (2.3mm)	.59" (15.0mm)
LT387LF		.06" (1.5mm)	.48" (12.2mm)
LT393LF		.06" (1.5mm)	.94" (23.9mm)
LT398LF		.12" (3.0mm)	.59" (15.0mm)
LT399LF		.16" (4.0mm)	.59" (15.0mm)
LT430LF		.06" (1.5mm)	.74" (18.8mm)
LT433LF		.04" (1.2mm)	.69" (17.5mm)
LT443LF		.097" (2.5mm)	.69" (17.5mm)















Heavy Duty & High Temperature Rated Soldering Tips



High Temperature	Rated Angled Spade Tip		B → 3
Part No.	Tip Image	Width A	Length B
LT444-1LF		.04" (1.0mm)	.78" (9.8mm)
High Temperature	Rated Angled Conical Tips		
LT392-1LF		.01" (0.3mm)	1.13" (28.8mm)
LT439-1LF		.03" (0.8mm)	.50" (12.7mm)
LT602-1LF		.02" (0.5mm)	.44" (11.2mm)
High Temperature	Rated Mini Flow Rework Tips		<u>B</u> →
LT396LF		.13" (3.3mm)	.69" (17.5mm)
High Temperature	Rated Heavy Duty Spade Tips		K B → ↓ A
HS106BC		.18" (4.6mm)	.45" (11.4mm)
HS106BC-5		.058" x .297" notch .18" (4.6mm)	.45" (11.4mm)
LT336BC		.07" (1.8mm)	.74" (18.8mm)
LT337BC		.10" (2.5mm)	.74" (18.8mm)
LT338BC		.13" (3.3mm)	.74" (18.8mm)
LT441BC		.21" (5.3mm)	.94" (23.9mm)
Heavy Duty Angle	Face Tips		
LT339BC		.09" (2.3mm)	.77" (19.6mm)
LT340BC		.12" (3.0mm)	.77" (19.6mm)
LT341BC	Rated Heavy Duty SMD Knife Tip	.16" (4.0mm)	.77" (19.6mm)
LT570BC	Cated Fleavy Duty Sivil Kille Tip	.17" (4.3mm)	.68" (17.3mm)
Heavy Duty Jumb	o Spade & Angle Tips	□ B	A
LT151B		.06" (1.5mm)	.1.13" (28.7mm)
LT152B		.32" (8.1mm)	.89" (22.6mm)
LT155B		.33" (8.4mm)	.97" (24.6mm)





Soldering & Desoldering Tips



Extra Performance	Spade Tips		B→ A →
Part No.	Tip Image	Width A	Length B
XP371		.03" (.80mm)	.60" (15.2mm)
XP375		.06" (1.5mm)	.60" (15.2mm)
XP376		.12" (3.0mm)	.60" (15.2mm)
XP395		.09" (2.3mm)	.60" (15.2mm)
XP441		.22" (5.6mm)	.60" (15.2mm)
XP444		.04" (1mm)	.60" (15.2mm)
Extra Performance	Conical Tips		F B→ A →
XP374		.03" (.8mm)	.60" (15.2mm)
XP429		.02" (.5mm)	.77" (19.3mm)
Extra Performance	High Temperature Rated Angle Face T	ip	
XP399		.16 (4mm)	.60 (15.2mm)
High Temperature I	Rated Iron-Plated General Purpose Tips		A T
ZD12		.03" (0.8mm)	.50" (12.7mm)
ZD13		.04" (1.0mm)	.50" (12.7mm)
ZD14		.06" (1.5mm)	.50" (12.7mm)
ZD18		.07" (1.8mm)	.50" (12.7mm)
ZD19		.12" (3.0mm)	.50" (12.7mm)















ZD107 .02" (10.5mm) .48" (12.2 mm) ZD111 .03" (0.8mm) .12" (31. ZD112 .03" (0.8mm) .48" (12.2 mm) ZD113 .04" (1.0mm) .48" (12.2 mm) ZD115 .07" (1.8mm) .122" (31.2 mm) ZD118 .07" (1.8mm) .48" (12.2 mm) Single Nozzle Tips .07" (1.8mm) .48" (12.2 mm) Part No. Tip Image Hole Dia. A .12" (0.5mm) LT427 .02" (0.5mm) .06" (1.5mm) .2 LT432 .04" (1.0mm) .0 .2 LT514 .10" (2.5mm) .2 .2 Fan Tips .09" (0.5mm) .30" (7.6mm) .1 Part No. Tip Image .02" (0.5mm) .30" (7.6mm) .1 LT436 .02" (0.5mm) .50" (1.5mm) .65" (16.5mm) .4 Dual Flow Tips .02" (0.5mm) .65" (16.5mm) .30" (0.8mm) .12" (3.0mm) .30" (0.8mm) .12" (3.0mm) .30" (0.8mm) .12" (3.0mm) .30" (0.8mm) .12" (3.0mm) .30" (0.8mm) .30" (0.8mm) .30" (0.8mm) .30" (0.8mm) .30" (0.8mm) .30" (0.8mm)	-Plated Funnel Tips				
ZD111 .03" (0.8mm) 1.22" (31. ZD112 .03" (0.8mm) .48" (12.2 ZD113 .04" (1.0mm) .48" (12.2 ZD115 .07" (1.8mm) 1.22" (31r ZD118 .07" (1.8mm) .48" (12.2 Single Nozzle Tips .07" (1.8mm) .48" (12.2 Part No. Tip Image Hole Dia. A .02" (0.5mm) .02" (0.5mm) .02" (0.5mm) .04" (1.0mm) .0 LT432 .04" (1.0mm) .0 .0 .0 .0 .0 .0 .0 .0 .0 .0 .0 .0 .0 .0 .0 .0 .0 .0 .0 .0 .0 .0 .0 .0 .0 .0 .0 .0 .0 .0 .0 .0 .0 .0 .0 .0 .0 .0 .0 .0 .0 .0 .0 .0 .0 .0 .0 .0 .0 .0 .0 .0 .0 .0 .0 .0 .0 .0 .0 .0 .0 .0 .0 .0 .0	No.	Tip Image	Widt	h A	Length B
ZD112 ZD113 ZD115 ZD115 ZD118 ZD18 ZD118 ZD1	07		.02" (10.5mm)	.48"	(12.2mm)
ZD113 .04" (1.0mm) .48" (12.2 ZD115 .07" (1.8mm) .1.22" (31r ZD118 .07" (1.8mm) .48" (12.2 Single Nozzle Tips Part No.	1		.03" (0.8mm)	1.22	" (31.0mm)
ZD115 ZD118 .07" (1.8mm) .48" (12.2 Single Nozzle Tips Part No. LT427 .02" (0.5mm) .10" (2.5mm) .2 Fan Tips Part No. Tip Image LT434 .02" (0.5mm) .30" (7.6mm) .30" (7.6mm) .30" (7.6mm) .30" (7.6mm) .30" (1.5mm) .46" (11.7mm) .2 LT436 .02" (0.5mm) .59" (15.0mm) .40" (1.5mm) .59" (15.0mm) .50" (1.3mm) .20" (5.5mm) .40" (1.534 .05" (1.3mm) .20" (5.5mm) .30" (6.5mm) .40" (1.50mm) .40" (1.7mm) .50" (1.50mm) .40" (1.7mm) .50" (1.50mm) .50" (1.50mm) .65" (1.50mm) .50" (1.50mm)	2		.03" (0.8mm)	.48"	(12.2mm)
ZD118	3		.04" (1.0mm)	.48"	(12.2mm)
Part No. Tip Image	5		.07" (1.8mm)	1.22	" (31mm)
Part No. Tip Image Hole Dia. A LT427 LT428 .06" (1.5mm) .2 LT432 .04" (1.0mm) .6 LT514 .10" (2.5mm) .2 Fan Tips Part No. Tip Image Gap Width W LT426 .02" (0.5mm) .30" (7.6mm) .1 LT434 .02" (0.5mm) .46" (11.7mm) .2 LT435 .02" (0.5mm) .59" (15.0mm) .3 LT436 .02" (0.5mm) .65" (16.5mm) .4 Dual Flow Tips Part No. Tip Image Hole Dia. A Width W Len LT526 .03" (0.8mm) .12" (3.0mm) .30" LT534 .05" (1.3mm) .20" (5.1mm) .46" LT535 .05" (1.3mm) .28" (7.1mm) .59" LT536 .05" (1.3mm) .35" (8.9.mm) .65"	8		.07" (1.8mm)	.48"	(12.2mm)
LT427	le Nozzle Tips				A 7
LT428 LT432 LT514 Part No. LT426 LT434 LT435 LT435 LT436 Dual Flow Tips Tip Image Part No. Tip Image Cos" (0.5mm) Cos" (0.5mm) Cos" (0.5mm) Cos" (1.5mm)	: No.	Tip Image		Hole Dia. A	Length B
LT432 LT514 Part No. LT426 LT434 LT435 LT436 Dual Flow Tips Part No. Tip Image .02" (0.5mm) .30" (7.6mm) .11 .22 .02" (0.5mm) .46" (11.7mm) .23 .24" (0.5mm) .45" (16.5mm) .45" (16.5mm) .45" (1534 .05" (1.3mm) .20" (5.1mm) .30" .30" .30" .30" .30" .30" .30" .30" .30" .30" .30" .30" .30" .30" .30" .30" .30" .30" .30" .30" .30" .30" .30" .30" .30" .30" .30" .30" .30" .30" .30" .30" .30" .30" .30" .30" .30" .30" .30" .30" .30" .30" .30" .30" .30" .30" .30" .30" .30" .30" .30" .30" .30" .30" .30" .30" .30" .30" .30" .30" .30" .30" .30" .30" .30" .30" .30" .30" .30" .30" .30" .30" .30" .30" .30" .30" .30" .30" .30" .30" .30" .30" .30" .30" .30" .30" .30" .30" .30" .30" .30" .30" .30" .30" .30" .30" .30" .30" .30" .30" .30" .30" .30" .30" .30" .30" .30" .30" .30" .30" .30" .30" .30" .30" .30" .30" .30" .30" .30" .30" .30" .30" .30" .30" .30" .30" .30" .30" .30" .30" .30" .30" .30" .30" .30" .30" .30" .30" .30" .30" .30" .30" .30" .30" .30" .30" .30" .30" .30" .30" .30" .30" .30" .30" .30" .30" .30" .30" .30" .30" .30" .30" .30" .30" .30" .30" .30" .30" .30" .30" .30" .30" .30" .30" .30" .30" .30" .30" .30" .30" .30" .30" .30" .30" .30" .30" .30" .30" .30" .30" .30" .30" .30" .30" .30" .30" .30" .30" .30" .30" .30" .30" .30" .30" .30" .30" .30" .30" .30" .30" .30" .30" .30" .30" .30" .30" .30" .30" .30" .30" .30" .30" .30" .30" .30" .30" .30" .30" .30" .30" .30" .30" .30" .30" .30" .30" .30" .30" .30" .30" .30" .30" .30" .30" .30" .30" .30" .30" .30" .30" .30" .30" .30" .30" .30" .30" .30" .30" .30" .30" .30" .30" .30" .30" .30" .30" .30" .30" .30" .30" .30" .30" .30" .30" .30" .30" .30" .30" .30" .30" .30" .30" .30" .30" .30" .30" .30" .30" .30" .30" .30" .30" .30" .30" .30" .30" .30" .30" .30" .30" .30	7			.02" (0.5mm)	.38" (95mm)
LT514	3			.06" (1.5mm)	.25" (6.4mm
Part No. Tip Image Gap Width W LT426 .02" (0.5mm) .30" (7.6mm) .1 LT434 .02" (0.5mm) .46" (11.7mm) .2 LT435 .02" (0.5mm) .59" (15.0mm) .3 LT436 Dual Flow Tips Part No. Tip Image Hole Dia. A Width W Len LT526 .03" (0.8mm) .12" (3.0mm) .30" .05" (1.3mm) .20" (5.1mm) .46" LT535 .05" (1.3mm) .28" (7.1mm) .59" LT536	2			.04" (1.0mm)	.06" (1.5mm
Fan Tips Gap Width W I LT426 .02" (0.5mm) .30" (7.6mm) .1 LT434 .02" (0.5mm) .46" (11.7mm) .2 LT435 .02" (0.5mm) .59" (15.0mm) .3 LT436 .02" (0.5mm) .65" (16.5mm) .4 Dual Flow Tips Part No. Tip Image Hole Dia. A Width W Len LT526 .03" (0.8mm) .12" (3.0mm) .30" LT534 .05" (1.3mm) .20" (5.1mm) .46" LT535 .05" (1.3mm) .28" (7.1mm) .59" LT536 .05" (1.3mm) .35" (8.9.mm) .65"	4			.10" (2.5mm)	.25" (6.4mm
LT426 LT434 LT435 LT436 Dual Flow Tips Part No. LT526 LT534 LT535 Diagram (0.5mm) .30" (7.6mm) .11 Diagram (0.5mm) .46" (11.7mm) .2 Tip Image Hole Dia. A Width W Len Diagram (0.8mm) .12" (3.0mm) .30" LT534 LT535 Diagram (0.8mm) .20" (5.1mm) .46" LT535 Diagram (0.8mm) .20" (5.1mm) .46" Diagram (0.8mm) .20" (5.1mm) .46" Diagram (0.8mm) .30" Diagram (0.8m	Tips			<u> </u>	
LT434 LT435 LT436 Dual Flow Tips Part No. LT526 LT534 LT535 LT536 Dual Flow Tips Tip Image Hole Dia. A Width W Len LT526 Diameter (3.0mm) .30" (0.5mm) .46" (11.7mm) .2 A A A A A A A A A A A A A A A A A A A	No.	Tip Image	Gap	Width W	Length B
LT435 LT436 Dual Flow Tips Part No. Tip Image LT526 D3" (0.5mm) .59" (15.0mm) .4 Dial Flow Tips Tip Image D3" (0.8mm) .12" (3.0mm) .30" LT534 LT535 D5" (1.3mm) .20" (5.1mm) .59" .65" .05" (1.3mm) .28" (7.1mm) .59"	5		.02" (0.5mm)	.30" (7.6mm)	.17" (4.3mm
Dual Flow Tips	4		.02" (0.5mm)	.46" (11.7mm)	.23" (5.8mm
Part No. Tip Image Hole Dia. A Width W Len LT526 .03" (0.8mm) .12" (3.0mm) .30" LT534 .05" (1.3mm) .20" (5.1mm) .46" LT535 .05" (1.3mm) .28" (7.1mm) .59" LT536 .05" (1.3mm) .35" (8.9.mm) .65"	5		.02" (0.5mm)	.59" (15.0mm)	.35" (8.9mm)
Part No. Tip Image .03" (0.8mm) .12" (3.0mm) .30" LT534 .05" (1.3mm) .20" (5.1mm) .46" LT535 .05" (1.3mm) .28" (7.1mm) .59" LT536	5		.02" (0.5mm)	.65" (16.5mm)	.43" (10.9mm
LT526 .03" (0.8mm) .12" (3.0mm) .30" LT534 .05" (1.3mm) .20" (5.1mm) .46" LT535 .05" (1.3mm) .28" (7.1mm) .59" LT536	l Flow Tips			₩ B -	
LT534 .05" (1.3mm) .20" (5.1mm) .46" LT535 .05" (1.3mm) .28" (7.1mm) .59" LT536 .05" (1.3mm) .35" (8.9.mm) .65"	No.	Tip Image	Hole Dia. A	Width W	Length B
LT535 .05" (1.3mm) .28" (7.1mm) .59" LT536 .05" (1.3mm) .35" (8.9.mm) .65"	5		.03" (0.8mm)	.12" (3.0mm)	.30" (7.6mm)
LT536 .05" (1.3mm) .35" (8.9.mm) .65"	4		.05" (1.3mm)	.20" (5.1mm)	.46" (11.7mm)
	5		.05" (1.3mm)	.28" (7.1mm)	.59" (15.0mm)
LT537 .05" (1.3mm) .44" (11.2mm) .80"	5		.05" (1.3mm)	.35" (8.9.mm)	.65" (16.5mm)
	7		.05" (1.3mm)	.44" (11.2mm)	.80" (20.4mm)





SMT Hot Air Tips



Curl/Bent Tip	os			
Part No.	7	ip Image	Hole Dia.	Nozzle Length
LT510			.02" (0.5mm)	.65" (16.5mm)
LT511	0		.06" (1.5mm)	.65" (16.5mm)
LT512	0		.07" (1.8mm)	.90" (22.9mm)
LT513	(.10" (2.5mm)	.90" (22.9mm)
LT571		•	.04" (1.0mm)	1.10" (27.9mm)
LT572			.04" (1.0mm)	MAX. GAP WIDTH 1.25" (31.8mm)
Quadra Flow	Hot Air Tips		A	
Part No.	Package	Tip Image	Width A	Length B
LT447	SO-8		.16" (4.0mm)	.20" (5.1mm)
LT448 LT449	SO-14 SO-16		.21" (5.3mm) .26" (6.6mm)	.35" (8.9mm)
LT449 LT450	SO-16 SO-16L		.20 (0.0mm) .42" (10.7mm)	.41" (10.4mm) .43" (10.9mm)
LT451	SO-18L		.44" (11.2mm)	.48" (12.2mm)
LT452	SO-20L		.38" (9.5.mm)	.52" (13.2mm)
LT454	SO-28L		.43" (10.9mm)	.73" (18.6mm)
LT455	PLCC-20		.40" (10.2mm)	.40" (10.2mm)
LT456	PLCC-28		.50" (12.7mm)	.50" (12.7mm)
LT458	PLCC-44 LCCC-44		.70" (17.8mm)	.70" (17.8mm)
LT459	PLCC-52 QFP-100		.80" (20.3mm)	.80" (20.3mm)















Quadra Flow	Hot Air Tips	AB	
Part No.	Package	Tip Image	Width A Length B
LT459-1			.80" (20.3mm) .80" (20.3mm)
LT460	PLCC-68		1.0" (25.4mm) 1.0" (25.4mm)
LT462	PLCC-18		.34" (8.6mm) .55" (14.0mm)
LT463	QFP-44		.60" (15.2mm) .60" (15.2mm)
LT468	QFP-100		.66" (16.8mm) .90" (22.9mm)
LT477			.75" (19mm) 1.0" (25.4mm)
LT478	LCCC-18R		.32" (8.1mm) .45" (11.4mm)
LT482	LCCC-32R		.47" (11.9mm) .58" (14.7mm)
LT484	SOJ-20		.40" (10.2mm) .79" (20.1mm)
LT485			52" (13.2mm) .64" (16.3mm)
LT486	PLCC-28R	_	.40" (10.2mm) .60" (15.2mm)
LT488	LCCC-84 QFP-144		1.17" (29.7mm) 1.17" (29.7mm)
LT493	SOJ-32		.48" (12.2mm) .85" (21.6mm)
LT494	SOJ-40		.45" (11.4mm) 1.05" (26.7mm)
LT1629 LT1824 LT2228	SOP-44 QFP-100		.63" (16.0mm) 1.14" (29.0mm) .70" (17.8mm) .94" (23.9mm) .85" (21.6mm) 1.1" (27.9mm)





CROWN_® Contact Dual Surface Mount Tips



Part No.	Package	Tip Image	Width A	Length B
CT12	SOT-23		.07" (1.8mm)	.10" (2.5mm)
CT21	805		.09" (2.3mm)	.06" (1.5mm)
CT25	SOT-89		.10" (2.5mm)	.21" (5.3mm)
CT31	1206, 1210		.14" (3.5mm)	.07" (1.8mm)
CT42	1808, 1812		.19" (4.8mm)	.09" (2.3mm)
CT52	N/A		.20" (5.1mm)	.10" (2.5mm)
CT53	N/A		.23" (5.8mm)	.14" (3.5mm)

CROWN_® Contact Tunnel SMD Tips



			Ē	
CT110	SOIC-18	_/\	.38" (9.5mm)	.40" (10.2mm)
CT113	SOIC-20		.38" (9.5mm)	.52" (13.2mm)
CT116	SOIC-24		.38" (9.5mm)	.62" (15.7mm)
CT118	SOIC-28		.38" (9.5mm)	.72" (18.2mm)
CT227	N/A		.45" (11.4mm)	1.08" (27.5mm)
CT504	SOIC-8		.20" (5.1mm)	.18" (4.5mm)
CT509	N/A		.20" (5.1mm)	.35" (8.9mm)
CT510	SOIC-14, 16		.20" (5.1mm)	.41" (10.4mm)
CT711	SOMC-16		.27" (6.9mm)	.45" (11.4mm)
CT919	SOJ-28		.34" (8.6mm)	.74" (18.9mm)
				_

CROWN® Contact Quad SMD Tips



CT0808	N/A	.31" (7.9mm)	.31" (7.9mm)
CT0814	PLCC-18	.34" (8.6mm)	.54" (13.6mm)
CT1010	PLCC-20	.40" (10.2mm)	.40" (10.2mm)
CT1313	PLCC-28	.50" (12.7mm)	.50" (12.7mm)
CT1315	PLCC-32	.50" (12.7mm)	.60" (15.2mm)
CT1515	TQFP-100	.60" (15.2mm)	.60" (15.2mm)
CT1616	44-QFP	.64" (16.3mm)	.64" (16.3mm)
CT1723	64/80-QFP	.68" (17.3mm)	.92" (23.2mm)
CT1818	PLCC-44	.70" (17.8mm)	.70" (17.8mm)
CT2020	PLCC-52	.81" (20.6mm)	.81" (20.6mm)
CT2626	PLCC-68	1.0" (25.4mm)	1.0" (25.4mm)
CT3131	PLCC-84	1.20" (30.5mm)	1.20" (30.5mm)
CT3434	N/A	 1.30" (33.5mm)	1.30" (33.5mm)

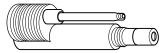




TSX70 SMT Reflow Vacuum Work Station Set Up

Part No. Description

TSX70 SMT Reflow Vacuum Workstation







TSX70 Hollow Heater

Reflow Vacuum Tip

RSX72 Retaining Sleeve

Reflow Vacuum Tips			A ← B →
Part No.	Tip Image	Hole Dia. A	Length B
TSX713		.05" (1.3mm)	.55" (14.0mm)
TSX713C		.05" (1.3mm)	.55" (14.0mm)
TSX715 *to be used with TSX716		.09" (2.3mm)	.43" (10.9mm)
TSX716		.03" (0.8mm)	.80" (20.3mm)
TSX717		.011" (.28mm)	.63" (16.1mm)
TSX718		.03" (0.8mm)	.80" (20.3mm)



FUME EXTRACTION



pgs 65 - 66

pgs 67 - 70



Edsyn values a safe working

environment for its customers and has provided a full range of fume extraction solutions called the FUMINATOR® line.

From smaller bench top units to heavier duty volume fume extraction systems, all of our solutions are manufactured to strict quality standards and are virtually maintenance free.

A variety of arms, hoods, nozzles and funnels are also provided that will accommodate almost any requirement and industry need. Installation kits are also available to make installing your own system fast and easy.



FXF11/FXF12



*Solder spool not included



Features

- Powerful bench top fume extraction system provides ultra-quiet and compact two stage filtration
- Proprietary FUMINATOR® rotating filter system draws fume away from operator and provides filtration 8 times better than a stationary filter
- Dual adjustment arm for more targeted fume removal
- Quick and easy filter replacement
- Internal safety grills
- ESD safe
- 90 day warranty (does not include filters)

FXF11 Contents

FXF10	FUMINATOR _® bench top fume extractor fan
SR538	115-120 VAC wall transformer
SR542	Stand with solder peg (solder spool not included)

FXF12 Contents

FXF10	FUMINATOR _® bench top fume extractor fan
SR538	115-120 VAC wall transformer
SR541	Stand with solder peg and SH232 sponge holder (solder spool not included)

Replaceme	Replacement Filters	
XF01	Filter set contains one each rotating front filter and charcoal impregnated stationary rear filter	
XF02	Primary rotating filter (set of 5)	
XF03	Charcoal impregnated stationary rear filter	

Madala & Charifications	FXF11	FXF11-230B	FXF11-230
Models & Specifications	FXF12	FXF12-230B	FXF12-230
Power Requirements	12VDC	12VDC	12VDC
Plug/Power Supply	USA Standard	British	European
		(E)	CE CE
Weight		models - 1.09 lbs (models - 1.28 lbs (0.
Dimensions		" "W x 12"H x 5.5" nm x 229mm x 102	_
Max Airflow		49 cfm	
Noise Level		53 db	

















FUMINATOR® Bench Top Fume Extraction

FXF14/FXF14W



FXF14



Features

- Powerful bench top fume extraction system provides ultra-quiet and compact two stage filtration
- Proprietary FUMINATOR® rotating filter system draws fume away from operator and provides filtration 8 times better than a stationary filter
- Single Adjustable arm to almost any working angle (up to 90°)
- Quick and easy filter replacement
- Internal safety grills
- ESD safe
- 90 day warranty (does not include filters)

FXF15 Contents

FXF14	Black FUMINATOR _® bench top fume
	extractor fan

115-120 VAC wall transformer SR538

FXF14W Contents

FXF14W	White FUMINATOR _® bench top fume	

extractor fan

SR538 115-120 VAC wall transformer

Replacement Filters

XF01 Filter set contains one each rotating

front filter and charcoal impregnated

stationary rear filter

XF02 Primary rotating filter (set of 5)

XF03 Charcoal impregnated stationary rear

filter (set of 5)

FXF14W

Models & Specifications	FXF14 FXF14W	FXF14-230B FXF14W-230B	FXF14-230 FXF14W-230
Power Requirements	12VDC	12VDC	12VDC
Plug/Power Supply	USA Standard	British	European
		CE CE	CE CE
Weight		1.09 lbs (.49 kg)	'
Dimensions	10	5.5"W x 12"H x 5.5"D 2mm x 229mm x 102r	
Max Airflow		49 cfm	
Noise Level		53 db	

www.edsyn.com

















FX225





Features

- Compact, economic and hassle free fume extraction for 2 operators includes powerful self-contained unit with two 50mm arms attached
- High efficiency HEPA filtration 99.997% effective to 0.3 microns
- Easy installation
- Optional gas filtration available
- Thermal trip circuit
- Quick and easy filter change
- 12 month warranty

Specifications for M	odel FX225
Power Requirements	110/115V 60HZ
Airflow	120 cfm (filters installed)
Motor	Maintenance-free brushless
Noise level	55 dba
Overall Dimension	10H"x10D"x17W" 480mm x 260mm x 280mm
Weight	22 lbs/10 kg
Duct size	50mm
Max number of attachments	2

Contents

FX225-1	FUMINATOR _® volume fume extraction unit	
FXS5015-L	Extra long 50mm arms with nozzles (includes 2)	
XF2501-1	Pre-filter (1 each)	
XF2502	Combined filter	
Ontions Available		

Options Available		
FX225-230	FUMINATOR _® volume fume extraction unit in 230 Volts	
XF2503	Gas filter	
FXS5016-L	Extra long 50mm arm with funnel attachment	
FXT100	50mm fume extraction table top attachment (13" x 11")	















FUMINATOR_® Volume Fume Extraction System

FX300





Features

- Entry level fume extraction system offers outstanding value for two operator applications
- Quiet operation, small footprint and portability
- Comes standard with a pre-filter and a pleated main filter providing 95% filtration of particulate down to 0.5 microns
- HEPA and gas filters sold separately
- Easy filter change
- Quick and easy set up
- High efficiency (HEPA) and gas filters available
- 12 month warranty

Specifications for Model FX300		
Power Requirements	115V 60Hz	
Air Flow	Free blowing 280 cfm (188 cfm with filters installed)	
Exhauster	Centrifugal fan with maintenance free brushless motor	
Noise Level	Below 58 db	
Overall Dimension	17"H x 13"W x 12"D 432mm x 330mm x 305m	
Weight	33 lbs (15 kg)	

Contents

FX300	FUMINATOR _® entry level volume fume extractor				
XF300	Filter pack includes pre-filter & foam filter				
Options Available					
FX300-230	FUMINATOR _® entry level volume fume extractor in 230 Volts				
XF2501	Pre-filter				

FXS7518 ESD safe arm with funnel attachment

Combined filter

Gas filter

www.edsyn.com













XF2502

XF2503



FUMINATOR® High Volume Fume Extraction



FX250





Features

- Quiet operation
- Small footprint
- Multi-user applications (up to 4 users)
- Powerful, self-contained vacuum
- Easy installation
- HEPA filtration 99.997% effective to 0.3 microns
- Filter change indicator gauge
- Thermal trip circuit
- Quick and easy filter change
- Economical
- 12 month warranty

Specifications for Model FX250					
Power Requirements	110/115V 60HZ				
Airflow	100 max cfm (filters installed)				
Noise level	Below 52 dba				
Overall Dimension	18½"H x 12"W x 12"D 470mm x 305mm x 305mm				
Weight	51 lbs (23.2 kg)				

Contents

FX250 FUMINATOR® high volume fume

extractor unit

XF2501-1 Pre-filter (set of 1)

Combined filter XF2502

Options Available

Gas filter XF2503





FUMINATOR_® High Volume Fume Extraction

FX600





Features

- Quiet operation
- Multi-user applications (up to 10 users)
- Portable
- Easy filter change
- Quick and easy set up
- Cost effective
- Outstanding value
- HEPA filtration 99.997% effective to 0.3 microns
- 12 month warranty

Specifications for Model FX600					
Power Requirements	110/115V 60HZ				
Air Flow	320 cfm (filters installed)				
Noise Level	Below 45db				
Overall Dimension	25"H x 16"W x 20"D				
	635mm x 406mm x 508mm				
Weight	98 lbs (45 kg)				

Contents

FX600	FUMINATOR® high volume fume extractor unit
XF600-PF	Filter pack includes pre-filter
XF600-CF	Combined filter

www.edsyn.com















FUMINATOR_® Installation Parts and Attachments



Part #	lmage	Description	FX225	FX250	FX300	FX600
FXC501	(Interval)	50mm Clear Cowl Accessory - includes 6 feet flex-hose and 2 clamps	x	х	х	X
FXC502		50mm Black ESD Safe Cowl Accessory - includes 6 feet flex-hose and 2 clamps	х	Х	Х	Х
FXC751		75mm Clear Cowl Accessory - includes 6 feet flex-hose and 2 clamps		х	х	X
FXC752		75mm Black ESD Safe Cowl Accessory - includes 6 feet flex-hose and 2 clamps		Х	Х	Х
FXI300-4X		 Installation Kit comes with: 1 pc. replacement lid with 8 pcs 50mm inlets 4 pcs. table bracket with flush seal system 4 pcs. balancing valve 10 meters of 50mm flex hose and 8 cinch clips) 			X	
FXI300-4N		Installation Kit comes with: 1 pc. replacement lid with 8 pcs. 50mm inlets 4 pcs. table bracket with flush seal system 4 pcs. balancing valve 10 meters of 50mm flex hose and 8 cinch clips 4 pcs. FXS5015 50mm arms with nozzle attachments			Х	
FXI300-4F		Installation Kit comes with: 1 pc. replacement lid with 8 pcs. 50mm inlets 4 pcs. table bracket with flush seal system 4 pcs. balancing valve 10 meters of 50mm flex hose and 8 cinch clips 4 pcs. FXS5016 50mm arms with funnel attachments			X	





FUMINATOR_® Installation Parts and Attachments

Part #	lmage	Description	FX225	FX250	FX300	FX600
FXM5002	0	50mm Flex Tubing		Х	Х	x
FXM7502	0	75mm Flex Tubing		Х	Х	X
FXM7513	\bigcirc	75mm Cinch Clips		Х	Х	Х
FXM5013	$\mathbb{Q}_{\mathbb{Q}}$	50mm Cinch Clips		Х	Х	Х
FXM7503		75mm T Fitting		Х	Х	X
FXM7511		75/50mm Reducer		Х	Х	x
FXM7516	4	75mm Y Fitting		Х	Х	Х
FXM7517	1	75/50mm Reducer with Balancing Valve		Х	Х	Х
FXS5008		Flush Seal System	Х	Х	Х	Х
FXS5015		50mm Arm with Nozzle Length: 34 inches (.86 meters)	х	х	Х	X
FXS5016		50mm Arm with Funnel Length: 34 inches (.86 meters)	X	Х	Х	Х



FUMINATOR_® Installation Parts and Attachments



Part #	lmage	Description	FX225	FX250	FX300	FX600
FXS5017	1	50mm Arm with Fan Nozzle Length: 34 inches (.86 meters)	X	Х	Х	X
FXS7510	•	75mm Table Bracket		Х	Х	Х
FXS7516		75mm Arm with Table Bracket Length: 32 inches (.81 meters)		Х	Х	x
FXS7518		75mm Arm with Funnel Length: 42 inches (1.07 meters)		Х	Х	X
FXS5015-L		Extra long 50mm arm with Nozzle Length: 46 inches (1.17 meters)	X			
FXS5016-L	1	Extra long 50mm arm with Funnel Length: 46 inches (1.17 meters)	х			
FXT100		Downdraft Table	X	Х	Х	X
FXT200		Downdraft Table		X	Х	X
FXT300		Downdraft Table		X	X	X






Easy Probe Tweezers




EZP01 New Technology





In & Out of Circuit Readings

There may be a need to measure a drop across the component and check the value outside the circuit. You can do this without letting go and using hot air.



Scissor Configuration

Putting the red blade on top of the black blade and securing it with the spacing adjuster you have a scissor action. This is perfect when you have a greater span to measure


Features

- All-in-one test probe and tweezer solution
- 301 stainless steel construction
- Side stacking banana jacks
- Flexible boot to reduce wire strand fatigue
- Lightweight 24 gauge stranded wire
- Configurable spacing adjuster to 5/8"
- Surface ground dual pickup points
- Separates and can be used as regular probes
- Grabs small components or larger items with complete stability
- Ability to hold parts from the inside or outside
- Adjustable scissor configuration allows user to probe with scissor motion for large spans

Contents

EZP01

Easy probe tweezers (does not come with multi-meter)



Part Inspection Inside Packaging

To verify the values of components you can pierce through the packaging to get a reading without having to break open the packaging. Some metal film resistor body color changes the band color.

Note: This section is limited. For a complete list ask for Edsyn's Hand Tools Catalog solely dedicated to production aids and accessories.

















Accessories & Production Aids



CT-1

 CROWN_® lead-free tip tinner and cleaner to maintain your Edsyn CROWN_® tips or any heavy duty tips (1.5 oz. or 42.5q)



WP286

- WIGAPRY® desoldering aid
- Use to straighten pins or leads and remove circuit devices



WP556

• WIGAPRY® mini screwdriver and calibration aid tool



ST800

 SMD helper helps remove surface mount devices while using soldering or hot air tools



ST706

 SMD helper helps lift and remove surface mount devices while using hot air tools (.002 shim, .238 width)



LT-1

 LONER® lead -free tip tinner and cleaner to maintain your Edsyn LONER® soldering tips (.5 oz or 14.2g)



RB641

 SMD shim blade replacement with staticsafe spool holder to be used with ST706 or ST800 SMD helpers



WS630

 SMD pull wire replacement and static-safe spool holder to be used with ST706 or ST800 SMD helpers [Dia: .01 in. (.25 mm) L: 10 ft (3.05 m)]



TC383

 K-Type thermocouple and subminiature connector assembly with ZD13 desoldering tip and RS383 retaining sleeve attached (use as a calibration aid with MS412 temperature measuring system)



WT618

• Dual ended wrench for removing hot air tips (set of 2)



WT619

 Tip wrench for removing desoldering tips using RS383 retaining sleeve (comes with UC274 clamp for attaching to station for easy access)



WT620

 Socket wrench for removing smaller hot air tips that use RN432 and RN433 retaining nuts



OL111

 O-Ring lube for lubrication and longer tool life



MS412

 Compact digital meter system suitable for measuring and calibrating soldering or desoldering tip temperatures. Displays in C° and F°.

Note: This section is limited. For a complete list ask for Edsyn's Hand Tools Catalog solely dedicated to production aids and accessories.















Accessories & Production Aids





KLATCH_® dip squeezers for grabbing or removing circuit devices comes with RS190 sponge and AF039 foam for cleaning and scrubbing



EA439-C

Dry soldering tip cleaner and stand comes with EA439-1 replacement metallic tip cleaning element



Soldering tool maintenance and cleaning brush



ST707-1

Replacement stainless steel brush for ST707



TH101

• Tip organizer and holder with dovetail slide mount for easy attachment to your station comes with TH100 tip organizer (holds 3 heavy duty tips and 4 standard tips)



SD300

Solder spool holder with dovetail slide mount for easy attachment to your station (solder not included)



SD302

Solder spool holder and tip organizer comes with TH100 tip organizer and dovetail slide mount for easy attachment to your station (solder & tips not included)



SL287LF

Static-Safe solder spool holder with selfadhesive bottom for lead-free solder (solder not included)



SL287LS

Static-Safe solder spool holder with selfadhesive bottom (solder not included)



• High heat anti-seize syringe dispenser (2.5 cc/2.4 ml/2.7 g)



AN112

Anti-Seize compound prevents seizure from 65°F up to 2000°F (2cc)



CS468

Tip cleaning shaft for hot tip desoldering tips [Shaft Dia: .05 in. (1.27 mm) L: 1.73 in. (43.4 mm)]



CS468-1

Tip cleaning shaft for hot tip desoldering tips [Shaft Dia: .025 in. (.635 mm) L: 1.73 in. (43.9 mm)]



CS468-2

 Tip cleaning shaft for hot tip desoldering tips [Shaft Dia: .01 in. (.25 mm) L: 1.73 in. (43.9 mm)]



Maintenance tool with cleaning shaft for all versions of model TSX70 [Shaft Dia: .22 in. (5.6 mm) L: 3.38 in. (85.9 mm)]

Note: This section is limited. For a complete list ask for Edsyn's Hand Tools Catalog solely dedicated to production aids and accessories.















SOLDASIP_® Desoldering Braids



Part #	Description
No Clean S	OLDASIP _® Desoldering Braids
SW081	Size #1 - White desolder braid .035 in. \times 5 ft. (.9mm \times 1.5mm) comes with static-safe bobbin
SW081-10	Size #1 - White desolder braid .035 in. \times 10 ft. (.9mm \times 3mm) comes with static-safe bobbin
SW082	Size #2 - Yellow desolder braid .055 in. x 5 ft. (1.4mm x 1.5mm) comes with static-safe bobbin
SW082-10	Size #2 - Yellow desolder braid .035 in. \times 10 ft. (1.4mm \times 3mm) comes with static-safe bobbin
SW083	Size #3 - Green desolder braid .075 in. x 5 ft. (1.9mm x 1.5mm) comes with static-safe bobbin
SW083-10	Size #3 - Green desolder braid .075 in. x 10 ft. (1.9mm x 3mm) comes with static-safe bobbin
SW084	Size #4 - Blue desolder braid .098 in. x 5 ft. (2.5mm x 1.5mm) comes with static-safe bobbin
SW084-10	Size #4 - Blue desolder braid .098 in. x 10 ft. (2.5mm x 3mm) comes with static-safe bobbin
SW085	Size #5 - Brown desolder braid .13 in. x 5 ft. (3.3mm x 1.5mm) comes with static-safe bobbin
SW085-10	Size #5 - Brown desolder braid .13 in. x 10 ft. (3.3mm x 3mm) comes with static-safe bobbin
SW086	Size #6 - Red desolder braid .19 in. x 5 ft. (4.9mm x 1.5mm) comes with static-safe bobbin
Rosin SOLD	DASIP _® Desoldering Braids
SW091	Size #1 - White desolder braid .035 in. \times 5 ft. (.9mm \times 1.5mm) comes with static-safe bobbin
SW091-10	Size #1 - White desolder braid .035 in. \times 10 ft. (.9mm \times 3mm) comes with static-safe bobbin
SW092	Size #2 - Yellow desolder braid .055 in. \times 5 ft. (1.4mm \times 1.5mm) comes with static-safe bobbin
SW092-10	Size #2 - Yellow desolder braid .035 in. x 10 ft. (1.4mm x 3mm) comes with static-safe bobbin
SW093	Size #3 - Green desolder braid .075 in. x 5 ft. (1.9mm x 1.5mm) comes with static-safe bobbin
SW093-10	Size #3 - Green desolder braid .075 in. x 10 ft. (1.9mm x 3mm) comes with static-safe bobbin
SW094	Size #4 - Blue desolder braid .098 in. x 5 ft. (2.5mm x 1.5mm) comes with static-safe bobbin
SW094-10	Size #4 - Blue desolder braid .098 in. x 10 ft. (2.5mm x 3mm) comes with static-safe bobbin
SW095	Size #5 - Brown desolder braid .13 in. x 5 ft. (3.3mm x 1.5mm) comes with static-safe bobbin
SW095-10	Size #5 - Brown desolder braid .13 in. x 10 ft. (3.3mm x 3mm) comes with static-safe bobbin
SW096	Size #6 - Red desolder braid .19 in. x 5 ft. (4.9mm x 1.5mm) comes with static-safe bobbin

Note: This section is limited. For a complete list ask for Edsyn's Hand Tools Catalog solely dedicated to production aids and accessories.














Pick Up Tools





- Dual ended portable vacuum lifter & retractable tweezer port (includes tweezers)
- Lifts devices using vacuum or tweezers
- Wet/dry syringe capabilities for vacuum pickup and blowing or for injecting, spraying, or extracting liquids





LP21 picks up components using retractable tweezers or vacuum to lift more sensitive devices



VA175 New Technology

Air & Vacuum Pick Up System requires 60-90 psi. Uses vacuum or positive air pressure to create a lifting action for sensitive parts handling and cooling at the same time. Accepts a wide variety of suction cups and needle sizes (includes LP252 handpiece).



VA251

Vacuum Pick Up System allows users to achieve maximum performance in a self-contained unit . Ultra light weight hand piece accepts a wide variety of suction cups and needle sizes (includes LP265 handpiece).



• This is the smallest addition to our line of portable lifting tools. Features a small yet powerful vacuum pick up system with tweezer like handling for compact areas. Also ESD safe.



LP200

• Our most popular portable lifting kit. Comes standard with 3 different needles. A small and lightweight tool with single sided vacuum bar and pocket clip for portability. Also ESD safe.

Note: This section is limited. For a complete list ask for Edsyn's Hand Tools Catalog solely dedicated to production aids and accessories.

















Pick Up Tool Needles and Suction Cups

Part #	lmage	Description	LP20	LP200	VA175	VA251
Standard	d Purpose	e Needles				
LN250		Small Angled Lifting Needle with SP125 1/8" Suction Cup	Х	Х	Χ	Х
LN251		Small Straight Lifting Needle with SP125 1/8" Suction Cup	Χ	Х	Χ	Х
LN260	-	Med. Angled Lifting Needle with SP250 1/4" Suction Cup	Χ	Х	X	Χ
LN261	-	Med. Straight Lifting Needle with SP250 1/4" Suction Cup	Χ	Х	Х	Х
LN270	V	Large Angled Lifting Needle with SP375 3/8" Suction Cup	Χ	Х	X	Х
LN271	-	Large Straight Lifting Needle with SP375 3/8" Suction Cup	Χ	Х	X	Х
Non-Ref	lective N	eedles				
LN250S		Small Angled Lifting Needle with SP125 1/8" Suction Cup	Х	Х	Х	Х
LN251S		Small Straight Lifting Needle with SP125 1/8" Suction Cup	Χ	Х	X	Х
LN260S		Med. Angled Lifting Needle with SP250 1/4" Suction Cup	Х	Х	Χ	Х
LN261S	-	Med. Straight Lifting Needle with SP250 1/4" Suction Cup	Χ	Х	Х	Χ
LN270S	_	Large Angled Lifting Needle with SP375 3/8" Suction Cup	Χ	Х	Х	Х
LN271S	-	Large Straight Lifting Needle with SP375 3/8" Suction Cup	Χ	Χ	X	Х
Part #	lmage	Description	LP20	LP200	VA175	VA251
Precision	n Stainles	s Steel Needles - use with LNA27 & RCA27				
LN275	1400	Angled Lifting Needle OD: .03" (.76mm)			Х	Х
LN275-1	-	Angled Lifting Needle OD: .02" (.5mm)			X	Х
LN275-2	-	Angled Lifting Needle OD: .01" (.2mm)			X	Х
LN276		Angled Lifting Needle OD: .07" (1.8mm)			Х	Х
LN277		Angled Lifting Needle OD: .05" (1.3mm)			Х	Х
LN278		Angled Lifting Needle OD: .05" (1.3mm)			Χ	Х
LN279		Angled Lifting Needle OD: .03" (.76mm)			Х	Х
LN282		Angled Lifting Needle OD: .07" (1.8mm)			Х	Х
Suction	Cups - Us	e with Standard Purpose and Non-Reflective Needle	es Only			
Juction .	•	3/8" Static-Safe Silicone Suction Cup	Χ	Χ	Χ	Χ
SP375	•					
SP375 SP250	•	1/4" Static-Safe Silicone Suction Cup	Χ	X	Χ	Х
SP375 SP250 SP125	•	1/8" Static-Safe Silicone Suction Cup	Χ	Χ	Χ	Χ
	:	·				
SP375 SP250 SP125	•	1/8" Static-Safe Silicone Suction Cup	Χ	Χ	Χ	Χ
SP375 SP250 SP125 SP093		1/8" Static-Safe Silicone Suction Cup 3/32" Static-Safe Silicone Suction Cup	X X	X X	X X	X X

Note: This section is limited. For a complete list ask for Edsyn's Hand Tools Catalog solely dedicated to production aids and accessories.



Pick Up Tool Needles and Suction Cups



Part #	Image	Description	LP20	LP200	VA175	VA251
Suction (Cups - Us	e with Standard Purpose and Non-Reflective Needle	es Only			
SP750R	4	3/4" Static-Safe Silicone Suction Cup with Stabilizing Insert			Х	Х
SP500R	4	1/2" Static-Safe Silicone Suction Cup with Stabilizing Insert			X	X
SP375R	4	3/8" Static-Safe Silicone Suction Cup with Stabilizing Insert			X	X
SP750W		3/4" Clear Silicone Suction Cup with PTFE Stabilizing Insert			X	X
SP500W	&	1/2" Clear Silicone Suction Cup with PTFE Stabilizing Insert			Х	X
SP375W	4	3/8" Clear Silicone Suction Cup with PTFE Stabilizing Insert			X	X
SPA25		3/8" Minimal Touch Air & Pick Up Lifter with Suction Cup - Use with LN276 Precision Stainless Steel Needle only (pictured with SPJ19 sold separately)			Х	Х
DELRIN I	High-Tecl	n Lifting Needles - use with RCA27				
LN400		Straight Lifting Needle OD: .02" (.5mm) ID: .005" (.12mm)			X	X
LN401		Straight Lifting Needle OD: .02" (.5mm) ID: .01" (.25mm)			X	X
LN402		Straight Lifting Needle OD: .03" (.76mm) ID: .02" (.5mm)			Х	X
LN403		Straight Lifting Needle OD: .04" (1.0mm) ID: .03" (.76mm)			Х	Х
LN404		Straight Lifting Needle OD: .06" (1.5mm) ID: .04" (1.0mm)			Х	Х
LN405		Straight Lifting Needle OD: .08" (2.0mm) ID: .06" (1.5mm)			X	Х
LN400-1		Angled Lifting Needle OD: .02" (.5mm) ID: .005 (.12mm)			Х	X
LN401-1		Angled Lifting Needle OD: .02" (.5mm) ID: .01" (.25mm)			X	X
LN402-1		Angled Lifting Needle OD: .03" (.76mm) ID: .02" (.5mm)			X	X
LN403-1		Angled Lifting Needle OD: .04" (1.0mm) ID: .03" (.76mm)			Χ	X
LN404-1		Angled Lifting Needle OD: .06" (1.5mm) ID: .04" (1.0mm)			Χ	X
LN405-1		Angled Lifting Needle OD: .08" (2.0mm) ID: .06" (1.5mm)			Х	X
TORLON	l High-Te	mperature Lifting Needles - use with RCA27				
LN401T		Straight Lifting Needle OD: .02" (.5mm) ID: .005" (.12mm)			Χ	Χ
LN402T		Straight Lifting Needle OD: .03" (.76mm) ID: .02" (.5mm)			X	X
LN403T		Straight Lifting Needle OD: .04" (1.0mm) ID: .03" (.76mm)			Χ	Χ
LN404T		Straight Lifting Needle OD: .06" (1.5mm) ID: .04" (1.0mm)			Χ	Х
LN405T		Straight Lifting Needle OD: .08" (2.0mm) ID: .06" (1.5mm)			Χ	X
LN401T-1		Angled Lifting Needle OD: .02" (.5mm) ID: .01" (.25mm)			Х	Х
LN402T-1		Angled Lifting Needle OD: .03" (.76mm) ID: .02" (.5mm)			X	Χ
LN403T-1		Angled Lifting Needle OD: .04" (1.0mm) ID: .03" (.76mm)			X	Х
LN404T-1		Angled Lifting Needle OD: .06" (1.5mm) ID: .04" (1.0mm)			X	Χ
LN405T-1		Angled Lifting Needle OD: .08" (2.0mm) ID: .06" (1.5mm)			Х	Х

Note: This section is limited. For a complete list ask for Edsyn's Hand Tools Catalog solely dedicated to production aids and accessories.



Index	В	D
Macx	Bench Top Fume Extraction 65, 66	Desoldering Section 30-37
	С	Desoldering Braids 78 Desoldering Hot Tips 36 58 59
930 14 935 15 951SX 16 951DX-230 16 951DX-230B 16 951SX-230 16 951SX-230 16 951SX-230I 16 952SX 17 952DX-230B 17 971 18 971-230B 18 971-230I 18 971DH-230B 39 971DH-230B 39 971DX-230I 18 971DX-230I 18 971DX-230I 18 971DX-230I 39 1036-230B 40 1036-230B 40 1036-230B 40 1036DX 41, 42 1036DX-230B 40 1036DX-230B 40 1072 50 1072DX-230 50 1072DX-230 50 2020 13 2020-230 13 2020-230B 13	C CL1080 20 CL1080-K 21 CL1180 20 CL1280 20 CL1280I 20 CL1481-K 21 CL1580I 20 CROWN® Quad SMD Tips 29 CROWN® Series Contact Surface Mount Tips 29 CROWN® Tunnel SMD Tips 29 CS468-77 CS468-1 77 CS468-2 77 CS468-2 77 CS70 49, 77 CT-1 76 CT12 29, 46, 62 CT21 29, 46, 62 CT21 29, 46, 62 CT31 29, 46, 62 CT31 29, 46, 62 CT31 29, 46, 62 CT52 29, 46, 62 CT110 29, 46, 62 CT110 29, 46, 62 CT111 29, 46, 62 CT504 29, 46, 62 CT509 29, 47, 62 CT510 29, 47, 62 CT510 29, 47, 62 CT510 29, 47, 62 CT711 29, 47, 62	Desoldering Hot Tips 36, 58, 59 Iron-Plated General Purpose Tips 36, 58 Iron-Plated Funnel Tips 36, 59 Desoldering Tips & O-Rings 37 Portable Replacement Tips and O-Rings 37 DS017 33 DS017LS 33 DS017LS 33 DS117 34 DS299 77 DS317 34 DS517 34 E EA439-C 77 EA73-105 21 EA73-110 21 Easy Probe Tweezers 75 Extra Performance Soldering Tips 27, 58 EZP01 75 F FA069 40, 52 Fume Extraction Section 64-73 Fuminator® Installation Parts & Accessories 71-73 FX225-1 67 FX225-230 67 FX250 69 FX300 68
	CT0808 29, 47, 62	FX300-230 FX600 70
•	CT0814 29, 47, 62 CT919 29, 47, 62	FXC501 71 FXC502 71
A	CT1010 29, 47, 62	FXC751 71
AC157 26, 27 AC157-1 26, 27 AC735 26, 28, 42, 53, 54 Accessories Section 74-81 AF040 31, 32, 51, 52 AF110 31, 32, 49, 51, 52 AF624 49 AF625 31, 32, 49, 51, 52 AF629 31, 32, 49, 51, 52 AN112 77 AN122 77 AS196 33	CT1313 29, 47, 62 CT1315 29, 47, 62 CT1515 29, 47, 62 CT1616 29, 47, 62 CT1723 29, 47, 62 CT1818 29, 47, 62 CT2020 29, 47, 62 CT2626 29, 47, 62 CT3131 29, 47, 62 CT3434 29, 47, 62 CTA02 28, 53, 54 CTA03 28, 54 CTS71 28, 53, 54	FXC752 71 FXF10 65 FXF11 65 FXF11-230 65 FXF11-230B 65 FXF12-65 FXF12-230B 65 FXF12-230B 65 FXF14-230 66 FXF14-230 66 FXF14W 66 FXF14W-230 66 FXF14W-230 66 FXF14W-230B 66

FXI300-4F 71	LN251S 80	LT336BC 26, 57
	LN260 80	LT337BC 26, 57
FXI300-4N 71	LN260S 80	LT338BC 26, 57
FXI300-4X 71	LN261 80	LT339BC 26, 57
FXM5002 72	LN261S 80	LT340BC 26, 57
FXM5013 72		LT341BC 26, 57
FXM7502 72	LN270 80	
FXM7503 72	LN270S 80	LT371LF 24, 55
FXM7511 72	LN271 80	LT373LF 25, 56
FXM7513 72	LN271S 80	LT374 23, 55
FXM7516 72	LN275 80	LT374LF 24, 56
FXM7517 72	LN275-1 80	LT375 23, 55
	LN275-2 80	LT375LF 24, 55
FXS5008 72	LN276 80, 81	LT376 23, 55
FXS5015 72	LN277 80	LT376LF 24, 55
FXS5015-L 67, 73	LN277 80	LT380LF 24, 56
FXS5016 72		LT382 23, 55
FXS5016-L 67, 73	LN279 80	LT382LF 24, 56
FXS5017 73	LN282 80	-
FXS7510 73	LN400 81	LT383LF 24, 56
FXS7516 73	LN400-1 81	LT387LF 25, 56
FXS7518 73	LN401 81	LT392-1LF 25, 57
FXT100 73	LN401-1 81	LT392LF 24, 56
FXT200 73	LN401T 81	LT393LF 25, 56
	LN401T-1 81	LT394 23, 55
FXT300 73	LN402 81	LT394LF 24, 55
G	LN402-1 81	LT395 23, 55
•	LN402T 81	LT395LF 24, 55
General Purpose		LT396LF 25, 57
Soldering Tips 23, 55	LN402T-1 81	LT398LF 25, 56
	LN403 81	
Н	LN403-1 81	LT399LF 25, 56
UC272 22 42	LN403T 81	LT424LF 24, 55
HC273 22, 42	LN403T-1 81	LT425LF 24, 55
Heavy Duty Soldering Tips 26, 57	LN404 81	LT426 43, 59
High Temperature Rated	LN404-1 81	LT427 43, 59
Soldering Tips 24-25, 55-57	LN404T 81	LT428 43, 59
High Volume Fume Extraction	LN404T-1 81	LT429 23, 55
Systems 67–70	LN405 81	LT429-1 23, 55
Hot Air Stations 39–41	LN405-1 81	LT429LF 24, 56
Hot Air Tips 43-45, 59-61	LN405T 81	LT430LF 25, 56
HS106BC 26, 57	LN405T-01 LN405T-1 81	LT431 23, 55
HS106BC-5 57		LT431LF 24, 56
HT500 32, 51, 52	LP20 79	
HT500-2 31	LP21 79	LT432 43, 59
111300-2 31	LP200 79	LT433LF 25, 56
1	LP250 41	LT434 43, 59
	LS197 37	LT435 43, 59
Installation Parts &	LS363 37	LT436 43, 59
Accessories 71-73	LS363A 37	LT439-1LF 25, 57
IP329 14, 20	LS364A 37	LT439LF 24, 56
IP481 20	LS561 37	LT441BC 26, 57
IP489 20	LS751 37	LT443LF 25, 56
IR089 20	LS915 37	LT444 23, 55
Irons 20, 21		LT444-1LF 25, 57
110113 20, 21	LST11 51, 52	LT444LF 24, 56
L	LT-1 77	-
	LT20A 26, 27	LT446LF 24, 56
LN230 14-18, 39-41, 50	LT151B 26, 57	LT447 44, 60
LN250 80	LT152B 26, 57	LT448 44, 60
LN250S 80	LT155B 26, 57	LT449 44, 60
LN251 80	LT298LF 25, 56	LT450 44, 60
	LT299LF 25, 56	LT451 44, 60
	·	

LT452 44, 60	0	SMT Reflow Vacuum
LT454 44, 60		Work Station 49
LT455 44, 60	OA193 34, 37	SMT Section 39-47
LT456 44, 60	OA195 34, 37	Soldering Irons & Kits 20-21
LT458 44, 60	OA197 34, 37	Soldering Section 12-29
LT459 45, 60	ODS31 37	Soldering Stations 12-19
LT459-1 61	OL111 76	Soldering Tips 22-29, 55-58
LT460 45, 61	OS130 37	CROWN _® SMT Tips 29, 46, 47, 62
LT462 45, 61	OSB32 37	Extra Performance
LT463 45, 61	P	Soldering Tips 27, 58
LT468 45, 61	•	General Purpose
LT477 45, 61	PD525 40	Soldering Tips 23, 55
LT478 45, 61	PD528 13, 14, 15, 16, 17, 18, 19, 50	Heavy Duty Soldering Tips 26, 57
LT482 45, 61	PD532 41	High Temperature Rated Soldering
LT484 45, 61	PD533 39, 41, 50	Tips 24-25, 55-57
LT485 45, 61	PH177 34	SP093 80
LT486 45, 61	PH178 34	SP125 80
LT488 45, 61	PH184 34	SP250 80
LT493 45, 61	PH246 34	SP375 80
LT494 45, 61	PH247 34	SP375R 81
LT510 43, 60	PH358 34	SP375W 81
LT511 43, 60	Pick Up Tools 79	SP500 80
LT512 43, 60	Pick Up Tool Needles &	SP500R 81
LT513 43, 60	Suction Cups 80, 81	SP500W 81
LT514 43, 59	PR570_39, 50	SP625 80
LT526 43, 59	Probe Tweezers 75	SP750 80
LT534 43, 59	PS536 15	SP750R 81
LT535 43, 59	PSS2000 19	SP750W 81
LT536 43, 59	PT109 33	SPA25 81
LT537 43, 59	PT209 33 PT409 33	SR538 65, 66
LT570BC 26, 57	F1409 33	SR541 65
LT571 43, 60	R	SR542 65
LT572 43, 60	DD/44 20 40 50 7/	SRT12 37
LT602-1LF 25, 57	RB641 39, 40, 50, 76	SS011 33
LT603LF 24, 56	RC306 26	SS102 33
LT1629 45, 61	RCS7 22	SS343 33
LT1824 45, 61 LT2228 45, 61	RCS71 22, 27, 28, 54 Reflow Vacuum Tips 63	SS350 33 SS750LS 33
LTA02 42, 53, 54	RS199 14-19, 31-32, 39-41, 49-50	ST706 76
LTC7 22	RS243 14-19, 39-41, 50	ST700 70 ST707 77
LTC71 22, 27, 28, 54	RS271 26, 53, 54	ST707-1 77
LU25 44	RS321 42, 53, 54	ST800 76
LU26 44	RS372 22, 26, 53, 54	Suction Cups 80, 81
LU27 44	RS383 36, 53, 54	SW081 78
LU28 44	RSX72 63	SW081-10 78
LU29 44		SW082 78
LU30 44	S	SW082-10 78
LU571 44	SD300 77	SW083 78
LU572 44	SD302 77	SW083-10 78
LUA21 42	SH230 14-18, 32, 39-41, 50	SW084 78
	SH232 31, 49, 65	SW084-10 78
М	SH235 13, 19	SW085 78
MCA01 19	SL287LF 77	SW085-10 78
MCA02 19	SL287LS 77	SW086 78
MRT16 37	SMT CROWN _® Tips 29, 46, 47, 62	SW091 78
MS229 31, 32, 49, 51, 52	SMT Hot Air Tips 43-45, 59-61	SW091-10 78
MS412 76	SMT Reflow Vacuum Tips 63	SW092 78
Multi-Tasking Section 48-63	•	SW092-10 78
-		

SW093 78 XP371 27, 58 SW093-10 78 XP374 27, 58 SW094 78 XP375 27, 58 SW094-10 78 XP376 27, 58 SW095 78 XP395 27, 58 SW095-10 78 XP399 27, 58 SW096 78 XP429 27, 58 XP441 27, 58 Т XP444 27, 58 TA350 26 Z TC383 76 ZD12 36, 58 Test Probe Tweezers 75 TH101 77 ZD13 36, 58 TSX70 49 ZD14 36, 58 ZD18 36, 58 TSX70-230B 49 TSX70-230I 49 ZD19 36, 58 TSX713 63 ZD107 36, 59 TSX713C 63 ZD111 36, 59 ZD112 36, 59 TSX715 63 ZD113 36, 59 TSX716 63 TSX717 63 ZD115 36, 59 TSX718 63 ZD118 36, 59 ZD500DX 31 U ZD500DX-230 31 ZD500DX-230B 31 US140 33 ZD500DX-230I 31 US340 33 ZD505V 32 ZD505V-230 32 ZD505V-230B 32 VA175 79 ZD505V-H9-230B 32 VA251 79 ZD905V 51 Vacuum Generators 35 ZD905V-230 51 Volume Fume Extraction ZD905V-230B 51 Systems 67-70 ZD906 52 VP171 35 ZD906-230 52 VS171A 35 ZD906-230B 52 W ZD906-230I 52 WP286 76 WP556 76 WS630 76 WT618 76 WT619 76 WT620 76 WT623 31, 32, 41, 49, 51, 52 WT624 39, 40, 41, 49, 50 Χ XF01 65, 66 XF02 65, 66 XF03 65, 66 XF300 68 XF600-CF 70 XF600-PF 70 XF2501 68 XF2501-1 67, 69 XF2502 67, 68, 69 XF2503 67, 68, 69

